OCTOBER 31, 1960 ISSIES AND TOC

hunching of Army's Courier 1B

INSWER TO M/R OPEN LETTER

ixon Takes Defense/Space Stand ... 10 AN AMERICAN AVIATION PUBLICATION

Shown below is a composite view of Librascope's facilities when LIBRASCOPE a variety of computer systems are currently in different stage of design and production. Some are strategically involved with national defense...others deal with business and industrial proces control. Each is uniquely designed to answer a particular need. The success of these systems illustrates the value of Librascope' engineering philosophy: A decentralized organization of spe cialized project teams responsible for assignments from concept to

delivery... and backed up by excellent research, service, and ities. For your computer requirements, call on the company of diversification in computer technology is unsurpassed. Division, General Precision, Inc., 808 Western Avenue, For career opportunities write to John Schmidt, Engineering

COMP

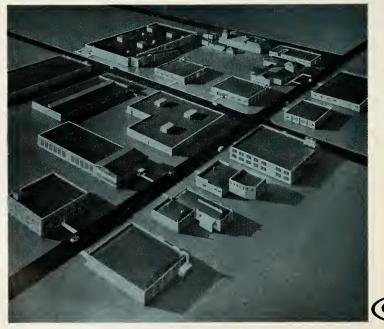
FACILI



production facil whose breadtl Librascope Glendale, Calif Employment.



computers that pace man's expanding mind



Circle No. 1 on Subscriber Service Card

The optically precise calibration of nozzle alignment on a Mercury "Manin-Space" Rocket Motor is typical of the personal approach applied to a customer's requirements which goes "beyond the specifications," Mercury Motors as developed by GCR achieve a reliability of 99.9%.

rand Central Rocket:

It is a firm policy at Grand Central Rocket to have our topranking solid propellant scientists deal directly with our customers. The result is a personal approach to handling the intimate details of each client's problem—an approach that goes "beyond the specifications."


The Personal Approach That Saves Project Time

This personal approach is backed by Grand Central Rocket's growing technical resources; today hundreds of scientists, engineers, and technicians work on a large number of research and production problems in an excellent and growing solid propellant plant.

Bevelopers of solid propellant motors for Mercury "Man-in-Space," Mauler, Nike Zeus, NASA Space Booster, lunar landing and space probes as well as the Wolf motor, M-motor and hybrid motors. Producers, with "on the shelf" availability, of Javelin, Lance, Viper, Meteor, Jato, Fang, Sword and Saber motors. Positions open for chemists, engineers and solid rocket production specialists.



AN INDEPENDENT AFFILIATE OF LOCKHEED AIRCRAFT CORPORATION and PETRO-TEX CHEMICAL CORPORATION-P.O. BOX III-REDLANDS. CALIFORNIA-TELEPHONE PYramid 3-2211.



HOW SAC'S HOUND DOG CONFUSES ITS QUARRY

When the GAM-77 HOUND DOG strategic missile leaps into action from a B-52G intercontinental bomber, its pre-set controls can veer it off in a direction *away* from the target. It can change course and altitude. Then, with enemy defenses confused, it can turn suddenly and bear down on the target at supersonic speeds. Its guidance system can't be jammed...can't be decoyed. It can reach out hundreds of miles to destroy its quarry.

Outstanding capabilities such as this make the GAM-77 HOUND DOG missile an extremely valuable weapon for SAC. The HOUND DOG has already been tested and proved in flight conditions. It is operational hardware *in being*. And in addition, it has growth potential in range, speed, and payload stretching through many years to come.

THE MISSILE DIVISION OF NORTH AMERICAN AVIATION, INC.

HE MISSILE SPACE WEEKLY and rockets

October 31, 1960

Volume 7, No. 18

CLARKE NEWLON **Executive** Editor

WILLIAM E. HOWARD Managing Editor

ames BaarDefense & Legislative
William Reller
Hal Gettings
Charles D. LaFond Electronics
HolmesNA5A
John F. Judge
Reed BundyNews Editor
David Newman
Ismer I Haggerty Contributor, Industry Attairs
he I M Levitt
dichael Lorenzo
br. Albert ParryContributor, Soviet Attairs
Dr. Hubertus Strughold Contributor, Space Medicine
V E Thompson Michael Donne
Contributors, British Astronautics
Gwen Cammack, Heather David Editorial Assistants
William MartinArt Director
Bacil GuileyAssistant Art Director
BUREAUS
OS ANGELES
Frank G. McGuire Propulsion
Richard van Osten 20 East 46th Street
NEW YORK
ARISII Rue Condorcet
BENEVA
Anthony Vandyk
THERE ADVISORY BOARD

TORIAL ADVISORY BOARD

Dr. Peter Castruccio	Dr. Arthur Kantrowitz
Conrad H. Hoeppner	Dr. Eugen Saenger
Richard F. Gompertz	Robert P. Haviland
Alexander Satin Vice /	Adm. Harry Sanders (ret.)

.

Edward D. Mu Publisher Muhlfeld

Walton	E. Brown	Adver	tising S	Sales	Manager
Paul B.	Kinney .	Eastern	Advert	ising	Manager
		Western			
Richard	Gibson		irector	of N	Aarketing
atricia	Behling		Prom	otion	Assistant
ugene	White .		.Circula	ation	Manager
ohn F.	Walen		Produ	ction	Manager
Elsie G	ray	Advertis	ing Se	rvice	Manager
arbara	Barnett		Produ	ction	Assistant

ublished each Monday with the exception of the ast Monday in December by American Aviation 'ublications, Inc., 1001 Vermont Ave., N.W., Wash-ngton 5, D.C. Cable Address: AMERAV.

Wayne W. Parrish President

Leonard A. Eiserer Exec. Vice President and General Manager

Fred S. Hunter Vice Pres. and Editorial Director

rinted at the Telegraph Press, Harrisburg, Pa. econd Class postage paid at Washington, D.C., nd at additional mailing offices. Copyright 1960, Nmerican Aviation Publications, Inc.

ubscription rates: U.S., Canada and Postal Union Jations-I year, \$5.00; 2 years, \$8.00; 3 years, 10.00. Foreign-I year, \$10.00; 2 years, \$18.00; 3 ears, \$24.00. Single Copy rate-\$5.0. Subscriptions re solicited only from persons with identifiable pomercial or professional interests in the missile/ pace industry. Subscription orders and changes of ddress should be referred to Circulation Fulfill-nent Mgr., M/R, 1001 Vermont Ave., N.W., Wash-ngion 5, D.C. Please allow 4 weeks for change to ecome effective and enclose recent address label possible.



THE COVER

The highly successful launching of Army's Courier 1B from Cape Canaveral on Oct. 4. The communications satellite went into orbit on an AF Thor-AbleStar vehicle.



OCTOBER 31 HEADLINES

Nixon Takes Stand in Reply to M/R's Open Letter ... 10 Candidates' Defense/Space Views Compared 12 Alarm Grows Over U.S. Nuclear Testing Ban 13 JPL to Spend \$50 Million This Year on Space 15 NASA's West Coast Liquid Hydrogen Plant Delayed ... 35 AT&T Experimental Satellite Awaits FCC Approval ... 37

- SPACE MEDICINE

Astronauts Receive Final Version of Space Suits 20

ELECTRONICS

Thermoelectric Modules Ready for Missile Uses	22
Army Takes Wraps Off Fort Huachuca Test Grounds	24

- ADVANCED MATERIALS

American Brake Forms 'Perfect' Defective Castings ... 30

- ASW ENGINEERING

Submarine Today	Has Big	Edge Over Defenses	31
'Argus Island' to	Be Fully	Operational Soon	34

PROPULSION ENGINEERING

Modifications Lengthen Range of New-Model Polaris 36 Aerojet Outlines Push for 20 Million Lbs. Thrust 38

- DEPARTMENTS

The Countdown 7	Names in the News 40
Letters 12	Contracts 40
Technical Countdown . 19	Products & Processes . 42
Mergers & Expan-	When and Where 49
sions	Editorial

32,747 copies this issue



VIGILANCE

in three dimensions

Eyes can see in three dimensions ... instantly. Westinghouse has perfected this vital ability in radar to meet defense needs for instantaneous target information.

This Westinghouse technique combines search and height finding in *one* radar. Unlike other systems, the Westinghouse technique offers true 3-D capability. As each target paints on the PPI, its height is immediately available in *real time*.

Developed for the U.S. Air Force, this technique has been successfully employed in both tactical and air defense radars currently in production at the Electronics Division.

One example is the new, truly 3-dimensional AN/TPS-27 tactical radar. This Westinghouse radar requires little or no site preparation, and successfully combines high data rate and mobility with fixed station performance. Here is another demonstration of capabilities for defense. You can be sure ... if it's Westinghouse.

Westinghouse Electric Corporation Defense Products Group, 1000 Connectic Avenue, N.W., Washington 6, D. C.

Westinghouse



J-02321

The Countdown

WASHINGTON

ear New Soviet A-Weapons

Top U.S. officials are deeply worried that Russia secretly may be developing "entirely new" nuclear weapons. The Soviets, these officials point out, could be testing the warheads for the weapons far underground where they can't be detected. The new weapons may be tied to Russia's expanding space technology.

(ennedy Oversight

Senator Kennedy's advisors are now advising that his failure to include the B-70 in his response to M/R's open letter Oct. 10 was an oversight. He's in favor of building it; so's Nixon (see p. 10).

Advancing Polaris

R&D schedule for the Navy's 1500-mile and 2500mile *Polaris* now looks like this: The 1500-mile A-2 (*Polaris II*) is expected to be operational by early 1962 or late 1961. The 2500-mile A-3 (*Super Polaris*) is expected to be combat ready by late 1964 or early 1965. All FBM submarines now under construction or in the engineering phase are being designed to handle both advanced models of the missile.

Advancing Asroc

With the Advanced Asroc now under development, the Navy expects to be able to strike enemy submarines at ranges well over eight miles. The key is GE's Mark 44 Mod 1 torpedo which will be the AA's payload. The standard Asroc, which went operational recently, packs GE's Mark 44.

.est the Enemy See

New argument being pushed by the Navy to go ahead with seaborne satellite launch facilities: it would permit secret launchings and keep the U.S. from tipping its hand on the status of military hardware programs.

INDUSTRY

Where the Missile Money Goes

The Air Force these days estimates that 80% of the total cost of its ICBM's is being spent on site activation. At the height of activation of a single launch site, costs can run to \$100,000 to \$200,000 per day—a particularly expensive item when there are slippage-causing work stoppages.

PERT Expands

Success of PERT (Program Evaluation Review Technique)—computerized management of *Polaris* R&D—is prompting the Navy to adopt it for all major new weapon programs.

Procurement Guidelines

The Air Force is currently beefing up its procurement regulations with a series of broad general guidelines for contractors. It also is warning AF personnel to avoid "imprudent social relationships" with contractors—including acceptance of gifts, entertainment or favors.

nissiles and rockets, October 31, 1960

Flight Model Ion Engine

Look for NASA to award an R&D contract late in 1961 for a flight-model ion device with a 0.1 lb. thrust, using the SNAP-8 30-kw nuclear powerplant. Program will be based on Hughes' 0.01-lb.-thrust laboratory ion engine, which may be scaled up or clustered. First flight tests are to begin early in 1963, starting with batterypower aboard sounding rockets. First orbital flight with SNAP-8 power is programmed for 1965. This also may be the first flight of a ½-lb.-thrust plasma engine being developed for NASA under competing studies by GE and Avco.

Bigger 'Scope'

Kitt National Observatory, Tuscon, Ariz., is designing a 50-in. telescope for an advanced NASA orbiting Astronomical Observatory. It will be launched into a 24hr. orbit, probably in 1966 by a *Saturn* vehicle. Prototype already has been built of the 10-ft.-diameter, 30-ft.long telescope and is being groundtested for remote control, data reduction and telemetry techniques.

Nimbus Contract Slips

NASA's unexplained delay in awarding a prime contract for *Nimbus* is raising questions whether the advanced weather satellite will be launched as planned in early 1962. Some bids on subsystems (PCM telemetry and the tape recorder) already are in.

Apollo Speed-Up

COUNTDOWN hears pressures on Vice President Nixon's campaign may account for the timetable speedup in the *Apollo* three-man spaceship. NASA was three weeks ahead of its self-imposed Nov. 14 deadline in awarding six-month, \$250,000 feasibility study contracts. They went to Convair, Martin and GE last week, and cover system requirements, program plan, funding for a FY '62 R&D program.

INTERNATIONAL

France's 5-year Defense Plan

De Gaulle's five-year defense program which squeezed through Parliament includes only \$1.2 billion for nuclear "deterrent" weapons, which many French congressmen feel is insufficient. The total five-year defense "equipment" budget of \$5.2 billion also includes: \$154 million for missile R&D; \$45 million for propulsion R&D; \$45 million for test ranges; \$10 million toward civilian space projects. No money was appropriated for a tactical ballistic missile. Estimated 10-year development cost of a strategic ballistic missile is \$800 million, with tests beginning in 1963 and the first ones operational in 1968. Nuclear warhead development will proceed at \$40 million to \$60 million per year, bringing A-bombs into quantity production in 1968—and H-bombs not until 1970.

Overseas Pipeline

Russia is eyeing an astronomical observatory satellite . . . Key to Britain's space program may be the communications satellite package now being proposed by NASA for U.S. industry . . . Decision on an MRBM for Europe is not expected now until the mid-December NATO ministers conference.

MARQUARDT CONSOLIDATION STRENGTHENS OVER-ALL **ROCKET SYSTEMS** CAPABILITIES

Cooper Development Division to Centralize Operations in Van Nuys

In the next few months the entire Cooper Development Division will move to the Van Nuys headquarters of The Marquardt Corporation. By concentrating aero/space operations in one centralized, fully equipped facility, the full capabilities of Cooper can be better focused on the technological problems facing government, industry, and private research groups.


Cooper Development Division will be in direct contact with extensive testing facilities and the combined experience and knowledge of the Power Systems Group and the ASTRO Division. Power Systems Group maintains an outstanding reputation in advanced rocket engine concepts, fuels and propellant research, high temperature materials development and experimentation, and advanced manufacturing techniques. A close working relation with the ASTRO Division will provide a nationally recognized source of basic and applied research information as it pertains to CDD's operations.

CDD, located in Monrovia, California when acquired by Marquardt in 1958, provides complete and proven high altitude rocket research services. These high altitude or space probe systems are designed for wind measurement; meteorological, radiation and biological information; and similar military and scientific high altitude aero/space programs.

CDD supplies a complete project service from design, development, and production to field testing and data evaluation—for rocket research systems. Now with immediate access to larger testing and manufacturing facilities and directly supported by Marquardt's more than fifteen years of comprehensive experience in the propulsion field, CDD can offer their customers broader, faster problem solutions on an even more competitive cost basis.

Detailed information covering Cooper's experience, capabilities, products and services may be obtained by writing A. B. Metsger, Vice President-General Manager, Cooper Development Division, The Marquardt Corporation, 16555 Saticoy Street, Van Nuys, California.

Engineers and scientists experienced in aero/space activities are invited to acquaint themselves with the outstanding career opportunities in the field of rocketry at The Marquardt Corporation.



The Cooper Family of Rockets

COOPER DEVELOPMENT DIVISION

CORPORATE OFFICES: VAN NUYS, CALIFORNIA



Countdown for Survival

Nixon: Military Has Mission

Vice President breaks silence in defense/space debate replying to M/R's open letter, he contends Administration 'long ago' recognized strategic space race with Russia; sees 1970-71 lunar landing; opposes DOD reorganization

MISSILES AND ROCKETS submitted an open letter Sept. 27 to Vice President Nixon containing a nine-point proposal on defense and space. Following are Mr. Nixon's comments (M/R's proposals are in italics).

by Vice President Richard M. Nixon

1. Recognize as national policy that we are in a strategic space race with Russia.

If the Eisenhower Administration had not long ago recognized that we were in a strategic space race with Russia, our space record would not be as creditable as it is today.

Twenty-six earth satellites and 2 space probes have been launched successfully by the United States.

Six satellites and 2 space probes have been launched successfully by the Soviet Union.

Today 13 United States satellites are in orbit; only 1 Russian satellite remains in orbit.

Eight United States satellites in orbit are still transmitting; the sole Russian satellite in orbit is not transmitting.

The United States has recovered 2 satellite payloads from orbit while the USSR claims to have recovered one.

Despite the greater weight of USSR space vehicles, the United States has gathered far more scientific information from space. In instrumentation, communications, electronics, reliability, and guidance, United States space vehicles have made gigantic strides.

In short, the United States is not losing the space race or any other race with the Soviet Union. Today we are ahead of the USSR. From a standing start in 1953, we have forged ahead to overcome an 8-year Russian lead. And we will continue to maintain a clear cut lead in the race for space.

2. Expedite present space projects to provide a new and bold program with the following goals; Manned space platform—1965; A U.S. citizen on the moon—1967-68; Nuclear power for space exploration— 1968-69; A space craft which can take off from earth, travel to and in space, return and land under its own power—1968-69.

The ability to exploit space is a first priority national objective of the United States. Inspiring goals have always been the choice of the American people. In the exploration of space our goals will be moved forward as rapidly as possible, taking immediate advantage of every technological breakthrough. We have a ten-year program, officially approved by the space agency and the President, targeted on realistic goals that can be achieved. It is bold and imaginative and as compatible with proposal no. 2 as informed technological projections will permit. Briefly, it provides for actual testing of a nuclear-fueled space engin Project *Rover*, by 1965. The program calls for launcl ing and operation of a permanent manned space st tion to which our astronauts will go and come an stage flights deeper into space in the period 1966-196' It provides for the first manned circumlunar fligh around the moon in the period 1967-68.

Because of the need to perfect the nuclear dee space engines and insure adequate power for retur and safe landing on earth, the moon landings as presently scheduled for the period 1970-71. It entirely possible that this target date will be advanced

3. Recognize that "space for peaceful purposes" a possible only if "freedom of space" is ensured; hence that the U.S. military must be given a predominan role in developing and carrying out the project necessary to guarantee freedom of space.

"Freedom of space," like "freedom of the seas," essential to the progress of mankind. The United State will promote the concept of "space for peaceful pu poses," and be its champion. Our efforts will be directed to ensure that we are fully supported be international agreement and law. As with our othe ideals and principles, our military forces must hav the mission, and the necessary strength, to defen "freedom of space."

4. Establish pre-eminent strategic, tactical and de fensive forces with representation from all service.

President Eisenhower's 1958 reorganization of th Defense Department tightened civilian control over ou Armed Forces, firmed the authority of the Secretar of Defense, strengthened the staff serving the Joir Chiefs of Staff, cleared the command channels to ou fighting forces, and opened the way for expediting th decision-making process.

The execution of this plan has completely justifie and demonstrated the effectiveness of civilian contra and our present concept of organization.

I oppose the establishment of pre-eminent strategic tactical, and defensive forces with representation fror all services. My reasons, in part, are as follows:

1. Precise advantages of functional organizatio have not been identified and presented to the Congree and to the American people.

2. Today we have a proven defense system whic we are asked to abandon in favor of one havin obvious defects and no publicly known advantages.

3. The principles of functional organization an of the unified command are not new in any respec In fact, in our present defense organization, suc principles are used whenever they can be employe effectively.

efend' Space

4. The proposal could lead to as many separate forces as there are military functions to be performed. Instead of an Army, Navy, and Air Force a multiplication of services could result accompanied by duplication, confusion, and increased costs without increased military capability. I reject a "cannonball" approach and I reject the

I reject a "cannonball" approach and I reject the principle that just a little bit of reorganization will produce perfection in our defense organization. Improvements have been made over the years and will continue to be made after careful analysis, and with the approval of the Congress.

I believe that our present defense organization established by President Eisenhower should be retained for the present. Today our Armed Forces, subject to civilian control, are fully capable of an immediate and flexible response operating under an umbrella of invulnerable and diversified deterrent forces.

Recognize the necessity of greater defense fundng to accomplish this, including a supplemental nudget in January, 1961, to make it possible to: Speed up to a maximum degree the construction of ICBM aunching bases, Polaris submarines and the Mach 3 nissile-carrying B-70. Provide the Army with funds to begin the immediate procurement of alreadyeveloped modern missiles, other weapons and airlift.

With respect to future defense budgets, the amount required must be determined on the basis of forces and programs and in context with the total national strategy. Military technology is moving at a very rapid pace and changes are occurring almost daily in the international situation. Clearly, under these circumstances, the defense program must be kept under virtually continuous review and changes made promptly wherever necessary. I have said many times I favor acceleration of the *Polaris* and *Minuteman* programs and I favor the speedy development of the B-70. Whether a supplemental appropriation will be necessary in January is a decision to be made at the time. If it usefully would serve our missile program, accelerated as recently as August and September by the President, I would favor it.

There cannot be and will not be a price ceiling on our security. The United States must, and I for one am resolved, to pay what is necessary in money and effort to provide for our common defense.

This is my position and I state it positively—we can afford and we will provide the defense America needs. There can never be a price ceiling on security, nor will we flinch from the demands our security requires.

Establish further-on defense spending by need and ot by budget ceiling.

In answer to this question I should like to quote from the Republican Party Platform of 1960:

The United States can and must provide whatever is necessary to insure its own security and that of the free world and to provide any necessary increased "I oppose establishment of pre-eminent strategic, tactical and defensive forces with representation from all services."



expenditures to meet new situations, to guarantee the opportunity to fulfill the hopes of men of good will everywhere. To provide more would be wasteful. To provide less would be catastrophic. Our defense posture must remain steadfast, confident, and superior to all potential foes.

7. Streamline defense regulations and procedures to make industry's role in the U.S. defense and space effort more effective.

Defense regulations and procedures have improved steadily throughout the years of the Eisenhower Administration.

Of America's annual 40-plus-billion-dollar defense budget, approximately 25 billion dollars is spent each year in contracts for equipment, material and services including research and development of weapons systems.

Now, the 25 billion defense dollars spent in industry contracts is three times the combined purchasing volume of General Electric, General Motors, and United States Steel.

Obviously, in a business as large as that conducted by the Defense Department, improvements can be made. And improvements have been made and will continue to be made. As an example, the Single Manager System installed in 1956 to eliminate duplication among the military services in the procurement of common-use supplies has produced almost 400 million dollars in factual savings over the last four years.

8. Take what steps may be necessary to establish and promote national scientific objectives.

National scientific objectives have been established and are being pursued vigorously. Technological breakthroughs are exploited to the maximum advantage. From a standing start in 1953, the United States has had to telescope time in our scientific efforts. Our scientists and engineers have worked wonders, and are highly deserving of the deep gratitude of this nation. I can assure my fellow Americans that we will all continue to press forward to attain and even surpass our national scientific objectives.

9. Re-establish decision-making in the U.S. defense and space organizations.

It may be that further improvement in the decisionmaking process will be found necessary in the future. I will not hesitate to recommend to the Congress any additional improvements required in the national interest. At the same time, I can not condone any changes incompatible with our fundamental principles of government.

Turn page for comparison of Nixon's stand with Sen. Kennedy's answer in M/R Oct. 10.

Candidates' Views Compared:

Senator Kennedy

1. We are in a strategic space race with the Russians and we have been losing.

2. Target dates for a manned space platform, man on the moon, nuclear power for space exploration and a true manned space ship should be elastic. All should be accomplished as swiftly as possible.

3. Freedom of space must be assured, preferably by mandate of the United Nations. The United States must have pre-eminence in security as an umbrella under which we can explore and develop space for the benefit of all mankind.

4. We must reorganize the "cumbersome, antique and creaking machinery of the Department of Defense. The Democratic Platform calls for reorganization according to functions and missions. We will study the feasibility and efficiency of a (combined) Strategic Command, Tactical Command, Continental Defense Command, Material Command and Development Command."

5. "In January I will send to the Congress specific requests to: accelerate *Polaris, Minuteman* and other strategic missile programs; expand and modernize our conventional forces; harden and disperse bases; use an air alert; do more on antisubmarine warfare; speed up development of space warning systems and an anti-missile weapons system."

6. "Defense spending must be based on the security needs of the nation and not the predetermined confines of a budget. Basic research must be encouraged and expanded on a longrange budget plan. Research cannot be started and stopped according to the whims of the budgeteer."

7. "Certainly defense regulations and procedures must be simplified and the proliferation (in the Department of Defense) of secretaries, assistant secretaries, under-secretaries, special assistants and deputy assistants to secretaries, boards, commissions, councils and committees must be rolled back."

8. "National scientific goals will be our first objectives, continuously emphasized."

9. (On decision-making) "The Democratic Party has strength in depth among dedicated men familiar with defense problems. They will have a mandate to speed the decision-making process, and authority to make affirmative decisions very quickly."

Vice President Nixon

1. The Eisenhower Administration long ago recognized we were in a strategic space race with Russia. Today we are ahead.

2. The ability to exploit space is the first priority national objective. The Administration's 10-year program calls for testing a nuclear-fueled space engine by 1965; a permanently manned space station by 1966-67; circumlunar flights in 1967-68; moon landings 1970-71.

3. "Freedom of space," like "freedom of the seas," is essential to the progress of mankind. Our military forces must have the mission and the necessary strength to defend "freedom of space."

4. "I oppose the establishment of pre-eminent strategic, tactical, and defensive forces with representation from all services." Among the reasons: It could lead to as many separate forces as there are military functions to be performed . . "I believe that our present defense organization established by President Eisenhower should be retained for the present."

5. "I favor acceleration of the *Polaris* and *Minuteman* programs and the speedy development of the B-70. Whether a supplemental appropriation will be necessary in January is a decision to be made at the time. If it would usefully serve our missile program, I would favor it."

6. The United States can and must provide whatever is necessary to insure its own security. To provide more would be wasteful. To provide less would be catastrophic. There should never be a price ceiling on security.

7. "Defense regulations and procedures have improved steadily throughout the years of the Eisenhower Administration. Obviously, in a business as large as that conducted by the Defense Department, improvements can and will continue to be made."

8. "National scientific objectives have been established and are being pursued vigorously. Technological breakthroughs are exploited to the maximum advantage. I can assure my fellow Americans that we will all continue to press forward to attain and even surpass our national scientific objectives."

9. "It may be that further improvement in the decision-making process will be found necessary in the future. I will not hesitate to recommend to the Congress any additional improvements required in the national interest. At the same time, I cannot condone any changes incompatible with our fundamental principles of government."

Countdown for Survival

M/R readers continue to debate the defense/space issues raised in the Oct. . edition. A few of their comments:

Define 'Space Race'

Isn't it time we defined the term "Spac Race?" Before readers can have educated views on "winning the strategic space rac with Russia" they should have a clear-cu understanding as to the objectives of the race.

In actuality, it would require action at the top levels of our government am State Department to properly define th "Space Race." And I believe it is tim that this should be done.

Why not set forth—for the world t know—(a) Just what we consider to b productive efforts in this field and, there fore, ones in which we will be very active and (b) Efforts we consider to be a wast

'Most Powerful'—Ike

President Eisenhower struck out at critics of the U.S. strength during a nationwide "non-political" speaking tour.

"If we look out today at ourselves in true perspective we see a great nation," the President said in his concluding address at Houston. "The most powerful the world has seen . . ."

He said the United States has no need for "giant new arms programs." He said the nation already is "pursuing defense policies and programs which provide us with real security now, and if our nation remains alert and flexible in meeting changes in the world situation will do so into the future."

Defense Secretary T h o m as Gates said in a speech in Miami the following day that U.S. military strength is "the greatest the world has ever known."

"I would resign my position as Secretary of Defense this moment if I had any reason to believe that our national policies were building a second rate defense," Gates said.

of time, money, men and materials, an therefore efforts in which we will d nothing. For example, in category (a) w could include all space programs whic promise concrete advantages, such as sa ellites for navigation, surveillance, weaht observations, communication and telk vision relays, "man in space" effor related only to space adjacent to our ow planet, rockets for mail and other tranportation and the like. In category (b let's publish as official that we do *nt* intend to put a man on the moon—c any other planet. What purpose is then in such devastatingly expensive efforts? (Continued on page 46) A-Test Ban

Hurts Missile Warheads

AEC's Wilson leads in warning that Reds may be testing; Polaris, Minuteman are affected

by James Baar

FAILURE of the United States to sume nuclear testing and its possibly oding effect on U.S. missile power is using increasing alarm in military reles.

The reason is the growing belief nong top government officials that e Russians are conducting secret inderground nuclear tests.

AEC and military officials warn that this is so, and the United States does of follow suit, the Russians can gain a emendous advantage in developing imoved nuclear warheads for both ctical and strategic missiles.

Particularly at stake is the chance develop much more powerful warads for *Polaris* and *Minuteman*.

Today all nuclear-tipped U.S. ssiles carry warheads tested prior to yv. 1, 1958—the beginning of the f-imposed U.S. suspension of nuclear ting that matched a moratorium dered by Russia. In effect, the U.S. ratorium froze the payloads for ich missiles are designed.

New tests, all of which would be derground to prevent fallout, could begun very quickly. The AEC has rked throughout the moratorium iod on the improvement and exusion of elaborate facilities for underund testing at its Nevada Test Site. The first underground test—*Rainier* ook place there in 1957. Other tests owed under the Nevada mesa.

• Soviet cheating?—Both presidencandidates in their fourth TV dee underlined the possible danger of ununing indefinitely the so far fruitnegotiations with the Russians for uuclear test ban based on a satiscory system of policing it.

Sen. John F. Kennedy said whoever selected President should make one a effort to reach an agreement with Usia on a test ban. But he said if the frt fails "we'll have to meet our evonsibilities to the security of the Jted States."

Vice President Richard M. Nixon

believes the Soviets are "actually filibustering" the test ban negotiations and that "it's time for them to fish or cut bait." He said a last effort at agreement should be made immediately after the presidential election.

"I don't think we can wait until the next President is inaugurated," he said, and added omniously that based on reports he has concluded the Russians already "may be cheating."

Dr. Robert E. Wilson, an AEC commissioner, was more specific. In an Oct. 20 address in Chicago, Wilson said:

"There have been recent indications of some explosions in Russia which they have tried to explain as unusually large shots of conventional high explosives.

"No explanation has been offered," he added pointedly, "with regard to their claim last winter of having just developed an amazing new weapon. If that was a nuclear weapon, as seems probable, how could they know it was amazing unless they had tested it? Or, if they are turning out missiles like sausages, as Mr. Khrushchev told the United Nations, dare we assume that these are either of old or of untested designs?"

• Key to power—Wilson, a former board chairman of Standard Oil of Indiana and a noted engineer, also put in some of the plainest terms so far the military gains to be achieved by resuming nuclear testing:

-"New and really revolutionary types of nuclear weapons might be developed by the underground testing of relatively small weapons. This is especially true in the small 'battlefield' devices designed to put troops out of action quickly and effectively with a minimum of people at a distance. In addition, however, valuable information regarding much larger weapons can also be obtained by small underground weapons tests which would be free from any possibility of fallout.

-"Designs of nuclear weapons really tailored to recent and prospective new defense systems could be developed and their dependability and safety, which must necessarily be demanded of all nuclear weapons stockpiled, could be reliably checked.

-"It would be possible to increase substantially the yield-weight ratio of a considerable number of our older bombs and warheads using this advantage either to increase the yield for a given weight, or decrease the weight for a given yield, both of which would have great military value, especially in long-range missiles such as the *Minuteman* and *Polaris*.

-"It would be possible to make further progress on getting greater cleanliness—less radiation hazard—in weapons of various sizes and it might even be possible to produce thermonuclear weapons without any fissionable products, as some of our scientists have envisioned."

Wilson said that these foreseeable improvements are of such importance that "any country which decides to proceed with further testing . . . while we continue to observe a moratorium is likely in a few years to take our place as the foremost nuclear power in the world."

Moreover, Wilson clearly indicated he thought this was exactly the course on which the Russians have already embarked.

"We know of no practical way at present to detect and identify underground tests inside Russia up to 20 kilotons of TNT equivalent or well over 100 kilotons if they are muffled," he said.

"In view of the Soviets' record of open breaches of solemn agreements and promises during the past 15 years ... it is beyond my comprehension why so many well-meaning people urge blind reliance on their record in this area where incentives for breaking it are so large and there is virtually no chance for detection."

It is understood that other members of the AEC saw Wilson's statements and generally concurred.

isiles and rockets, October 31, 1960

The Missile Space Week

Bambi, Saint and Spad—Satellites Beware

The Air Force is expected to award a contract by mid-November on *Saint*—A system for inspecting and intercepting enemy military satellites.

Some two dozen companies are understood to be involved in the bidding that closed at the end of October. The Air Force is reported to be planning the first test launching within a year.

Meantime, ARPA is moving ahead with its *Bambi* studies for a satellite capable of launching anti-missile missiles against ICBM's seconds after they are launched. A competition for more studies is possible soon.

Convair's *Spad* is a principal entrant in the field. *Spad* is a study aimed at development of a satellite that would provide early warning of a launching and either alert ground-based anti-missile missiles or launch one itself.

Red Rocket Sub Raises Few Eyebrows

Informed Navy sources are attaching nothing new to Soviet premier Nikita Khrushchev's recent boast that Russia has submarines "equipped with atomic engines and armed with rockets."

The Navy has said for some time that the Russians were apparently building several nuclear-powered submarines. It also has said that Soviet dieselpowered "Z" Class submarines carried missiles with a range of several hundred miles. These missiles are launched from the surface.

Navy sources said Soviet missiles carried by a nuclear-powered submarine apparently are of the same type.

IUE Chief Carey Undercut by GE Settlement

Settlement of the nationwide IUE strike against 54 General Electric plants appeared this last week to have weakened the authority of IUE President James Carey.

More than 50,000 IUE members returned to their jobs after the threeweek strike concluded in the signing of a contract almost identical to the original proposal offered by GE. The contract provided an initial 3% pay boost.

The settlement came after IUE negotiators and Westinghouse signed a generally similar agreement.

The strike against GE suffered from unpopularity among powerful elements of the IUE—particularly Schenectady Local 301, the union's largest. Carey blamed the strike's lack of gains on Local 301's "desertion."

Top Red General Takes Command of Soviet Missiles

The Russians have again reminded the world of the importance of the allinclusive Soviet Rocket Command.

The reminder came with the announcement that Marshal Mitrofan I. Nedelin, chief of the Soviet Rocket Command and Deputy Defense Minister, had been killed in a plane crash Oct. 24. Moscow radio said Nedelin has been succeeded in both posts by Marshal Kirill Moskalenko.

Marshal Moskalenko is the former commander of the vital Moscow Garrison and a member of the Central Committee of the Communist Party.

Space Guidance for the Confused

The Defense Department's Office of Public Service is seeking to perform the laudable public service of unconfusing the public about space now that election time has come again.

In a clearly non-partisan memorandum to all "Department of Defense speakers," Public Services Director James Dunton said "some Americans have the false idea that we are behind the Soviets" in space.

Therefore, Dunton provided a "Score Sheet" on space listing all successful U.S. and Soviet space launchings in small type. In big type, the sheet noted that the "Total Achievements—U.S. vs. U.S.S.R. were 25 U.S. satellites to Russia's six and two space probes each.

Dunton recommended that speakers use the "Score Sheet" to "correct misconceptions." He neglected to suggest any discussion of the relative significance of U.S. and Soviet launchings.

Bad Disconnection

FAULTY umbilical disconnect (see circl. caused failure of Atlas-Agena vehicle v orbit the Samos reconnaissance satelli, from Pt. Arguello Oct. 11.

JPL Space Probing Hits \$50 Million

1961 industry share of 65% apt to be hiked next year; planetary fly-bys with Mariner and Voyager vehicle due in 1962-3

by William J. Coughlin

PASADENA, CALIF.—The surface of loud-shrouded Venus is to be mapped by radar from an orbiting vehicle withn five years as part of NASA's inerplanetary exploration program. Mars will be mapped photographically at bout the same time.

These were among details of NASA unar and planetary programs outlined ere last week by Jet Propulsion Labratories for some 600 industry repreentatives. It was the last of three priefings held at NASA centers folowing the first NASA-Industry Program Plans Conference in Washington M/R, Aug. 8, p. 17). Earlier briefings were held at Goddard Space Flight Center (M/R, Sept. 5, p. 13), and George C. Marshall Space Flight Center (M/R, Oct. 3, p. 13).

Dr. William H. Pickering, director of JPL, said the laboratory will spend pproximately \$50 million this fiscal ear on the NASA programs. Of this, 5% will go to industry, with that proortion probably increasing next year.

"As a matter of fact, it is our plan hat the lunar program in particular, which represents about 50% of our tal fiscal year 1961 budget, will be arried out predominantly through inustrial effort," Pickering said. • One-ton Surveyor—There were

• One-ton Surveyor—There were ew details of space vehicles and their xperiments.

The Surveyor spacecraft which will ollow the Ranger lunar impact vehicle ill weigh approximately one ton, inluding guidance and retro systems, and e able to soft-land 100 pounds of intruments on the moon. Launch vehicle ill be an Atlas Centaur similar to the talas Agena B combination used in the tanger program—which calls for five ights, including three lunar impacts, a olar satellite and an earth satellite.

The Saturn-boosted Prospector luar craft which will follow surveyor vill be capable of accelerating payloads f several tons to lunar transfer speeds. ts missions will include roving exploraon of the moon's surface and the ossible return of lunar material amples to earth.

Physical properties of the moon to e measured include surface texture nd hardness; thermal properties (temerature, temperature gradients, and hermal conductivity); density; elecrical parameters such as conductivity

JPL Contracting Schedule

The Surveyor moon vehicle hardware contract will be let probably in February. Present holders of vehicle design study contracts include Hughes, North American, STL and Mc-Donnell.

About 25 firms are being invited to bid on *Prospector* study contracts —with four awards of \$250,000 each due to be made next spring. A hardware contract will be let in FY '62.

Awards are due before the end of 1960 on \$100,000 study contracts for 250-ft, antennas to upgrade JPL's Goldstone facility in support of the space exploration program. Several lesser contracts are scheduled to be let by JPL in the remainder of FY '61.

and permeability; the nature and magnitude of the moon's magnetic field, if any; a determination of the level of seismic activities. Geophysical methods, such as seismometry and gravimetry, will be employed to determine the internal structure of the moon.

Whatever lunar atmosphere exists also will be analyzed. Organic molecules will be isolated and analyzed in the search for pre-life and sub-life forms.

• Search for life—Fundamental scientific knowledge sought in NASA's space exploration program is aimed at answering three questions:

-Is there extraterrestrial life?

-What can be learned of the origin and evolution of the solar system and its component bodies?

-What must be learned to assure the success of the more difficult missions of the future?

NASA now hopes by 1970 to have spacecraft capable of landing on the surfaces of Venus and Mars, as well as probing out to Jupiter and Mercury. JPL interplanetary craft using the *Centaur* launch vehicle will be called *Mariner* and those using the *Saturn* booster will be called *Voyager*. These plans for interplanetary explorations were outlined:

-First Mariner mission will be a fly-by of Venus in 1962 to provide scientific measurements of the planet and developmental test of the spacecraft and its instruments. After a second Mariner mission as a deep space in 1962, the Mariner will be used with some refinements and instrument changes for Venus probes in 1964 and possibly 1965.

Developmental missions to Venus using Voyager will begin in 1965. The first Voyager will be an extension of the Mariner, with the additional injected weight available being used primarily for a retro-propulsion and terminal guidance system to put the spacecraft in orbit around the target planet. It is planned to include an active radar in the Venus orbiter for mapping the surface.

• Planet exploration—First launching of the Mariner Mars spacecraft is scheduled for 1963 as a developmental mission and will be a prototype for the 1964 Mars mission. Trajectory will be chosen to provide the best overall test of the spacecraft involving some form of earth return orbit. First flight of a Mars orbiter (Voyager) will place emphasis on surface photography.

Direct observation and identification of life forms now living on the surface of Mars is regarded as a most important experiment, requiring a landing. This spacecraft will carry TV reading microscopes working in the ultraviolet and near ultraviolet regions, as well as systems for culturing mirco-organisms and measuring the changes in the culture medium. Dates for Mars surface exploration were not given.

Increased capability of the Saturn C-2 vehicle is expected to permit a Mercury fly-by in 1970. Early shots aimed toward this planet probably will be devoted to photographing the planet's surface and permitting, by observation of the spacecraft trajectory, better determination of the planet mass and mass distribution. Experiments will be designed on the basis that Mercury probably is very much like the moon.

Initial effort at probing Jupiter is to be made by 1970, again utilizing *Saturn* C-2 and possibly a nuclear upper stage. Jupiter is assumed to have a large and intense Van Allen radiation belt, and therefore, a strong magnetic field. Measurements of the detailed nature of these features will be made by the first Jupiter spacecraft with a complete spectrum of field and particle measuring devices.

An attempt to probe interplanetary space out of the plane of the ecliptic is planned in 1968, again using *Saturn* C-2.

nissiles and rockets, October 31, 1960



Instructing Marine Corps personnel in portable microwave communications equipment, AN/TRC-27. In Germany, checking a proposed radar site for masking objects, preparatory to installation.





Delivering AN/CPS-9 weather radar parts for the Department of Meteorology, New Delhi, Indía.

> Now in their 18th year of technical assistance Raytheon field engineers, in over : work on installation, instruction and maintenance

On-the-spot training in the field on part of the Hawk missile system.

About to board a B-47, this Raytheon field engineer provides technical assistance on electronic countermeasures equipment.





(U.S. Navy photo)

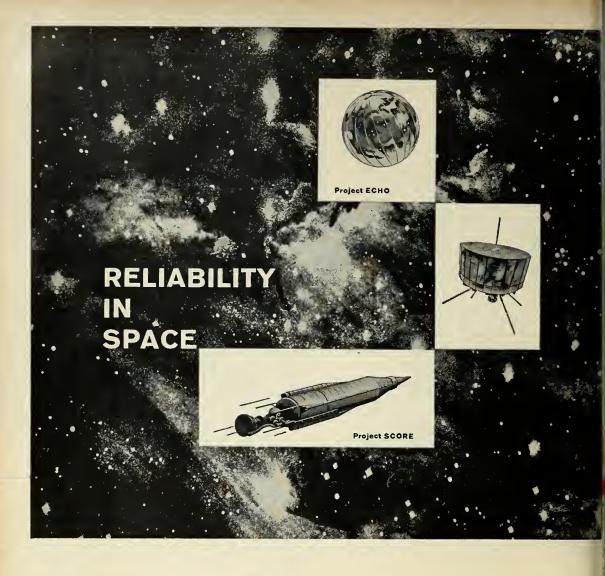
On Midway, Navy technicians receive instructions on adjustment of airborne navigational equipment.

Armed Services and government agencies, tions in the United States and overseas,

tronic equipment. RAYTHEON COMPANY, WALTHAM, MASS.



EXCELLENCE IN ELECTRONICS



With its third consecutive satellite success, RCA Astro-Electronics Division has made "reliability" meaningful in space systems engineering and development. Read the "Reliability Record" for yourself.

December, 1958: Project SCORE. AED developed the communications and control systems for the U.S. Army Signal Corps' "Talking Atlas", part of a program under ARPA, Dept. of Defense. Transmitters, receivers and control units in the satellite and at the ground stations all operated perfectly as the "Talking Atlas" broadcast the President's Christmas message and proved the feasibility of active communications satellites.

April, 1960: TIROS I. The sophisticated satellite, including its structural design as well as the electronic systems, and its ground stations were developed and built for NASA by AED under the technical direction of the U.S. Army Signal Corps. It accomplished its mission in meteorological observation, sending down over 20,000 TV pictures of earth and its cloud cover.

August, 1960: Project ECHO. The only electronic equipment on this 100-foot balloon, launched by NASA to prove the feasibility of passive communications satellites, are two "dinner plate" beacon transmitters 10 inches across by 3% inch thick, including storage batteries and solar cells. These units, designed to permit beacon tracking of the satellite, weigh only 11 ounces apiece and were developed and built by AED.

As more and more sophisticated space systems are developed, AED will continue to design for reliability in this most demanding of all environments. To find out how you can draw on this dependable R&D capability, contact the Manager, Marketing, RCA Astro-Electronics Division. If you are interested in participating in this challenging team effort, contact the Employment Manager, Astro-Electronics Division, Defense Electronics Products, at RCA's "Space Center" in Princeton, N. J.

The Most Trusted Name in Electronics RADIO CORPORATION OF AMERICA

for the use of new subscribers only. If you already subscribe, please pass this infor- mation on to an associate in the industry.	<section-header><section-header><section-header><section-header></section-header></section-header></section-header></section-header>
	ENTER MY NEW SUBSCRIPTION TO missiles and rockets
SCRIPTIONS THESE ISSUES: lectronics ing Progress Space edio Support nt d Moteriols	Please indicate your principal field of work : Rates shawn abave are far U.S., Possessions, Canada and Postal Union Nations Other countries: Three years \$26 Twa years \$18 One year \$10 Send bill later Check enclased Purchase arder attached Missile frames NAME Pawer plants THLE OR POSITION Suppart systems STREET ADDRESS Companents CITY Missile base/range aperatians CITY Propellants DIVISION Subscriptians are limited to those in the missile/space indus- tries or in related areas. Please fill out this card campletely. Additional pastage is required if mailed dustide the U.S. A.

These missile engineers already know the value of **missiles and rockets** ...

"It keeps me up to dote on new developments. All the information is condensed and you do not have to wade through a thousand pages to get a nickel's worth of information."

-Project Manager, Consulting Engineers

"I like the magazine. It is different; it covers everything in os few words os possible." —Engineer, R & D, Missiles, Radar Communications

"I wont to keep up with the industry in which I om engoged. This publication contains information that I do not get elsewhere."

-Analytical Engineer, Rocket Equipment



Technical Countdown-

ELECTRONICS

Radiation Effects Lessened

New high-frequency, thin-base transistors are less suseptible to radiation damage than older types, says IBM in a eport on its recent study. Next most seriously affected comonents are capacitors.

More on Escalator Cooling

Rocketdyne has designed a moving belt radiator for ooling nuclear-powered space vehicles. Running the belt t different rates makes it possible to control the rate of heat oss. The belt runs through the engine, picking up heat at he surface of the reactor core and carrying it outside.

Project Sherwood Spawns Ion Gage

A photomultiplier ion gage, linear with pressure from 0⁻³ to 10⁻¹⁰ mm Hg, has been perfected by Westinghouse ngineers as part of a long-range AEC-sponsored research rogram aimed at controlled nuclear fusion. The gage does way with the usual heated filament and employs a beam f ultraviolet light.

iquid Flywheel For Satellite Stabilization

General Electric is reported to be making progress on he concept of a "liquid flywheel" for satellite attitude conrol. Liquid metal (such as mercury or sodium) is magetically pumped around a closed loop at high speed to rovide the same stabilization effect as a conventional hardnetal flywheel.

ASW ENGINEERING

Advanced Sonar Tests Start in Spring

If progress continues at its present rate the Navy will st its new 70-mile-range sonar next spring. Only a few eeks ago the Navy ordered production to start on its 12ile-range sonar system. Both accomplishments have been bieved during the past year following a step-up in ASW &D.

ADVANCED MATERIALS

reaty of the Meter Superseded

It was hardly noticed but the world officially replaced e standard meter bar resting in Paris with the oranged line of krypton 86 as the new standard of length. The .S. inch must now be equal to 41,929.399 wavelengths the krypton light.

Iflated Re-entry Gliders Feasible

NASA has concluded that inflatable re-entry vehicles to possible and offer some advantages such as foldability d low landing speeds. One typical configuration would lve a wing load of 1.5 lbs./sq. ft. and could operate within a angle-of-attack range from 11° to 66° and at initial rentry angles from 0° to -2.5° .

Indiation-Resistant Rubbers Developed

Researchers at B. F. Goodrich have created 14 new rbber-like materials which are now being evaluated for tliation resistance. The study expects to show how the liation of an aromatic group in a polymer affects the dege of radiation protection.

GROUND SUPPORT EQUIPMENT

"Measurement Pinch" Tightens

Several instances of just how far the state of the art of precise measurement is being pushed have been revealed at recent Bureau of Standards measurement research meetings. Manufacturers accept jobs with "impossible" tolerances, reluctant to admit that equipment and techniques for the necessary measurements do not exist—and then search frantically for some way to do the job. One company, it was learned, built some ultra-precise equipment but was unable to check it against the specifications. When the units were accepted by the buying service, the manufacturer tried to find out how they were inspected for tolerance and learned that the buyer couldn't check them either.

Solar Test Facility Started

General Electric has begun construction of a facility to test large solar-powered static generating systems for space. The facility, located near Phoenix, Ariz., will be able to handle solar collectors as large as 21 feet in diameter on a movable sun-oriented mount.

Expanded Standing Still

Newly acquired data published by ARDC effectively increased the maximum altitude rating of Republic Aviation's new space simulation chamber from about 800,000 to more than 1,000,000 feet. The chamber's pressure capability of 10-⁸ mm Hg remained the same, however.

Electronic Pump Produces Ultra-High Vacuums

Vacuums well past 10⁻⁹ mm Hg are said to be obtainable with Varian's new VacIon electronic pumps. The pump, with no moving parts, operates by electronically removing gas molecules and atoms from circulation by the formation of chemically stable compounds and by "ion burial."

OPTICS

Super-Precise Camera Developed

A resolution capability of 50,000 lines per inch has been achieved by a research camera developed by the National Bureau of Standards. The camera will be used in efforts to set up standard methods for determining the resolving power of photographic materials. No such standard exists at present.

Bigger Telescope for OAO

A 50-in. telescope is planned for later versions of the NASA Orbiting Astronomical Observatory, replacing the 36-inch unit programed for the first two satellite observatories. The bigger telescope would enable researches to measure the red shift of Lyman-alpha emissions from galaxies farther than the two-billion-light-year range of the 200-inch Palomar optical telescope.

PROPULSION

Polaris Propellant I_{sp} 245-250 seconds

It's now declassified: I_{sp} of the present 1200-mile *Polaris* propellant (ammonium perchlorate-aluminum polyurethane combination) is 92-94% of the theoretical limit of 266 seconds.

nssiles and rockets, October 31, 1960

space medicine

Astronauts Get 'Final' Space Suits

Latest version incorporating 120 modifications of original design gives much greater freedom of movement, safer instrumentation



STRAPPED, VISORED AND ZIPPERED Astronaut "Deke" Slayton emerges from centrifuge chamber after a rigorous test of the new suit. In case of a cabin decompression, the orbiting astronaut could not live more than 10 seconds without the suit.

by Heather M. David

THE FINAL DESIGN of the Mercury pressure suit has been streamlined to allow the astronaut greater movement—from bending his knees to gulping his Adam's apple.

The new suit incorporates some 120 modifications of the original model designed by the National Aeronautics and Space Administration's Space Task Group and manufactured by B. F. Goodrich. It was pronounced flightready after weightlessness tests in a KC-135 transport at Wright-Patterson AFB, Dayton. The astronauts got the new suits from Akron last month.

Barring further drastic complications, this suit will go on the first manned *Redstone* flight—scheduled for early 1961—through the orbital mission. All seven astronauts rigorously tested the new suits in the *Redstone* mission profile on the Navy's Aviation Medical Acceleration Laboratory centrifuge at Johnsville, Pa.

• Design lampooned—Throughout the program much criticism had been leveled at the suit design, which under full pressure permitted little maneuverability by the pilot. The addition of reinforcing strips at the knees, shoulder and small of the back has helped by creating extra bending points.

The astronauts are satisfied. Navy Lt. Comm. Walter Shirra, who specialized on the suit part of the program, maintains "The suit is adequate for what we want it to do."

"It's not designed to walk around the moon or change vehicles in space or put patches on rocket ships ... The requirements of the *Mercury* capsule are such that we are in a couch or use part of the couch to protect us."

Five "ribs," or convolutions, at the shoulders, elbows and knees allow bending movement of almost 90°. NASA spokesmen admitted that bearings at the joints would allow easier movement but the danger of pressure leakage would be greater.

missiles and rockets, October 31, 1960

The hands, a trouble-spot since dein first began, have shaped up with but one finger curved with ribbed aterial to follow the natural conjuration.

After much experimentation, the ace Task Force found that the astrout needed one finger he could raighten without too much effort to sh control buttons. The left middle ger has been designed to remain raight under pressurization for this rpose.

• Medical instrumentation moved In testing one of the older suits the ace Task Force found that there was great danger of disconnecting the edical telemetering system attached the astronaut's waist.

The biopatch was moved to a less inerable spot on the right thigh, where the wiring does not interfere with body ovement or the oxygen connection. I addition, the telemetering system was anged from a 16-connection maze of tring to a single, round cannon-plug annection with 20 possible inputs.

Through this one attachment, temrature, respiration and four EKG's ectrocardiograms) will be transmitted. the EKG's will be sensed by two elecudes strapped on the chest and one der each arm.

Other monitors have not yet been nounced. No answer to the problem taking blood pressure has yet been and, according to NASA officials. ace a pressure cuff must be used to use blood pressure, it becomes a diffiit and cumbersome task in flight.

The oxygen umbilical cord remains the waist where it disseminates 100%throughout the suit to cool it bete circulating into the helmet. A conction at the helmet purges the system t exhaled CO₂.

Odors removed from the suit are ssed over an activated charcoal bed, vo beds of lithium hydroxide remove cO_2 . The oxygen supply will last hours, but the lithium hydroxide ll be expended in 36 hours.

• Air-conditioned—Although a ir nperatures may reach 125° or more ring re-entry, the suit can be easily introlled to a comfortable 80° . In a cent Big Joe booster shot the Mercury psule went to 150° air temperature ad 225° wall temperature—still no uld on the heat exchanger system. A songe rubber inner layer which had en designed to insulate against heat us discarded at this time.

Water condensed from the air is ught in a vinyl sponge and squeezed to a container. The water is a coolant tr both suit and cabin and can be led as an emergency drinking supply uile the astronaut is waiting to be triked up.

During normal flight cabin pressure



ASTRONAUT Virgil I. Grissom takes simulated flight in new pressure suit on contrifuge at Johnsville. Note straps at wrist and knees to prevent suit from dangerous "ballooning." New pressure gauge on arm provides backup for cabin equipment.

will range from 5.1 psi to 5.5 psi. The suit will always contain a little under a pound pressure because of the oxygen-cooling and respiratory system.

• Emergency—The astronaut will have two pressure gauges to warn of cabin decompression. Besides the cabin instrumentation a small pressure gauge has been added to the forearm of the suit to provide backup.

If either gauge shows too much pressure loss, the reading will trigger pressurization of the suit. The *Mercury* suit will go to about 4.6—but it can withstand four times this much pressure before bursting.

Weighing a total of 20 lbs. with helmet and shoes, the suit actually has two separate layers. The exterior layer is covered by an aluminized nylon coating provided by Minnesota Mining and Manufacturing, which is plied to the Goodrich rubber suit layer. The suit has a total of nine zippers —two at each ankle, two attaching the gloves, three on the torso and two "Slayton" zippers on the neck. The neck zippers got this distinctive appellation when astronaut "Deke" Slayton's Adam's apple tangled with the original single center zipper.

• Noise protection—the 4½-pound helmet, which will be closed during launch, re-entry and most of the trip, also serves as protection against the noise of the *Atlas* booster. Outside the capsule the noise has been measured at 145 decibels inside, 115. The helmet eliminates an additional 15-20 db.

The helmet, made of hard fiberglass, has a 1½-inch-thick layer of pyrofoam material called Lockfoam, manufactured by NOPCO. The shockabsorbent material gives slowly to prevent the astronaut's head from bouncing around in his own helmet. #

ssiles and rockets, October 31, 1960

electronics

Thermoelectric Modules Have Arrived

Developments at Diamond Ordnance have brought the devices to readiness for work in missiles and space

by William Beller

THERMOELECTRIC MODULES for electronic cooling and heating are finally here. They are ready to be designed directly into equipment.

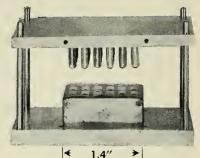
The applications are impressive. Temperature-sensitive components can be held at a constant temperature. Circuits operating under laboratory conditions can be used without re-design to meet military temperature specifications. Reliability can be increased because the number of components needed is cut down appreciably when the operating temperature range is reduced.

Recent developments at the Army's Diamond Ordnance Fuze Laboratories in Washington, D.C., have made the thermoelectric device ready for use in missile and space electronics. By printed circuit technology, the device is built cheaply, reliably and with highly predictable characteristics. By ingenious jigging, it can be made in production by untrained help.

Significantly, it can be powered by an ordinary dry cell because the necessary cascaded circuitry is printed.

DOFL physicist I r v i n g Sochard worked out the module concept and hardware under the general direction of physicist Harold Gibson.

• A forgotten theory --- Back in



BASE PLATE slides down corner jig rails into precise position for soldering 36 semiconductors to printed circuits on bottom of aluminum box.


1821, just a year after Hans Christian Oersted discovered that an electric current flowing through a wire can move an adjacent magnetic needle, Thomas Johann Seebeck made a discovery: a magnetic needle is also deflected if part of a circuit made up of two different conductors is heated. He erroneously concluded that magnetism—not current —could come from a temperature difference. This was a blunder that scientists are still bemoaning. It discouraged an early start on the thermoelectric devices.

A flurry of thermoelectric activity was seen in 1834 when French watchmaker Jean Charles Peltier noted thermal effect associated with a curre passing through a circuit of dissimil. conductors. Several years later a Ru sian demonstrated to the St. Petersbun Academy how he could use the "Peltie effect" to freeze a drop of water. Eve this demonstration led to no applicatio until the present century and the adver of the semiconductor.


• Active cooling—The Army phyicists made two important contributions. First, they were able to cascad 18 pairs of semiconductors in series thus the module's voltage is built up t practical values of 1 and 2 volt amenable to single electrochemical ceoperation. Next, they were able to mak modules of solid circuitry do th thermoelectric job,

Currently, the module is 1 cubi inch. This volume can satisfy mos electronics needs.

Larger and smaller packages can b made. Still, there are practical limits particularly for electronics uses. Fo instance, in the near future it is doubt ful that anybody will have enougl electronics to fill a module anywhen near a cubic foot. On the other hand, there is a lower limit, possibly around 1/8-cu.-in. Here, the large radiating surface of the insulation would over ride the effects of cooling and heating



CROSS-SECTION OF box and printed circuit. An anodized layer of aluminum oxide about 1 mil thick is first deposited, followed by about 0.1 mil of electroless nickel and 2 mils of copper. A Kodak photo-etching technique then brings out circuit pattern in the copper. The final step is the solder dip.



AI,O, -ELECTRICAL INSULATOR, THERMAL CONDUCTOR

CROSS-SECTION OF thermoelectric module, showing semiconductor circuit. The temperature difference exists between the aluminum box and the base plate, which are joined by N and P semiconductors. Note that these are electrically in series, but thermally in parallel. Current module volume is 1 cubic inch.

Design Charts

JPPER: Current required for various oads.

50

S

TEMP., 40

ROOM

30 FROM

MIDDLE: Power required for zero load.

OWER: Current required for zero load cept at constant temperature.

Thermoelectric devices are designed o control the temperature of microircuitry in solid-state electronics. The ooling and heating is done actively. A passive system would call for fins or or running a stud to a container or adiator.

• A misconception-If there is a roblem of simply reducing an item's emperature to ambient, a thermoelecric device is not recommended. A good heat conductor is better than a ump. Only if it is necessary to get elow ambient is the Peltier effect seful.

The exception is, of course, when recise temperature control of a small egion is needed while the ambient aries. An intriguing instance involves he crystal oscillator when used for me control. Usual practice is to put ne crystal in an oven, which is high bove ambient temperature in order to eep the temperature constant. Drawacks include a need for uninterrupted ower for the oven so that the crystal oes not cool, and a shortened crystal fe because of its elevated temperature peration.

A thermoelectric module could be evised to keep the crystal at a temperture that would be appropriately set a constant approximately equal to le average ambient. A sensor would onitor the module's temperature, and eat or cold would be added as a funcon of current flow and direction. ower failure would be only a minor sturbance.

A common error is to attempt to e the Peltier effect to cool a heat nerator-for instance, a power transtor. Analogously, if an enclosure is eated by a blast furnace, a fan will a much better cooling job than an r-conditioner.

Several hundred companies are orking on thermoelectric theory, inuding research on practical devices id material. Prominent among these e CBS Laboratories, General Electric, eneral Instrument, National Carbon, CA, Texas Instruments, Westinghouse id Whirlpool.

So far there have been no general plications of the modules. Yet the sign charts are ready, predictability of rformance is very high, and there rtainly is a need. Sochard observes at "It's up to applications groups to ake the next move."

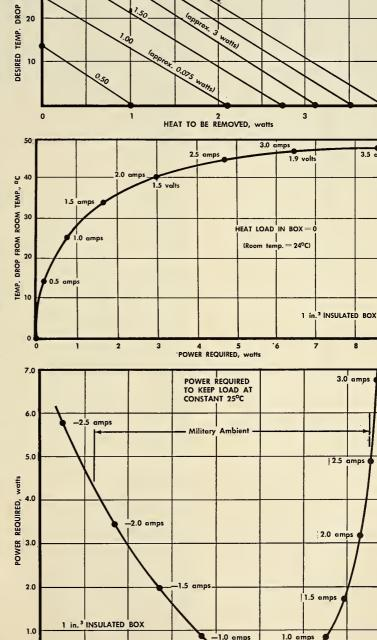
0

-80

40

-60

-20



1.0 amps

0

AMBIENT TEMP., "C

5 amps

20

40

0.5 amp

60

1 in. 3 INSULATED BOX

lissiles and rockets, October 31, 1960

80

electronics

Army Takes Wraps Off Its EETF Worl

FORT HUACHUCA, ARIZ.—The Army Signal Corps' EEIF (Electro-magnetic Environmental Test Facility) program now under way here may cost nearly \$90 million before it runs its five-year course.

The present phase of the program, instigated to solve the difficult problems of radio interference within a field army command, is directed by Pan American World Airways under an \$18.8-million, two-year contract. Major subcontractor is Bell Aerosystems Co.

At present, the Army says, the contract is "right on schedule," in terms of both time and money.

Contract award was made last March and work to establish the facility was started almost immediately. The initial project (phase I) is to study spurious radio emissions by duplicating a typical electromagnetic environment associated with a tactical unit of company size within a battle group, a battle group within a division and a division within a corps. Later, a corps within an Army will be studied in a 3-year phase II study.

A review of the program to date was included during a large-scale, threeday conference to acquaint the press and high ranking officials of the military with latest Army electronic equipment developments and techniques at this installation.

Twenty contractors who are working with the Army at the Electronic Proving Group in testing major prototype systems participated in the broad indoctrination.

This is the first time the gates of Fort Huachuca have been opened to newsmen for such a demonstration. The Signal Corps had much to show and say.

• Need for EETF shown—It has been estimated that today's field army will average 75,000 electromagnetic radiators in a 100-mile square area, said Lt. Col. Redheffer, deputy director of the EETF program. And he said the situation will worsen. Increasing power levels and greater improvements in radio receiver sensitivities can only magnify the existing interference which degrades and even interrupts communications.

The task of EETF is multiple: 1) to reveal existing incompatibilities with operational communications equipment; 2) to recommend corrective modifications; 3) to obtain data that will provide a firm basis for the design of new equipment; 4) to test new frequency assignment plans; and 5) to test new equipment and systems.

In short, the Army wants to know the degree, sources, and solution to the interference problem. It also feels that with its approach, realism is assured by including all the normal sources of unintentional radiation (vehicles, generators, etc.).

To implement its investigation Pan Am will use the Army's new IBM-709 complex at the Post's research center for analysis of test data. Mathematic models will be developed which w include propagational phenomena a equipment characteristics.

Also, standard electronic field va are being modified to simulate fic radiators. Other EETF instrumentati will permit interference detection a provide for collection of data needed develop or validate the mathematic model.

The whole program has been coc dinated with the Department of D fense and Federal Communicatio



AIR-TRANSPORTABLE TROPOSCATTER. Communications systems such as th being tested at Electronics Proving Ground, can be put into operation in 7 minute

24

DIMAZINE unsym-Dimethylhydrazine-UDMH ROCKET FUEL FACTS

The only synthetic liquid fuel used in a substantial number and variety of operational rocket programs for scientific and military purposes.

and here are some of the many reasons why:

OUTSTANDING ALL-ROUND PERFORMANCE

- Fast, reliable hypergolic ignition with most storable and highenergy oxidants
- Smooth, safe starting and shutdown transients
- Excellent combustion stability
- High resistance to liquid-phase decomposition and vapor detonation in injectors, coolant tubes
- High specific impulse:
 - 355 80/20 Fluorine/LOX
 - 344 Fluorine
 - 310 LOX
 - 290 Perchloryl Fluoride
 - 286 Nitrogen Tetroxide 282 98% Hydrogen Pero
 - 282 98% Hydrogen Peroxide280 Chlorine Trifluoride
 - 276 IRFNA

(Theoretical I_{sp} , sec-1.000/14.7 psia, optimum expansion, shifting equil.)

- Excellent efficiencies, high actual I_{sp}
- Low viscosity, good pumping and fluid-flow properties
- High heat capacity, good coolant characteristics
- Density comparable to hydrocarbon fuels

PLUS

- Outstanding storability
- Ease of handling
- Simplified equipment design and conversion from other fuels
- Extensive background of testing and operational experience
- Rapidly expandable production to meet large-scale requirements

DIMAZINE Unsym-Dimethylhydrazine-UDMH

the storable high energy fuel



FOOD MACHINERY AND CHEMICAL CORPORATION Chlor-Alkali Division

Putting Ideas to Work

General Sales Offices: 161 E. 42nd STREET, NEW YORK 17





Pilâtre de Rozier and Marquis d'Arlandes (November 21, 1783), using a Montgolfier balloon, were the first to leave the earth to test man's physiologic reactions. This experiment was the forerunner of intensive Space Medicine studies of today.

SPACE MEDICINE

There is a relatively narrow zone above the surface of the earth in which man's physiologic mechanism can function. Hence the unrelenting search by Lockheed scientists into many aspects of Space Medicine.

Engineers already have equipped man with the vehicle for space travel. Medical researchers now are investigating many factors incident to the maintenance of space life-to make possible man's flight into the depths of space. Placing man in a wholly new environment requires knowledge far beyond our current grasp of human biology. Here are some of the problems under investigation: The determination of man's reactions; the necessity of operating in a completely closed system compatible with man's physiological requirements (oxygen and carbon dioxide content, food, barometric pressure, humidity and temperature control); explosive decompression; psycho-physiological difficulties of spatial disorientation as a result of weightlessness; toxicology of metabolites and propellants; effects of cosmic, solar and nuclear ionizing radiation and protective shielding and treatment; effects on man's circulatory system from accelerative and decelerative G forces; the establishment of a thermoneutral range for man to exist through preflight, flight and reentry; regeneration of water and food.

Exploration into unknown areas such as Space Medicine, provides endless stimulation to imaginative scientists and creative engineers. Research at Lockheed's Missiles and Space Division covers the entire spectrum—from pure basic research to development work, in support of current projects. Space Medicine is but one phase of Lockheed's complete systems capability in missiles and satellites. To maintain this position of leadership calls for an extensive research and development program ranging from electrical propulsion research to advanced computer research, design and development. Typical current projects are: Man in space; oceanography; fuel cells; space station; space navigation; solid state electronics.

Engineers and Scientists: If you are experienced in work related to any of the above areas, you are invited to write: Research and Development Staff, Dept. J-29, 962 W. El Camino Real, Sunnyvale, California. U.S. citizenship or existing Department of Defense industrial security clearance required.



Systems Manager for the Navy POLARIS FBM; the Air Force AGENA Satellite in the DISCOVERER, MIDAS and SAMOS Programs

SUNNYVALE, PALO ALTO, VAN NUYS, SANTA CRUZ, SANTA MARIA, CALIFORNIA CAPE CANAVERAL, FLORIDA • HAWAII



LING VIBRATION EQUIPMENT HELPS KEARFOTT INERTIAL GUIDANCE SYSTEMS MEET THE TEST

Anything that goes into a missile has to ride out the ultimate in vibration tests. To make sure its products meet that test, the Kearfott Division of General Precision, Inc. chose Ling Vibration equipment for its own testing facility. A leader in the development and manufacture of inertial guidance systems, Kearfott supplies systems and components of various types for many major military projects—including Bomarc B, Subroc, Talos and Atlas. The Kearfott installation, one of the most modern on the eastern seaboard, was designed and engineered by Ling in cooperation with Kearfott. The system includes a 5,000 force pound shaker, power supply con-

trol console and all associated electronics for complete sine-random-complex wave testing. For information on Ling Vibration Equipment to help you to greater product reliability, write Dept. MR-7 at our Anaheim address.



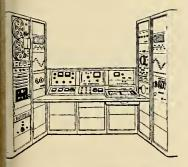
A DIVISION OF LING-TEMCO ELECTRONICS, INC. + 1515 SOUTH MANCHESTER, ANAHEIM, CALIFORNIA + 120 CROSS STREET, WINCHESTER, MASSACHUSETTS

LING ELECTRONICS

The Kearfott installation shown at the left is a standard Ling engineered system. In this case, the test lab was designed so the system operator can visually monitor not only the controls but the power supply, the shaker and the specimen during the test.

While seated at the master control console, the operator is provided with centralized readout, and all essential controls are within easy reach of his fingertips. The program can be pre-set to the desired test schedule, tape programmed or selectively switched.

Since Ling system components are rack-mounted modules, the user enjoys the advantages of a system which is customized to his specifications at the most economical cost. The user is provided with a compact vibration control center which has the flexibility to expand with future needs.



such sound and practical engineerng is common to all Ling systems ind it contributes to convenience, ase of maintenance, and installation ind operation economies.

o whatever your needs in high power lectronics—for vibration testing, coustics or sonar—rely on Ling for he most efficient system.



Commission and with cognizant state and local government agencies. Results are being made available to the other services on a continuing basis. (For additional details on the EETF program, see M/R, Feb. 15, 1960, p. 16.)

• New equipment h i g h l i g h t s---Among the vast array of new equipment shown, in dynamic or static display, were a sizeable number having missile application.

Militarized mobile computers which have been developed and will be tested at the Proving Ground will greatly aid the local field commanders.

Known as the FIELDATA family, the Army's militarized mobile computers will include a small computer for the lower echelons and the BASICPAC for more complex applications. Largest member of the family is the MOBIDIC (Mobile Digital Computer), a generalpurpose, completely transistorized computer mounted in one or more 30-foot vans.

It is planned to use this system at the army level and possibly at the corps level. A prototype of the MOBIDIC is now undergoing tests at Fort Monmouth and another is scheduled for use by the Seventh Army in Europe.

Such systems will be invaluable for fire control direction for standard artillery and for unguided missiles (*Little* John, Honest John).

For communications, a whole host of versatile systems has been developed. Two mobile tropospheric scatter communication facilities were revealed one by Collins Radio and one by Westinghouse—which permit direct multichannel transmission over distances up to 150 miles.

Geographical barriers offer no problem. M/R also learned from some of the military operators of the Collins system that from initial set-up to establishment of communications requires less than 7 minutes.

Finally, for smaller tactical radio systems, the very broadband "Log-Periodic" antenna will be used with a Quick-Erectable mast to replace combersome and heavy equipment previously used. The new antenna requires no replacement or relocation of dipoles to change frequencies; the new mast can be raised by two men (instead of the usual four) in about 1½ minutes.

Other systems offering significant advancements include:

-The PFNS (Position Fixing Navigational System) under development by Bendix-Pacific Div. The system employs four radio transmitting stations which radiate an electronic grid pattern covering the area of field army responsibility. A PFNS receiver anywhere in this grid pattern provides an operator with numerical and pictorial display of present position and past track-madegood. Service is around the clock and is accurate to better than 100 meters, according to Bendix.

-North American's Autonetics Div. displayed its "ABLE-Precise Differential Reference," an extremely accurate gyrocompass for determining True North within 30 secs. of arc. Operating time required is about 15 minutes. Simple to operate, the system permits readout through a standard transit or theodolite. Either could then be rotated through an angle to align rocket launchers, radars, or other angle-calibrated equipment.

-A pulsed-light theodolite (PLT) developed by Motorola Corp. is a recording wind-speed and direction system. Used to measure turbulence in the regions below 3000 feet which are so important for firing unguided missiles and drones, the system is automatic. Every 15 seconds a light pulse is emitted to a meteorological balloon. Reflections are recorded to measure range, azimuth angle, and elevation angle. This data is fed into a computer for conversion into wind components and eventual printout.

-First look at its new air-to-ground photo transmission system for tactical aerial reconnaissance also was permitted by the Army Signal Corp. The system will be used in high-performance drones (SD-4 and SD-5, now under development) at from 1000 to 55,000 feet altitude. Initially, it requires two minutes to complete cycle from observavation, photograph, and transmission to photo processing and readout on the ground.

Transmission time is 8 seconds per frame. The 130-lb. aerial subsystem differs from the CBS Laboratories developed Photoscan system demonstrated earlier this year (See M/R, Feb. 15, 1960, p. 18) primarily with its optical scanner.

Resolution in the new system is from 20 to 40 lines per millimeter. Camera used is the new KA-70, 70mm high-speed, high-resolution aerial system. No other details were available on this still highly classified system.

• Dollars delay production—Funds have obviously been made available for expanded research and development by the Army. One point to consider, however, when reviewing all these and other advanced systems being tested here at the Proving Grounds is that most of them will not be seen as standard issue for from 2-3 years.

Why? The same old problem the Army has been plagued with following every great war—production money. Today's cold war so far has been too "cool" to provide the impetus needed to get these much needed electronic weapons in the hands of our field soldiers.





CASTING RADIOGRAPHS reveal a given degree of shrinkage More than seven different types of defects will be X-rayed

FLAWS ARE DESIGNED into the castings by the tiny silver discs which the engineer is here arranging on the pattern board.

advanced materials

'Perfect' Defective Castings Formed

by John F. Judge

A SERIES OF defective steel castings will be poured by the American Brake Shoe Co. under a Navy contract.

The problem is that each casting must contain only one defect, and this flaw must be perfect.

The purpose of the contract is to provide the Navy with accurate reference radiographs to be included in a manual covering acceptance standards for air and missileframe castings.

The rigid radiographic standards that have guided both consumer and foundryman for years are available only for sections thicker than 0.75 in. With the recent development of improved casting techniques, light steel sections have been made stronger and more reliable, with coincident increases in missile and aircraft applications.

American Brake Shoe's Research Center will produce defective castings with wall thicknesses ranging from 0.13 to 0.75 in. Each casting will be an 8 in, by 6 in, rectangle. Alloy compositions will include 4130, 4140, 4330 or 4340, 347, 410 or 430, and 17-4PH. The specific flaws involved are inclusions, cold shuts, shrinkage, cracks, gas holes, hot tears and misruns.

Each radiograph must clearly identify the defect's shape and size. In most cases, radiographs will be made to display the flaw in several degrees of progressively increasing severity.

• Casting variables—Plates will be cast with and without taper to produce varying degrees of soundness. Risers will be varied in size and sometimes completely eliminated.

Chills will be used in certain instances and in other cases, an assortment of localized appendages will be attached to produce hot spots which will, in turn, generate changing conditions of internal shrinkage. Mold and metal temperatures will also be varied.

It is anticipated that as many as 240 castings will have to be made in order to achieve the required number of standards. Since the final size of the standard is small, it may be possible in some cases to get more than a single usable X-ray from a plate.

The specifications for the casting procedure were drawn up by the Naval Ordnance Laboratory, White Oak, Silver Spring, Md. These had to parallel the processes used in the production of operational castings.

Heats of steel will be melted in a basic lined induction furnace. FeMn and FeSi will be added following meltdown, and the heats killed with Ca-MnSi added at tap. The metal will be poured at 2900°-3150°F into ceramic molds.

Ceramic molds will be used to minimize surface defects which might be deterimental in the shooting of good radiographs.

When published, the manual will provide industry when its first standard reference for checking the quality of light steel castings. It will also act as a point of departure in the effort to improve their fabrication.

missiles and rockets, October 31, 1960

Submarine Has Big Edge over Defense

Most urgent problem is detection of quiet, deep-running subs and development of stand-off weapons for arming surface ships

by Vice Adm. Harry Sanders USN (Ret.)*

THE GREATEST IMPROVE-MENT in the submarine during World War II was the invention of the snorkel.

It largely nullified the capabilities of ASW aircraft because it permitted the submarine to cruise submerged at speeds of nearly 18 knots and also to charge its storage batteries while submerged. Aircraft radar of that time could not pick up the relatively small snorkel valve. The snorkel, because it went far to make the submersible into a true submarine, was the forerunner of the nuclear-powered submarine.

Nuclear power in itself has revolutionized naval warfare. No longer can a large modern submarine fleet be defeated by a war of attrition. There are several reasons for this.

First, because radar waves do not penetrate water, deep-running submarines cannot be detected by aircraft radar. Nevertheless, the art of sonobuoys is progressing rapidly and promises to significantly increase airborne detection capabilities.

Second, because the range of shipboard sonar detection devices is short, the chance of a surface ship getting close enough to a submarine to detect it is slight.

Third, nuclear submarines can make more speed submerged than on the surface. This submerged speed can exceed the speed of surface ships.

Lastly, nuclear submarines can remain submerged for months and can cruise in waters where no other vessel can go. The USS Sea Wolf completed a cruise during which it remained submerged for 60 days. Submarines have cruised under the polar ice, across the North Pole to Europe. The USS Triton

* Admiral Sanders is Corporate Director, ASW Engineering, Chance Vought Aircraft, Inc., and a member of MISSILES AND ROCKETS Magazine's Editorial Advisory Board. Part I of this wo-part series, a brief history of the development of submarines and ASW warfare, appeared in last week's M/R.

missiles and rockets, October 31, 1960

made a cruise around the world under water in 84 days.

On top of the revolutionary advance of nuclear propulsion is the ability of the modern submarine to fire long-range missiles fitted with atomic warheads.

Another factor that will greatly increase the capabilities of the submarine is deep submergence. When the third dimension of depth is greatly increased, the tactical problem is correspondingly made more difficult. Antisubmarine weapons must be designed that will travel faster and further under water and have enhanced guidance and target seeking capabilities.

• Surface ships vulnerable—Modern submarines have torpedoes that are faster and cover greater distances than those of World War II. At some time in the near future, submarines will have long-range missiles such as SUBROC, which can be fired submerged and which go through the air for miles.

Today, surface ships do not have stand-off weapons that can compete with these submarine weapons of the future, although *ASROC*, the new antisubmarine rocket, and DASH, the drone helicopter installed in destroyers, are steps in the attainment of this objective. Until there can be developed for surface ships a long-range detection and fire-control system together with a long-range stand-off weapon, the craft will be at an increasing disadvantage against submarines.

Second in Series

This is the second in a special series of articles intended to acquaint readers with the nature of the submarine threat, the ASW engineering problems involved, and the means or lack of means for solving them. Written by authorities in the ASW field, future articles will deal with environmental factors, s on a r, hydrodynamics, oceanography and ASW weapon systems. The excellent work of Task Force Force ALFA in the Atlantic has demonstrated that no single vehicle and no single weapon can find and kill submarines. A team effort by a task force composed of aircraft carriers, destroyers, carrier aircraft—both fixed wing and helicopters—and hunterkiller submarines is necessary to detect and destroy modern submarines.

Much work is being done to improve the equipment that this team must have. Better communications between aircraft, surface ships, and submerged submarines are necessary. Better airborne detection devices are required and these are under development. Also needed are improved antisubmarines weapons for surface ships, submarines and aircraft. Progress has been made in sonar equipment for surface ships.

The protection of Naval task forces is a problem that is well in hand; the development of advanced sonar for surface ships, sonobuoys for aircraft, and new types of weapons should be able to meet the requirements of this type of local defense.

The protection of merchant convoys is a far more difficult problem because of the large number of ASW aircraft and surface escorts required to protect the large volume of shipping—if, as in the past, local escort is to be provided.

Great interest is shown in the development of hydrofoil boats. The U.S. Navy has let a contract to Boeing Aircraft for a PCH, a hydrofoil boat of 110 tons displacement. Hydrofoil boats were constructed by the Germans during World War II. They built boats as large as 80 tons which made 45 knots. These boats were used as transports in the Mediterranean.

The Russians have one or more such craft operating on their rivers. These craft have the advantage of being smaller, very fast, and much cheaper than the large ASW ships. There are, however, difficult problems to be overcome. Before hydrofoils can be operated in heavy seas, their operating gear and the supporting structure

ACCURACY IN PRESSURE MEASUREMENT

begins with CEC's 6-201 Primary Pressure Standard

For solutions to pressure measurement problems, depend on the experience and know-how of Consolidated Electrodynamics – the only single source for all your pressure instrumentation needs. The integrated CEC line ranges from rugged transducers, readout, and other related precision equipment to primary calibration instruments.

Accuracy begins with CEC's 6-201 Primary Pressure Standard, a calibration instrument used to ensure the accuracy of pressure measurement devices.

This pneumatic dead-weight piston gage offers a resolution of better than 0.005% of reading...covers six pressure ranges from 1.5 to 500 psi, with a minimum pressure of 0.3. It assures accuracy that is conservatively rated at 0.015% of full scale in pressure ranges to 150 psi and at 0.025% of full scale in pressure ranges of 150 to 500 psi.

The 6-201 is a true primary standard that utilizes mass, length and time for its references. Its accuracy depends only upon the dimensional accuracy of its component parts. Write for Bulletin CEC 1581-X31 for detailed specifications.

> For complete information on CEC pressure instrumentation and pressure measurement devices, write today for Bulletin CEC 1308-X21.



CONSOLIDATED ELECTRODYNAMICS / pasadena, california

must be rigorously designed to resi the severe stresses.

• Basic research needed—Th scientific problems associated with th development of antisubmarine warfau are perhaps the most difficult in th whole area of defense. Electromagnet microwaves will not travel under wate therefore, radar cannot help us to fin submarines in the vast volume of th world's oceans, the area of which cover 71% of the surface of the world.

Sound, on which we depend s much to detect submarines, trave through the water in strange and some times unpredictable ways; it is reflecte and refracted by the boundaries c layers of water of different temper: ture, salinity, and specific gravity. Thu: sonar equipment mounted in the hull of surface ships has difficulty in pene trating the thermocline-the boundar between the surface layer of warr water and the colder water beneath This thermocline varies from 150 t 400 feet below the surface, so that sut marines can hide below it. There ar also problems of cavitation whic cause rapidly moving underwate vehicles to generate so much self-nois that it is difficult to devise sonar equip ment to listen through the noise.

To make matters harder, we ar dealing with an environment abou which we know very little. As some one recently put it, we know mor about the back side of the moon that we do about the bottom of the ocean We certainly know far more abou outer space than we do about our own inner space, the ocean.

Congress, the Navy and the scien tific community are all aware of ou lack of knowledge of the ocean en vironment and recent appropriation have given the science of oceanograph; a push forward. But it will be many years before we accumulate the in formation we need.

• Future of ASW—The most ur gent problem is the detection of quiet deep-running submarines. Certainly there will be impressive development in underwater acoustics. Very prob ably there will be progress in device employing electromagnetic wave pheno mena, and infrared.

Advanced types of sonobuoy which will provide early detection and tracking of submarines are probable New types of sonar devices installed on the ocean floor will be develope and they promise to be effective.

ASW weapons, particularly missile launched from surface vessels, sut marines and aircraft will be greatly im proved in range and accuracy. Jet o hydroduct-propelled underwater mis siles of high speed will be developed.

Communications between subma rines in the depths of the ocean an

Circle No. 8 on Subscriber Service Card.

ircraft will be improved; and, unanned underwater vehicles, nuclearropelled and controlled electronically r programed in advance are a possiility for searching and patrol.

Developments such as these, toether with the continued improveient of what we have, can reduce the resent formidable advantages of the uclear-powered, ballistic-missile-firing ubmarine.

Part 2 of a 2-part series. Part 1 appeared Oct. 24)

First U.S. Measurement nstitute Set up in D.C.

An Institute of Measurement Scince-the first in this country-will be stablished at George Washington Uniersity in Washington, D.C. Dr. Martin Mason, dean of the G.

W. School of Engineering, said that he Institute will be a major factor in elping the U.S. overcome Soviet sueriority in the science of measurement which has contributed greatly to Rusia's missile and space achievements.

In comparing U.S. and Russian ccomplishments in this field (metrolgy) the Bureau of Standards pointed ut that in 1956 the Soviets claimed hey could make calibrations of temerature measuring devices up to 000°C; their five-year plan called for xtending this competence to 12,000° y 1960. By contrast, in 1956 the U.S. lureau of Standards had reasonably atisfactory means for providing temerature calibrations of up to only 800°.

Today, NBS calibrations can be hade only up to 4200°C-or about ne-third of Soviet capabilities.

Electronics and space industries, hich feel the "measurement pinch" nost acutely, have offered equipment, noney and their own employes for stuents in support of an academic center or metrology.

Dr. A. G. McNish, chief of the BS Metrology Division, said that there as been nothing like the proposed cenr before in the field of scientific measrement. "The very security of our ation and the future vigor of science, dustry and commerce in America all epend on it.'

First classes at the Institute will art next February as part of G. W.'s gular curriculum.

Founding of the Measurement Initute resulted from informal discusons among members of industry, the ureau of Standards, and George Washgton University, according to Dean ason. He said that The Martin Co. ovided an initial fund of \$10,000 hich made the center possible.

VERSATILITY IN PRESSURE MEASUREMENT

with CEC's advanced line of precise sensing devices

From the only single source for all your pressure instrumentation needs... three new sensing devices that are typical of CEC advancements designed to solve problems in measurement and control applications:

4-332 MINIATURE PRECISION PRESSURE BALANCE

Less sensitive to acceleration and vibration . . . more stable than larger pressure balances-that's the record of this miniature device that's easier to use in wind tunnel pressure measurement and control applications. This device can be held in your hand . . . measures a scant $4'' \ge 3'' \ge 2\frac{1}{2}''$. CEC also offers pressure balances in high speed and standard models. For complete information, write for Bulletin CEC 1547-X8.



4-326 STRAIN GAGE PRESSURE TRANSDUCER

In such demanding applications as rocket test stands, this small but rugged transducer measures high-frequency gage or absolute pressures to 10,000 psi. It stands up to severe acoustical noise...maintains low acceleration response... is extremely stable at 1,000 g's at temperatures from $-320^{\circ}F$ to +300°F. The 4-326 is just one of 13 types of CEC transducers. For details on this finest achievement in strain gage transducers, write for Bulletin CEC 1620-X14.

4-380A LOW PRESSURE POTENTIOMETER

Put this pot to work in your toughest environment-it takes 25 g, 2 KC vibra-tions for hours, with negligible change in calibration. The 4-380A covers a pressure range of ± 1 psi to 100 psi. When operated over most pressure ranges at -65° F to $+200^{\circ}$ F, it shows a temperature effect of less than 1%. Choose from absolute, gage and differ-ential models. CEC high pressure pots are also available. For specifications, write for Bulletin CEC 1604-X32.



Circle No. 9 on Subscriber Service Card.

CONSOLIDATED ELECTRODYNAMICS / pasadena, california A SUBSIDIARY OF Bell & Howell . FINER PRODUCTS THROUGH IMAGINATION

ASW engineering

'Argus Island' Soon to be In Operation

The Navy's "Argus Island" experimental test facility off the coast of Bermuda soon will be in full operation. For the first time it will be possible to make continuous oceanographic measurements which are completely free from coastal effects.

A complete research complex has been installed on the "Texas Tower" type artificial island to study physical and acoustical measurements of the ocean.

Secondary duties for the future will be the testing of underwater detection equipment for the Navy and for marine biology experiments.

The \$1.25-million island is secured by four huge columns that spread outward slightly from the tower and extend 260 feet to the ocean floor. The columns are implanted in Plantagenet Bank, 30 miles off the southwest coast of Bermuda. (Because of its nearness to A r g u s B a n k—meaning "watchful guardian"—it was tagged with the



somewhat simpler and more appropriate title.)

The main platform rises some 67 feet above mean water level. The twolevel deckhouse is $85 \times 85 \times 24$ ft. high. The upper deck carries a 15-ton crane and has space for helicopter landings.

The research program will be carried out by Columbia University's Hudson Laboratories for the Office of Naval Research. Technical personnel for or eration and maintenance will be fur nished under subcontract by Land-Ai Inc., of Chicago.

British oceanographic scientists hav expressed interest in the project an probably will send research groups t the Island in the near future. Othe European scientists have been invite to make use of this particularly valu able facility for studies of their own.

mergers and expansions

LEACH CORP. has bought a twostory, 48,000-sq.-ft. building from the U.S. Relay Co., now liquidated.

BARRY CONTROLS INC. of Watertown, Mass., and The Wright Line of Worcester, Mass., have merged and will be known as Barry Wright Corp. Stock will be exchanged at the rate of one share of Barry Wright stock for each share of either Barry or Wright stock held.

AVCO CORP.'s Research and Advanced Development Division in Wilmington, Mass., has formed a new Industrial Products Subdivision. The subdivision will market products primarily in the areas of high-temperature technology and environmental simulation. Robert A. Hawkins has been appointed Director of Products in addition to his post as Manager of the Quality and Reliability Department.

OLAER PRODUCTS, INC., established earlier this year, has opened a Fluid Power Service Center in Westbury, N.Y.

A. O. SMITH CORP. will build a \$2-million advanced research center at Middleton, Wis., near Madison. Advanced research activities are scheduled to begin in the new facility by the middle of 1961.

C-E-I-R of Arlington, Va., and Engleman & Co. of Washington, D.C., have completed contract arrangements for an economic merger. The Engleman facilities in Washington will be moved to Arlington, and Capt. Christian Engleman, USN (Ret.) will join C-E-I-R as vice president. The merger is C-E-I-R's second in the past three months. In July a merger was effected with General Analysis Corp. of Los Angeles.

FILTRONICS CORP. has been formed in Chicago for the purpose of providing filters to designers of modern communications equipment. Evangelos Argoudelis, the firm's vice president and director of engineering, and Theodore Stamatix, project engineer, were both formerly with Motorola's applied research department.

VERTOL DIVISION of Boeing Airplane Company will build a \$2million engineering research and test facility on a 15-acre tract next to its present flight test facilities at Philadelphia.

missiles and rockets, October 31, 1960

t sci Je V

elec eing

eòpa I edi

n NSUP Nat N

Receive your personal copy of missiles and rockets every week

Examine this copy of Missiles and Rockets, The Missile/Space Weekly. You will quickly see why M/R is relied upon by subscribers for fast-breaking news stories and complete technical editorial coverage of missile electronics, propulsion, advanced materials, ASW and ground support equipment. If you are not now a regular subscriber, it will pay you to have your personal copies of M/R delivered regularly to your home, office, or laboratory on a weekly subscription basis.

FILL OUT AND DETACH CARD BELOW

3 YEARS \$10

SUBSCRIPTION TO

R	missiles and rockets ONE YEARS \$8.00 ONE YEAR \$5.00
	and the second se
IPTIONS THESE SSUES:	Please indicate Rates shown obove are for U.S., Passessians, Canado and Postal Unian Nation your principal Other countries: Three years \$26 Twa years \$18 One year \$10 field of work : Send bill loter Check enclased Purchose arder attached
ronics	Missile frames NAME Power plants TITLE OR POSITION
Pragress	Support systems Street Address Components
ce D	Consultants, R&D CITYZONESTATE
port	operations COMPANY NAME Propellants DIVISION
aterials	Metals, Materials Subscriptions ore limited ta those in the missile/space indu- tries or in related oreas. Please fill out this card completely Additional pastage is required if mailed outside the U.S.A

ENTER MY

NEW

These missile engineers already know the value of **missiles and rockets** ...

"It keeps me up to date on new developments. All the information is condensed ond you do not have ta wade through a thousand pages to get a nickel's worth of information."

-Project Manager, Consulting Engineers

"I like the mogazine. It is different; it covers everything in as few words os possible." —Engineer, R & D, Missiles, Radar Communications

"I wont to keep up with the industry in which I am engaged. This publication contains information that I do not get elsewhere."

-Analytical Engineer, Rocket Equipment

 FIRST CLASS

 Permit No. 2455-R

 WASHINGTON, D.C.

 BUSINESS REPLY MAIL

 No Postage Stamp Necessary if Mailed in the United Stotes

 POSTAGE WILL BE PAID BY

 DISTAGE STATE OF CONTROL CONT

Bid Revised

West Coast LH² Plant Put off Year by NASA

Target date for beginning operation of NASA's big new liquid hydrogen plant on the West Coast is being postponed a year.

In an amendment to its invitation to bidders, NASA moved the operational date from June 1, 1961, to June 1, 1962. West Coast requirements in the meantime will be supplied by truck and rail transport from Air Force Plant No. 74 at West Palm Beach, Fla., operated by Air Products Inc.

Opening date for bids on the new hydrogen supply was postponed a week, from Nov. 16 to Nov. 23.

Increased requirements for liquid hydrogen on the West Coast result from the award to Rocketdyne Division, North American Aviation, of a contract to develop a 200,000-lb.-thrust liquid hydrogen-LOX engine to power the second and possibly an eventual third stage of later versions of *Saturn*. Also, Douglas Aircraft Co. is developing a smaller second stage, which later will be an upper stage.

• LOX for Centaur—NASA's present requirements in the West—for the *Centaur* development work at Convair and for the Project *Rover* nuclear rocket work at Los Alamos—are being met by a medium-sized plant opened by the Linde Co. at Torrance, Calif., last summer.

From July 1961 until May 1962, the contractor will be required to deliver 2,976,000 lbs. of liquid to the West Coast. More than half will go to Los Angeles, with smaller amounts consigned to Sacramento, San Diego and Mercury, Nev.

The revised bid request dropped any requirement for the contractor to concern himself with supply on the East Coast. He is merely to act as a transportation service delivering liquid produced at West Palm Beach wherever NASA desires.

On completion of the West Coast plant, the contractor must supply minimums of 600,000 lbs. a month in June-August, 1962, 800,000 lbs. a month in September-December, 1962, and 1,234,-000 lbs. a month and 3,700,000 lbs. a quarter during the calendar years 1963-66.

NASA requires that 1/28 of the total requirement must be delivered daily. Thus, production capacity of the new plant would have to be at least 44,000 lbs. a day, about two-thirds the total of 67,000 lbs. daily capacity of the Papa and Mama Bear installations at West Palm Beach. Linde says its Torrance capacity is 13,000 lbs. a day. # Martin Pershing, U. S. Army's mightiest, most mobile selective range missile, holds a test record of consecutive successes unparalleled in the history of Cape Canaveral.

MARTIN

Modifications Raise Polaris' Range

A-2's second-stage case will be made of Spiralloy and chances are good that the wound glass filament will be used for both stages in future models.

SUNNYVALE, CALIF.—The Navy has let contracts for production of a longer range *Polaris* fleet ballistic missile, with major revisions in the initial A-1 version.

The new model FBM, designated A-2, will have a longer first stage, a slightly shortened second stage, and improved propellants in both stages. Second-stage motor casing will be fabricated of Spiralloy. The overall effect of the changes will be to increase the 1200-nautical-mile range of the A-1 to 1500 nautical miles.

Incorporating improvements based on data gained from the *Minuteman* program, the second stage will be made by Hercules Powder Co. under a \$17million letter contract awarded by Lockheed Missiles and Space Division. LMSD received a Navy contract for \$181 million to speed development of the longer range model. Aerojet-General Corp. will build the first stage for the A-2, as it has been doing on the A-1.

Polaris second-stage propellant will be almost identical to the Minuteman third-stage propellant, with slight modifications. The case will be of Spiralloy, a continuously wound glass filament impregnated with an epoxy resin, now used in Minuteman, and will be fabricated in the same manner. (See M/R, October 17, p. 36.)

Propellant will be a modified double base type, with combustion temperature over 6000°F, and an extremely high specific impulse. Mass ratio is understood to be greatly improved over the previous version; this, combined with the improved propellant and lighter case, is expected to aid performance considerably in the important secondstage phase of powered flight.

• Labor of Hercules—The second stage was developed at the Allegany Ballistic Laboratory, operated for the Navy by Hercules. It will be produced at Hercules' Bacchus, Utah, works, which expects to add some 500 employes.

Production of the A-2 second stage will begin within a few weeks. Contract negotiations will probably be completed by Nov. 1. Award of the contract reportedly was greatly influenced by the performance of Hercules' third-stage *Minuteman* motor.

The first stage, now being tested by Aerojet at its Sacramento Solid Rocket Plant, has a steel case, and is powered by an improved propellant. Aerojet points out that it did not have a production contract for an improvement on the second stage, but developed one for



Minuteman Nozzles Pass Test

SECOND-STAGE MOTOR for Minuteman is fired in full-duration hold-down test in Aerojet-General's Solid Rocket Plant at Sacramento. Highlight was successful operation of movable nozzles.

potential use in reaching the require 1500-nautical-mile range. The Navy ha not officially designated the Aerojet cas as a backup for the Hercules effort, bu it is expected to do so.

Werner R. Kirchner, Senior Div sion Manager of the *Polaris* project a Aerojet, said the award of the A-2 sec ond-stage contract to Hercules will nc cause a reduction in the work force i the company's *Polaris* program.

• Setbacks for titanium—Aerojet i known to have developed a high-per formance titanium case for the third stage *Minuteman* which eventually los out to the Spiralloy case. It is likely the the firm's second-stage *Polaris* A-2 cas is also titanium.

Titanium's defeat by Spiralloy i two such significant applications, wher extreme performance is required of very lightweight case, may indicate trend that will lead to non-metalli motor cases in a great many rocke motors for future vehicles, especiall since there are no practical limits on th size of the Spiralloy case.

There's also a definite possibilit that the cases for both stages of *Polar*. rocket motors may be fabricated of material such as Spiralloy—if the Nav seriously pursues the goal of a 3400 nautical-mile missile, as predicted b some highly placed sources. So fa however, no production contracts hav been let on an A-3 version of th *Polaris*.

• Much is unchanged—Overall de sign of the A-2 FBM is essentially th same, with the major changes applie mostly to propulsion. Stage length case materials and propellants hav been modified; but guidance, thrust ver tor control technique (jetavators), an other subsystems are basically un changed.

The length of the launch tube in the FBM submarines had been greater tha required for the A-1 series of *Polari* A margin of several feet was availab for lengthened missiles. There are contradictory reports as to whether or not the overall effect of the stage-lengt

alterations on the A-2 takes up this marginal space.

The award to LMSD of the \$181 million for R&D in Fiscal 1961 brings o \$608 million the funds awarded Lockheed since 1956 for research and levelopment on the FBM program. Adlitionally, the Navy has awarded LMSD \$490 million (as of July 1) for producion of flight test vehicles and initial orders for tactical missiles and associted hardware. Another \$5.5 million was received for miscellaneous support ervices.

Contracts during Fiscal 1961 for perational missiles and flight test veiicles to implement the long-range deelopment program are not yet finalzed, but are expected to be "substanial."

Lockheed says the program accelertion has chopped three years from the riginal schedule laid out for the FBM. Voout 80 flight tests and thousands of round tests have been conducted durng the program.

AT&T Awaits FCC Okay or Satellite Experiment


Several months' delay in the start of vork on the first commercial communiations satellite seems likely while the 'ederal Communications Commission ecides whether to grant permission.

The American Telephone & Teleraph Co. applied on Oct. 21 for the ight to use the frequency bands 6425-525 megacycles and 6775-6875 megaycles to make an experimental launchig within a year. However, the FCC is xpected to conduct a lengthy investigaon before deciding on the application.

There probably will be hearings. In ddition to its request for the two 00mc bands, AT&T asked the commison to set aside the remaining 300mc andwidth of the 6425-6925 megacycle 2gion for satellite communications.

In the first experiment, AT&T plans eversible one-way television transmison, alternatively with a series of teleione, telegraph and data transmission speriments. For later launchings, simtaneous two-way television transmisons and communications experiments re planned. The 500mc bandwidth ould provide for the simultaneous exriments.

Some Washington observers thought possible that the FCC might, after instigation, grant permission for the re-year experiment without a hearing. nder such an arrangement, the comission then would hold a hearing on serving the additional 300mc bandidth requested for future experiments. The latter hearing might also be comned with an investigation the commison already has scheduled for next arch of long-term needs for space mmunications.



issiles and rockets, October 31, 1960

Cluster Seen for Big Solid Booster

Aerojet may draw on AF Project 3059 experience to develop design for NASA vehicle weighing 7 million lbs.

SACRAMENTO, CALIF.—No scientific breakthroughs are required for development of solid rocket motors developing thrusts in the neighborhood of 20 million pounds, according to officials of Aerojet-General Corp.

NASA last week named Aerojet one of three companies to receive preliminary design contracts for solid boosters of up to seven million pounds gross weight, with thrusts of two to three times that weight (M/R, Oct. 24, p. 17).

Karl Klager, manager of Aerojet's Solid Propellant Development Division, says a likely approach to such a vehicle would be one with seven clustered engines, each approximately 100 feet long by 120 inches diameter.

• Engines segmented—In this design, Aerojet would draw heavily on experience with its huge Project 3059 solid segmented rocket now being developed under a \$4 million Air Force contract.

First static test firing of this rocket is scheduled for next year.

Although no scientific breakthroughs are required, a number of advances in state of art will be designed into the seven million pound gross weight vehicle. These include:

-The use of more energetic oxidizers, fuels and binders to increase propellant performance.


-The reduction of insulation by employing propellant as an insulator.

-The design of unique steering valves to bleed gases into nozzle for steering.

-The use of advanced material such as plastic binders.

"The system is directed toward material development," according to Klager. He reports glass, for example, is considered to have great hope for the future. These developments may result in solid rocket engine with mass fraction of 97.5% compared to today's 85 and 90%.

"What we are trying to do in the next few years is demonstrate we can build really large segmented rockets,"



1970 VINTAGE SOLID motor in Aerojet's forecast will have mass fraction of 97. Steering is controlled by novel gas bleed from chamber to vector nozzle exhaust.

the Aerojet official states. Klager believes replacement of liquid boosters like *Saturn* by solids could be accomplished close to the present timetable set by NASA for *Saturn*.

• Test facilities modified—Aerojet's program on Project 3059 is expected to lead to large solid rocket well over one million pounds thrust. The company is at present modifying its horizontal solid test facilities to handle rockets this size, with 1.5-million pounds thrust as limit. Since the size can continue to be increased by the addition of segments, the future usefulness of test facilities here is limited.

"We now are getting into propellant quantities that require another site," admits Dan W. Tenebaum, Aerojet's Test Division manager.

It is quite likely Aerojet will shift to a water-based site for testing solid engines of larger size. E. R. Roberts, asst. manager of A-G's Solid Rocket Plant, says NASA's decision to study giant solid boosters with multi-million pounds thrust could substantially reduce the cost of space exploration.

"The most productive and inexpensive vehicle for space exploration is one which combines low cost, large thrust, solid fuel boosters with highly efficient liquid propellant upper stages," he says.

Kiwi A3 Checks out Fine Under a Full Power Runup

NEVADA TEST SITE—The third to in the *Rover* program was term "highly successful" here after the 1 minute full-power minute run of Kiv A3, four days after the original scheduled date. The test, probably k in the Kiwi-A series, was held up d to very bad weather conditions at t test site.

The reactor, six feet tall and abc as broad, had an external appearan similar to that of its predecessors, b a re-designed fuel core. Kiwi-A-Prir had spewed out a cloud of sparks pr sumed to be fuel elements during full-power run.

The series consisted of three 1 actors, Kiwi-A, Kiwi-A-Prime, and F wi-A3. The joint effort was under rection of the Atomic Energy Co mission and the National Aeronaut and Space Administration.

The fission reactor used uraniu fuel (U235) to heat high-pressure gi eous oxygen to thousands of degrees seconds. Future tests will utilize liqu hydrogen, as will the flyable rocket.

Tests of the Kiwi-B series, expect to begin in late 1961, will be the fi to use the liquid hydrogen.

ordiner Outlines GE's Prive into Advanced Areas

General Electric is rapidly developg ventures in five new fields of adanced technology, Ralph J. Cordiner, hairman of the Board, has disclosed.

They are: 1) power generation from uclear sources and other new sources,) jet engines for commercial aircraft ad stationary gas turbines for industry ad utilities, 3) space vehicle and reted activities, 4) specialized and allurpose computers, and 5) industrial ectronic projects directed toward utomation.

Cordiner cited a reorientation in the company from traditional apparais and consumer goods to products of hore advanced technologies. A quarter f the company's total business, or ver one billion dollars, is in the field f electronics.

Net sales for the first nine months mounted to \$3 billion, down 3% from he same period last year. Earnings ere down 11%, to \$169 million. Third uarter totals were: Sales down 4% to 1 billion, earnings down 20% from he same period last year to \$57.5 hillion. Back orders total 12% more han the same time last year.

"The total electrical industry is perating at not much more than half apacity," Cordiner said.

This reflects both expanded capailities of major producers and the enance of so many new competitors in is field. Early development costs of ew ventures, such as GE's, contribute b lower earnings.

all Building NASA's olar Watch Satellite


Ball Bros., Boulder, Colo., is buildig a solar observation satellite for aunching in the first quarter of 1961.

Deputy Administrator Hugh L. Dryen of the National Aeronautics and pace Administration said recently the atellite, weighing about 350 lbs., will e launched by a *Thor-Delta* vehicle to a nearly circular orbit with an ltitude of 300 miles.

The satellite, called Orbiting Solar Ibservatory (OSO), will make spectrohotometric studies of the sun's ultraiolet and X-ray radiation, in addition some secondary experiments.

The OSO consists of two sections. he base section is of large diameter Dryden did not specify exactly) and 0 to 16 in. thick, with extended arms o form a gyroscope wheel for spin tabilization. The upper section, halfisc shaped, will carry solar cells to harge the nickel-cadmium batteries.

The spin axis of the base will be riented perpendicular to the line joinig the satellite and the sun.



____names in the news_____



HARTMAN



COLLIER



NAWALINSKI

Dr. Lawton M. Hartman: Appointed associate director of research-operations at Phileo Corp. Prior to joining the firm's Technical Systems Planning Group in 1958, he was associated with atomic energy and ICBM programs at General Electric.

Bernard J. Warren: Former general manager of Altee Corp's Applied Dynamics Division, named manager of development engineering.

John F. Hinchey: Elected director of quality control for Pacific Semiconductors, Inc. Was formerly with the Electrodata Division of the Burroughs Corp.

Leonard Sternfield and Dr. Richard B. Dow: Join the engineering staff of The Martin Co.'s Baltimore division. Sternfield, formerly working in flight mechanics research for NASA, is chief of the flight dynamics section. Dr. Dow, who formerly participated in scientific research for the Air Force ARDC, is principal engineer of systems criteria.

Emo D. Porro: Arnoux Corp. vice president-marketing, named vice president, Operations. He will continue marketing activities.

Raymond E. Wiech, Jr. and Robert F. Strauss: Elected president and vice president, respectively, of the recently founded Astrosystems, Inc. Both were formerly affiliated with Thiokol Chemical Corp.'s Reaction Motors Division.

Sheldon Newburger: Named director of Adler Electronics, Inc.'s Operations Division. Prior to joining the firm in 1958, he was chief mechanical engineer for Otis Elevator Co.'s Electronic Division.

Thomas E. Nawalinski: Former chief applications engineer, named manager of sales promotion and advertising for Non-Linear Systems, Inc. Prior to joining the firm in 1956 he headed the *Atlas* missile autopilot test equipment group for Convair-Astronautics.

Dr. Richard W. Damon: Joins Microwave Associates, Inc. as director of a research and development group on microwave solid-state control devices. Was formerly a research physicist with General Electric Co.'s Research Laboratory in Schenectady.

Arthur E. Hartung: Joins Elion Instruments, Inc. as manager, Product Engineering Dept. Was formerly manager of RCA's Special Projects Unit of the Radar Advanced Project Development Dept.

George Zissis (Ph.D) and Gwynn Suits (Ph.D.): Both of The University of Michigan's Willow R u n Laboratories, appointed to the government's newly-formed Technical Advisory Group for Ballistic Missile Defense. Dr. Zissis is head of The Ballistic Missile Radiation Analysis Center and Dr. Suits is head of the WRL Infrared Laboratory.

Dr. Donald W. Collier: Former president of the Thomas A. Edison Research Laboratory Division of McGraw-Edison Co., joins the Borg-Warner Corp. as vice president-research.

Col. Richard K. Jacobson: Appointed director of information for the Air Research and Development Command, replacing Col. William S. (Pug) Evans, now assistant director of information, Office of the Secretary of the Air Force.

Daniel S. Schwartz and Aaron Waldman: Join Gulton Industries, Inc. as senior research physicist, Research and Development Division, and supervisor of the Instrumentation Division's Electromechanical Group, respectively. Both were formerly senior project engineers with the Kearfott Division of General Precision, Inc.

Herbert E. Weyrauch: Appointed sales manager of Electronics Control Div., Flo-Tronics, Inc. He will also assume all national marketing activities.

Robert C. Main: Joins Sperry Products Co., a division of Howe Sound Co., as manager of engineering, a newly-created position. Previous post: American Machine & Foundry, where he was responsible for the design of the *Terrier* guidance system.

---contracts-

NASA

- Nacimco Products, Inc., San Diego, for cryc genic precision measurement instrument Amount not disclosed.
- \$6,000,000-Chance Vought Aircraft Co Dallas, prime contractor for the Scou launch vehicle system.
- \$404,000—Lockheed Nuclear Products, Atlanta for a low-power reactor to be used fc critical experiments at Plum Broo facility.
- \$372,716—Compudyne Corp., Hatboro, Pa., fc services and materials for an integrate automatic tunnel control system.

\$225,000—Bivins and Caldwell, High Point N.C., for services and materials used fo repair and/or recalibration of instru ments.

MISCELLANEOUS

- \$4,400,000—Avco Corp.'s Lycoming Div., fo production of additional missile rocke chambers.
- \$105,200—Airite Div., of The Electrada Corp. for titanium pressure vessels to be used in missile programs.

NAVY

- General Dynamics Corp.'s Convair Div., Sar Diego, for design of a real time computation system for the Pacific Missile Range. Amount not disclosed.
- \$181,000,000—Lockheed Missiles and Space Div, Sunnyvale, Calif., for research and development of long-range *Polaris* missiles.
- \$32,500,000—General Dynamics Corp.'s Convair Div., Pomòna, for production of Terrier and Tartar guidance and control groups and other components.
 \$26,800,000—The Johns Hopkins University
- \$26,800,000—The Johns Hopkins University Applied Physics Laboratory, Silver Spring Md., for continued R&D in the fleet Bumble Bee guided missile program.
- \$9,294,465—General Electric Co., Washington D.C. for submarine propulsion systems.
- \$4,000,000—Sperry Gyroscope Co., Great Neck, N.Y., for the "key" navigational systems in five new *Polaris* missile-launching submarines.
- \$3.689,534—Aircraft Armaments, Inc. Cockeysville, Md., to design, develop and fabricate submarine ASW training facility, Pearl Harbor.
- \$1,000,000—Specialty Electronics Development Corp., Syosset, N.Y., for phosphate glass radiation dosimeters and antenna multicouplers. (Two contracts).
- \$110,598—The Martin Co., Baltimore, for hydrofoll craft structural study program.
- \$73,466—Minneapolis-Honeywell Regulator Co., Hopkins, Minn., to design and fabricate Redeye simulator.
- \$50,000—American Research and Mfg. Corp., Rockville, Md., for design of wind tunnel and hydrodynamic models.

AIR FORCE

- \$1,527,933—General Electric Co., Syracuse, N.Y., for services for onsite operation and maintenance of the AN/FPS-17 radar systems.
- \$1,527,000—General Electric Co.'s Heavy Milltary Electronics Dept., for operation and maintenance of radar sets overseas.
- \$524,000—Federal Electric Corp., Paramus Industrial Park, N.J., for non-personal services for phase-out activities from operation and maintenance of White Alice System in Alaska,
- \$233,000—The Martin Co., Orlando, for *GAM* 83 guidance equipment for installation in F-105D aircraft.
- \$182,656-United Shoe Machlnery Corp.'s Research Div., Advanced Development and Systems Dept., for design, development and manufacture of scoring systems for an advanced rocket-powered target.

missiles and rockets, October 31, 1960

ARMY

amilton Standard's Electronics, for the study and development of electron beam welding of electrical connections for micro-assemblies. Amount not disclosed. ,130,009—Sperry Utah Engineering Div., Sperry Rand Corp., Huntsville, Ala., for continued research and development of the Sergeant missile system.

425,380—The Martin Co., Orlando, for replenishment spare parts, research and development, ground support equipment, launchers, and engineering services on the *LaCrosse* weapon system. (Six contracts).

.350,000—Aerojet-General Corp., Sacramento, for rocket motors for the *Hawk* missile system.

22,032—Douglas Aircraft Co., Inc., Santa Monica, for Nike-Hercules booster fin shipping kit and shipping containers.

14,000-Nassau Construction Co., Inc., Woodside, N.Y., for improved Nike-Hercules control systems, schedule 1, various sites in New York.

100,061—The Martin Co., Orlando, for modification of GFE vans to LaCrosse system and procurement of Lacrosse range safety ground stations.

287,737—Western Electric Co., Inc., N.Y. for Nike replenishment spare parts. (Five contracts).

50,413—Douglas Aircraft Co., Inc. Santa Monica, for Nike replenishment spare parts.

31,000-The Martin Co., Orlando, for Pershing weapons system.

expansions

AUTONETICS, INC. has estabshed a Quality, Reliability and Standrds technical division at Downey, alif. Robert E. Moore, who has been ith North American Aviation for five ears, will head the division.

SYLVANIA ELECTRIC PROD-JCTS INC., subsidiary of General elephone and Electronics Corp., has roken ground on a new electron tube search development center at Emorium, Pa. The 6500-sq.-ft. addition o the refractory metals processing plant t the Chemical and Metallurgical Diision will be completed late this year.


VANADIUM-ALLOYS STEEL CO. as organized a Cast-to-Shape Products ept. to meet the requirements of merican industry for tool and special eel castings.

MARQUARDT CORP.'s Cooper evelopment Division will move from lonrovia, Calif., to Van Nuys, locaon of Marquardt's Power Systems roup. The move is expected to prode greater depth and scope to Coop-'s operations by access to the larger cilities.

KOLLSMAN INSTRUMENT ORP. has formed a Research Division undertake basic and applied research lated to advanced tracking, computg, communications, control, instruentation and display systems. Dr. rthur S. Robinson has been appointed rector of research. Navy and Air Force Bullpup/A.F. GAM-83 has been called by the Navy "the world's most reliable guided missile." It is so test-free it can be handled as an ordinary round of ammunition.

MARTIN

products and processes-



High-Pressure, High-Flow Pump

The Cosmodyne Corp. is manufacturing a high-pressure, high-flow cryogenic pump, which delivers up to 20 gpm (equivalent to 120,000 std. cu. ft./hr. of nitrogen gas) at pressures up to 15,000 psi.

The unit is a 5-cylinder, fixed displacement pump, with pistons driven by one-piece push rods in contact with a rotating, axial swash plate.

The lubricated drive end of the pump operates at ambient tempera-

Air Bleeder Valve

An air bleeder valve for hydraulic circuits has been developed by The Lenz Co. The valve is designed to be installed at the highest point in the hydraulic circuit, the point at which air accumulates.

The Lenz Bleeder Valve is of compact, functional design with only two metal parts. No packings are employed. The valves are available in range of popular sizes in cadmium plated steel, and in stainless steel on special order.

Circle No. 226 on Subscriber Service Card.

Electronic Soldering Flux

A mildly activated resin type flux called the Fusion RU series has been developed by Fusion Engineering. The flux has been tested neutral both before and after soldering making it acceptable for electrical and electronic work where non-conductive, non-corrosive flux residues are required. tures, thus eliminating lubricant freezing. The cryogenic section, where the pumping of the liquefied gas occurs, contains the pistons, cylinders, and valves, and operates free of any lubrication. The intermediate section provides a thermal barrier to separate the cryogenic and ambient ends of the pump together with housing seals which prevent lubricant contact with the cryogenic fluid.

Circle No. 225 on Subscriber Service Card.

A wide range of metals are easily wet by the flux. Included metals are mild steel, brass, copper, tin, lead, cadmium, and silver plate.

Circle No. 227 on Subscriber Service Card.

Full Vision Digital Clock

Pennwood Numechron Co. has developed a direct reading full vision in line digital clock.

Some of the features of this clock are: digits that can be reset individually



by independent front panel reset con trols, large 5/8 in, digits on the 1 hour clock and 5/16 in. digits on th 24 hour clock and calibrated rotatin visual 1 RPM seconds wheel. Cloc movement built to withstand shock c 2000 lbs./in.

Circle No. 228 on Subscriber Service Card,

Squeeze Action Valve

Airmatic Valve, Inc. has available Tube-O-Matic valve (R) in whic squeeze action automatically control the flow of air, oil, chemicals and even grinding slurries, without the use o poppets or spools. There are no metal to-metal contacts and no metal-to rubber seals.

When the valve is open, suppl pressure through the inlet port force an elastic rubber sleeve against th tube, forcing the media to flow aroun the inlet plug and through the outle port.

To close the valve, pilot pressure i applied between the inside diameter o the tube and the outer periphery of th rubber sleeve. This collapses the sleev over the rounded ends of the inlet an outlet end plugs, sealing off the suppl pressure. The only action is the flexin of the sleeve.

Circle No. 229 on Subscriber Service Card.

Radiation Measurement

An expansion of its radiation mon toring products and services has bee announced by Allied Research Asso ciates, Inc. Plastic scintillators are nov available in three types having pea emissions at 4200, 4350 angstroms Fluors of special chemical compositio or emission spectra are prepared o request.

Scintillators are now produced i many dimensions with considerable emphasis on special configurations. Cy inders can be manufactured up to 4 in. in diameter and in various length slabs to maximum dimensions of 3 f and in thickness ranging from ¹/₄ ir to 1 ft.

Circle No. 230 on Subscriber Service Card.

Swivel Joints Series

A series of swivel joints designe for use in servicing fluid systems available from Consolidated Contro Corp.

The joints permit turning of rigi and semi-rigid lines carrying such fluic as nitrogen gas, petroleum fuels, hy draulic oils, helium gas, lithium chlo ide, and cryogenic liquids.

missiles and rockets, October 31, 196

Low swivel torques, ranging from 16 lb.-in. for a $\frac{1}{4}$ -in. swivel to 240 b.-in. for a 2-in. liquid oxygen joint, re maintained through an ambient emperature range from -420° to 275° vith adequate safeguards against momentary exposure to the heat of missile dame spill-over.

Circle No. 231 on Subscriber Service Card.

Viton Compound Developed

Haveg Industries, Inc., Taunton Division, has developed a new Viton compound based on duPont's Viton B polyner. The compound is approved under MIL Spec 25897C covering high temprature, oil and fuel resistant elastomers. Designated as Haveg Grade 16075, it was especially formulated to provide superior compression set resistance under severe operating conditions.

Circle No. 232 on Subscriber Service Card

Parametric Amplifier

A V-8350 parametric amplifier providing a wide instantaneous bandwidth of 35 to 40 megacycles, low overall noise figure of 2.0 db. and stable gain of 20 db is available from Varian Associates.



The V-8350 uses two wideband variable reactance up-converters for simultaneous amplification and frequency conversion of a signal and its associated ource of local oscillator power.

By pumping both converters from he same source of X-band power, the F frequency stability is maintained ven with variations in pump frequency or phase.

Circle No. 233 on Subscriber Service Card.

Iexible Printed Circuits

Continental-Diamond Fibre Corp. us available copper-clad unsupported refion and single-ply glass fabric Tefon grades for flexible printed circuit pplications.

CDF has designated its copper-clad nsupported Teflon grades as DI-CLAD T-1. It is available in widths up to 8 in. lengths up to 42 in., and base hicknesses 0.003 in. to 0.060 in. Circle No. 234 on Subscriber Service Card.

Circle No. 234 on Subscriber Service Card,

issiles and rockets, October 31, 1960

The Cape Canaveral test record of Martin's Titan ICBM is, according to the Air Force, ''the best success ratio to date'' in USAF missile programs.

/ A FIT

Propellant Briefs from Callery Chemical Company

Diborane: Fuel for Rockets, Ramjets, Turbojets—Diborane (B_2H_6) is available in development quantities on a commercial basis and will be produced in tonnage quantities as the basic building block for pentaborane at the Callery-operated, government-owned Muskogee, Oklahoma plant.

Development quantities of up to four pounds are shipped from Callery, Pa. Insulating techniques used for shipment and storage insure maximum stability.

Write for technical bulletin C-202 and handling bulletin C-201.

Triethylborane: Effective Igniter and Fuel—Triethylborane $(C_2H_5)_3B$ is a fuel for ramjets and is used as an igniter for rocket and turbojet engines.

Write for TEB technical bulletin C-310, and TEB handling bulletin C-311.

Nitronium Perchlorate: (NO_2CIO_4) a solid oxidizer, is proving useful in various rocket system applications. Not shock sensitive when pure.

Write for bulletin C-1200.

Pentaborane (B $_{0}$ **H** $_{0}$ **): New Fuel for Air Force**—Potential of pentaborane as a fuel is illustrated by its high heat of combustion of 29,000 Btu/lb. and its high specific impulse. T. O. Dobbins in WADC TR 59-757 reports the following shifting equilibrium impulses for pentaborane:

Oxidizer	Isp 1000/14.7 Psia.	Isp 1000/.2 Psia.
OF_2	367	466
\mathbf{F}_{2}	360	460
O_2	327	421
NF_3	326	413
H_2O_2	316	399
ClO ₃ F	306	391
N_2O_4	306	390

Write for bulletin—Pentaborane C-3100.

For information or technical service: write Defense Products Dept., Callery Chemical Company, P.O. Box 11145, Pittsburgh 37, Pa. TWX Evans City, Pa. 136 • Phone Evans City 3510





Benjamin S. Yaffe Product Manager Fuels and Propellants Callery Chemical Company Callery, Pennsylvania

Circle No. 10 on Subscriber Service Card,

new literature

FUSION WELDING — Sciaky Bros Inc., has published a pictorial report c their developments in highly preciss fully automatic fusion welding equipment. Features include actual applica tions where subject equipment has bee in use for the past two years in Nort American Aviation's B-70 Program Raytheon's "Hawk" processing, as wel as others. Equipment descriptions ar also contained.

Circle No. 200 on Subscriber Service Card.

MAGNET WIRES—A 50-page catalog covering General Electric's complet line of magnet wires has just been issued by the company's Wire and Cable Dept. One feature of WC-8285 covers such types of wire (according to insulation) as Formex, Alkenex, poly urethane, cotton, nylon, Teflon, glass fiber, Dacron glass, asbestos, self-bond ing, solderable, and others which are combinations of these.

Circle No. 201 on Subscriber Service Card.

VARIABLE INCREMENT COMPUT-ERS—An 8-page bulletin on GEVIC— General Electric's variable incrementdigital computer, is available from General Electric Co. It describes what GEVIC is, how it operates, how it is applied to high-performance weapon control; guidance and navigation application in air and space vehicles, missiles, and portable surface-based equipment.

Circle No. 202 on Subscriber Service Card.

GAS TURBINE ECONOMICS—The economics of gas turbine power generation for U.S. Defense sites and for commercial applications are discussed in new Bulletin 202, just issued by Clark Bros. Co. A comparative analysis of gas turbine, steam, and diesel generating plants is made which points up the unusual economic advantages of the gas turbine plant, for both stationary and mobile installations. Major factors such as installed cost, fuel, operating cost and the time value of money are thoroughly reviewed with the help of charts and graphs.

Circle No. 203 on Subscriber Service Card.

TEMPERATURE PROBES — Catalog No. 66030, containing illustrations, specifications and descriptive material on precise platinum temperature transducers (probes) is available from Rosemont Engineering Co. Thirty-six different aerodynamic, immersion and surface temperature types are catalogued.

Circle No. 204 on Subscriber Service Card.

missiles and rockets, October 31, 1960



INSTANT FLIGHT

Varied stresses of programmed flight will soon be duplicated at ground-level. A \$10 million static test facility, designed by Vitro for the U.S. Air Force, will shortly begin operations at Wright-Patterson. Here, major components will be subjected to programmed aero-dynamic heating and dynamic loading of supersonic flight. In eleven major Vitro projects, the precise simulation of unusual environment was vital; twenty-one Vitro projects required design of nuclear containment. This is Vitro know-how.



Why 17 Companies paid 50% above the original cost for a used IDEAL TEST TABLE?

We know from the virtual Who's Who in Industry that makes up our customer list, that our test tables have been highly regarded for a decade or more. Particularly in and around air line overhaul facilities and by airframe and missile manufacturers. Yet, it made us as perplexed as a pickpocket in a nudist colony when we learned that a volume distributor listed some 8 year old tables of ours in his catalog at 50% above what spanking new ones are selling for. And he sold 17.

Sure the old tables worked fine, but at that price they should have been as popular as raisins with legs.

If you are interested in the finest in azimuth rock and tilt test tables with the tilt angle of your choice, *call us*. Several rates and several speeds in both bench and floor models available.

Only one thing, though. We refuse to sell them for more than the reasonable list price. Immediate delivery. Write for free catalog.



Model 1411—Roll-Pitch-Yaw Test Table 0° to 15° from horizontal, 6 cycles per minute (standard), automatic reversing of direction of motion can be set from one to twelve cycles; table motion symetrical. For testing all Cyro-Directional instruments, and limbering up runs on Gyro-Horizon indicators and for Automatic Pilot Control units.



Circle No. 11 on Subscriber Service Card.

Readers Respond

(Continued from page 12)

peded willy-nilly and want to duplicate the same thing. Let's tell the whiskers "Go ahead and explore the moon, or Venus or Mars. If you find a new and liveable planet we hope you *all* go out there. It will solve most of the world's problems. Meanwhile we are going to stay home and utilize the funds we'd have to throw away on this "outer space race" for bolstering our conventional military forces to maintain the strongest possible position here on the home planet."

I feel certain that a bill of comparative costs—Russia's costs versus our costs in the "outer space race" field—would be a shocker. General Trudeau once stated that the cost of the modern tank to Russia is the equivalent of 2000 pairs of shoes, whereas our cost for the same item is equivalent to 10,000 pairs of shoes. How much greater the ratio must be in these monstrous missiles swarming with highpaid personnel!

I view the "outer space race" as a potential gambit on the part of our chess-playing enemy designed to weaken us on this planet and featuring effects in the military, economic and psychological fields. After all, the doctrine of Lenin is explicit in calling for control of this world, not Venus or Mars, etc. Every billion dollars we throw away trying to go to the moon is a debit against the fixed amounts available to us for keeping our conventional military surface forces strong. The Army, Navy, Marine Corps and Air Force are each doing without many things they know they should have to be truly superior; therefore they could use saved funds to the very real advantage of our country. Our government has held the line on inflation by spending within its income and this has been the foundation of our strength. But it means a limit to available funds. Let's not let our enemies stampede us into throwing these hard-earned dollars into space needlessly. We must use them with great care down here on the surface of the planet the Communists swear they are going to conquer.

> (Name withheld on request) Monterey, Calif.

For More Direction

The opinions which I put forth below are strictly my own and do not necessarily represent the opinions of my present employer, Rocketdyne.

Of greatest importance, in my opinion, is the re-establishment of the decisionmaking machinery in the United States Government. This should come from the Executive Department and should be directed by the President.

The key items in your proposals are: clear-cut directions, courage, and conviction to support these directions even in the face of criticism which by necessity will be apparent when large numbers of people are involved.

Looking at your proposed space program, I feel that you have picked rather

isolated projects which in themselves co tradict the primary goal that you we after; namely, the establishment of t strategic programs in space. I would li to cite the example of the X-1 Aircr which was successfully flown supersor for the first time in 1947. Howev as of this date we do not have a sup sonic long range striking force in op ation. Now, there is a big step betwee an isolated space supremacy accompliment and an operational space striki ing force, which I can envision con be modelled somewhat after our press SAC Air Force. I feel that any timetal should stress the operational date of su a force. If we follow this approach will then have the capability to acco plish specific space missions for politi and prestige purposes which the Russia have so ably exploited in the past. Will then not be faced with having to pend on single space shots in the expe mental stages which will never guaran technical accomplishment and politi supremacy.

Another item I would like to co ment on is the subject of defense fu ing. It is obvious that this country cam afford to develop weapon systems in areas that all people might conceive be needed. The decision-making proc of the Executive Department should strengthened to encourage the lower ec lons of the Government to concentrate areas where we have the most capabil maximum technical advance within shortest period of time. In other wor the way to a successful fiscal policy an organized and concentrated direct of effort.

It becomes inevitably necessary to the incentive method back into the fense business. It may well be that a nuber of Government agencies and industiorganizations presently engaged in the fense business may fall by the waysi but if we are to survive we should business only with those industries a agencies which will give us the most fective weapon system for our doll: and develop and accomplish a given t within the time span specified.

Proposals, as you mentioned, are c troversial and can include many m goals than you put forth in your 2nd p posal. However, a service is being r dered to your readers and my perso opinion is that editorials of this nat are constructive and helpful.

> Richard F. Gompe Edwards AFB, Cal

Stressing Sea Bases

I would like to present my own vi on what I think is a sound approach guaranteeing our survival. We must troduce a program of expediency in reg to production emphasis of our weay system programs. Such a program we put all the production effort on those i tems having the best chance of surv in the event of sustained warfare; and i tems which do not offer the chance long-term survival even after many mo of war would be cancelled as being n ginal in potential value. The except

missiles and rockets, October 31, 19

46

General Electric Silicone Rubber finds dozens of uses in missile systems. How many more will prove vital?

eneral Electric silicone rubber has the thermal toughness" to stand up under he searing heat of rocket blast-off or posible atomic attack. Add very good elecrical properties and excellent resistance o aging, weathering, moisture, flame, zone and corona and you can easily see hy silicone rubber is now being used in irtually every U.S. missile and space ehicle.

Since both space technology and silione rubber are relatively new, General lectric believes there are many more reas not yet explored where silicone rubers can help keep a missile functionally eliable and combat-ready. To help de-igners in their evaluation work, we list ere the principal properties and appli-ations of G-E silicone rubber.



TV LIQUID SILICONE RUBBER - One of ne most versatile materials developed in ecent years, RTV is a liquid rubber that ires at room temperatures. Like all silione rubber, it remains flexible over a ide temperature range and is virtually geless. Since it comes in a wide range of iscosities, it can be poured, sprayed, ipped, painted or applied with a pres-ire gun or spatula. It bonds tightly to etal when a primer is used. When not rimed, you can readily remove RTV and en reapply more. You can impregnate ghtly wound coils with RTV or form ctions several inches thick.

You can control cure time from two minutes to 24 hours. These are RTV's typical properties: Viscos

Specif Solids Shrink Heat F

Ozone Electric

ity	from 120 poises (very pourable) to
	12,000 poises (paste)
ic Gravity	1.2 to 1.5
Content	100%
age	0.2%
Resistance	from — 90°F ta
	600°F, and as
	thermal insulation,
	in 5500°F flame
	for minutes
Resistance	Comparable to Mica
cal Properties	See last table

Applications-RTV is used as a high temperature structural sealant in missiles, satellites and space vehicles. It is used to pot and encapsulate electronic compo-nents and assemblies for electrical and heat insulation and for protecting delicate components from physical damage. It is commonly used as an impregnating insulation in transformer coils, to pot and hold cable in raceways and to pot cable breakouts. You can make flexible molds with RTV and hence make accurate, duplicate castings from originals. RTV is an excellent thermal barrier

and as such is applied on and around missile nozzles. Tests show RTV's resistance to flame temperatures as high as 5500°F for several minutes. RTV also functions as a flexible ablative material and is used around probe holes, along raceways, and between stages and structural joints on the missile skin.



HEAT CURED SILICONE RUBBER PARTS -Silicone rubber gaskets, port seals, O-rings, shock mounts and other mechanical parts are not only used on missiles but have wide application in ground support equipment. For instance, missile silo doors use silicone rubber seals that will stand up to outside weathering, ozone and abuse for years and which will also resist the heat of missile launching and nuclear attack. Silicone rubber also resists brief exposure to cryogenic materials.

Silicone rubber has long-lasting temperature resistance from -150°F to 600°F, with excellent electrical, weathering, ozone, corona, radiation and nonaging properties at these temperatures. High tensile strength and low compression set are also within its range of desirable properties:

Tensile Strength, psi Elongation, %

800-1500 100-600

Hardness Durometer (Shore A) Compression Set, % Tear Resistonce lb/in **Radiation Resistance** Electrical Properties

10-80 40-200 1 x 10⁸ roentgens See table below

25-80



WIRE AND CABLE INSULATION long term reliability of silicone rubber when operating in high ambient temperatures and when current over-loads cause the conductor to approach 500°F is an important feature of silicone insulation. In an 1800°F flame, specially constructed silicone rubber insulated cables will continue to insulate for hours, forming a non-conductive ash that gives off no toxic fumes. And short term reliability is obtained even when silicone rubber is exposed momentarily to a direct flame of 5500°F.

Because of this excellent heat resistance, more current can be carried than in conventional cable (or smaller cable can be used). Other features: best compression set of all elastomers at temperature extremes, so that silicone rubber wire and cable does not deform under clamps; high ozone, corona, radiation and weather resistance, low moisture absorption, flexi-bility down to -100°C. These are the typical properties:

typical properties.	
Volume Resistivity	1015-101
Dielectric Strength,	600-650
volts/mil	
Dielectric Constant,	3.0
60 cps	1
Power Factor	.001000
Radiation Resistonce	1 x 10 ⁸ ro
Physical properties	Similar to

۱ 0010-.0050

015-1016

x 10⁸ roentgens Similar to table above.

Applications-Wiring harness made of silicone rubber insulation is often found throughout missiles. Cable offers added reliability for use in various places throughout the launch complex below ground from power plant to silos. All combat vessels built for the U.S. Navy during the last ten years, including fleet ballistic missile submarines and the new nuclear-powered cruiser and aircraft carrier, have silicone rubber insulated cable installations in all fixed wireways. In every case, silicone rubber is chosen because it is virtually non-aging, stands up to intense heat better than any other flexible insulating material, and continues to operate even when subjected to fire.

There are many more places where G-E silicone rubbers' inherent properties can be vital in missiles, satellites and space vehicles. For further data, call your nearest G-E sales office or write Section 01033, Silicone Products Department, General Electric Company, Waterford, New York.



Readers Respond

would be those cases involving stop-gap systems designed to be immediately available for a short time, until high-survivalprobability systems can be made operational.

I would propose the following modifications to your nine-point proposal:

Under Point 4:

Establish military commands on the basis of function—namely "Strategic Forces" and "Internal Security Forces." There is no need for any others. The strategic forces would include in their command all Naval forces, the elements of SAC and TAC, the Marine Corps, and Army elements which now consist of STRAC, the airborne and the special forces units such as the Rangers and the so-called "Special Forces."

These "Strategic Forces" would be adapted to a mobile base concept, these mobile bases would consist primarily of ships and submarines, which would be capable of acting as bases for the strategic forces for a year or more without coming into port. This idea is not as farfetched as it sounds. I cite as examples the Little America operation in the Antarctic and the long duration of whaling ship voyages, even in times far past. Naturally, ships would not be able to do all of it, and mobile land bases would have to be worked out, using off-the-road vehicles and the railway systems of North America. In the event of brush-fire wars.

"one step beyond

the strategic forces would serve the functions of tactical forces.

The "Internal Security Forces" would be charged with the serious responsibility of preserving the internal security of the U.S. and her citizens against all enemy action, including sabotage. These duties would include: setting up detachments of Army troops around all population centers to organize the defense of our cities against invasion and to assist and direct the evacuation of civilians, the care of wounded, the control of damage after an enemy attack. In addition, the internal security forces would man the radar systems, antimissile systems and other weapon systems or devices which would be needed to counter enemy attacks on our homeland itself.

Under Point 5, I feel that spending should be directed as follows:

a) Place the *Polaris* missiles and submarine production systems on a crash, 24-hours-per-day, seven-days-per-week basis. Air Force claims to the contrary notwithstanding, this is the first system that can deliver us invulnerable missile-launching capability and high reliability in any sort of quantity.

b) Place the new tactical bomber on the same sort of crash program. In addition, develop the new longer-range, short field bomber as a shipboard aircraft so that it can be integrated into our shifting carrier—air bases at sea.

c) Place the new weapons and equipment for our ground troops on a crash production program similar in nature to

//

THE

PRESENT TECHNOLOGY

If interested and qualified, please forward your resume to Mr. J.E. Goode, Assistant Chief Engineer, P. O. Box 748M, Fort Worth, Texas.

CONVAIR / FORT WORTH

In preparing for the challenge of aero/space in the 1960's, Convair/Fort Worth is expanding in the field of sensors, guidance and control, reconnaissance techniques, data processing, and electronic systems. We are looking for imaginative and creative specialists capable of evolving advanced concepts and techniques both analytically and in the laboratory.



A Division of GENERAL DYNAMICS

Polaris; however, heavy tanks should r be produced.

d) Accelerate the B-70 developme and produce a small number of them soon as possible. Do not place this pla in volume production unless it can given a short, dirt field capability w; runways under 5000 ft.

e) Greatly accelerate Dyna-Soar a develop it with an eye towards a weap system which in *final form* can be *launch* and *recovered* by highly mobile system at sea.

f) Initiate a highly accelerated pr gram to launch and recover satellites frc sea-going systems.

g) Cancel the *Minuteman* weapon stem, for the same basic reasons that t SM-62 *Navaho* was cancelled—name that by the time it's ready a superior stem will be operational.

h) Place the production of hunt killer submarines on a crash progra These subs are vitally needed to prote *Polaris*, screen our carriers, and tra enemy subs which would launch missi against our country.

i) Start working out railway-bor airfields. Such a system will augment c carriers and be the means of maintaini and launching our new intercontinen tactical bomber and possibly an STC B-70 with lift-fans from short strips 1: out at railside.

j) Place the Navy's new Missileer a craft on an accelerated program.

k) Greatly accelerate all antisubmari warfare R&D—and the production systems.

1) Augment our manned aircraft n bile base capability with either more c riers or a submarine launch-and-recor system. Either of such systems would built around the new tactical bomber, T sub idea is not far-fetched—the Frer had a plane-carrying sub prior to Wo War II, and the Navy has launched a planes such as the Regulus from subs.

m) If railways could be the means preserving the life of a missile or pla then they should be able to preserve lives of our citizens. Accordingly, pl: should be made to use railways to c perse our citizens in event of war.

n) Largely reduce and taper off efforts with the liquid-fuel *Titan* and *Au* missiles. No new starts on bases should made. These systems for one reason another are dragging their feet, and th launchers are ultimately vulnerable, 1 as the *Minuteman's*.

o) Develop a super-*Polaris* to repl the big-warhead, land-launched liq rockets.

As a last word, I would like to that carriers and other surface vessels have a good chance of survival provithey do not approach the proximity the enemy's land mass until his defer have been considerably reduced by mis bombardment, and also provided that t hide from the enemy's subs or are able be well defended by the antisubman systems.

Strategy which is based on harde bases will not work.

George B. Willi: Cincinnati

E's Defense Magazine

Your excellent "Modest Proposal" to Ir. Nixon and Mr. Kennedy states emnatically that "the people of the United ates desperately need to know where ley stand, where they are going. More an anything they need to have objecves." In short, there must be greater ablic understanding of U.S. defense ot only in regard to space matters but in gard to all defense questions.

With this assertion we could not agree ore completely. The purpose in General lectric's founding of its own magazine, he General Electric Defense Quarterly, precisely to further this objective of eater understanding of U.S. defense atters, with the belief that defense uderstanding is a wholly non-partisan fair. The magazine's current issue, pubhed this month, has as its theme "Public inderstanding and U.S. Defense."

> J. B. Stroup, Defense Business Information News Bureau General Electric Co. Schenectady, N.Y.

iscal Balance First

As a rebuttal to your open letter to e Presidential Candidates, let me make e following points:

1. The present administration has not nored the existence of a Space Race th the Soviet Bloc. Rather, under this ministration we have made substantial ides forward in the field of ICBM's and BM's. Although we do not have the ectacular successes exploited so well by viet propaganda, our results with Atlas, haris and Titan are not minor advances the Space Race.

2. You encourage increasing the ICBM, *laris* and B-70 efforts to a maximum gree with utter disregard for budget ellings. Not only is this bad business, t history is replete with accounts of litarily strong, fiscally weak nations have gone down to ruin. I agree at we must continue to spend as much possible to keep us in the Space Race, t let's not encourage this sort of thing the expense of other governmental miniments such as welfare, education, the accendancy at the expense of a ficit economy.

3. I wholeheartedly concur with Item yof your proposal, which recommends meamlining of defense regulations. This a field in which I feel we can gain in phomy as well as effectiveness.

Finally, it is good to feel that we in residual field are important to our vernment and to the ways of advancing ence and peace. I agree with you comstely on that comment. But we cannot get that we are only a part of the earn" and that, as "Captain," the presitit must be aware of, and balance, all factors in order to win the more imrational delogical race between comnism and free democracy.

> O. R. Cutler Salt Lake City

when and where

OCTOBER

- IRE, AIEE, ISA 13th Annual Conference on Electrical Techniques in Medicine and Biology, Sheraton-Park Hotel, Washington, D.C., Oct. 31-Nov. 2.
- 1960 Fall Radio Meeting, sponsored by Electronics Industries Association, Engineering Dept. and IRE Professional Groups, Hotel Syracuse, Syracuse, Oct. 31-Nov. 2.

NOVEMBER

- Conference on Electrostatic Propulsion, ARS and U.S. Naval Postgraduate School, Monterey, Calif., Nov. 3-4.
- Government Contracting Course, NDEI, sponsored by NSIA and Harbridge House, Inc., Dayton, Nov. 7-18.
- First National Die Casting Exposition and Congress, Society of Die Casting Engineers, Detroit Artillery Armory, Detroit, Nov. 8-11.
- National Convention, National Aeronautics Association, Indio, Calif., Nov. 14-16.
- Sixth Annual Conference on Magnetism and Magnetic Materials, sponsored by: AIEE, American Institute of Physics, ONR, Institute of Radio Engineers, American Institute of Mechanical Engineers, New Yorker Hotel, New York City, Nov. 14-17.
- IRE Mid-American Electronic Convention, (MAECON), Hotel Muehlebach, Kansas City Mo., Nov. 14-16.

M/R BUSINESS OFFICES

- Washington 5, D.C.—1001 Vermont Avenue, NW; 5Terling 3-5400 Walton E. Brown, Advertising Sales Manager
- New York 17, N.Y.—20 East 46 Street; YUkon 6-3900 Paul B. Kinney, Eastern Advertising
- Paul B. Kinney, Eastern Advertising Manager Paul N. Anderson
 - Raymond G. Quirk
- Los Angeles, California—8929 Wilshire Blvd.; OLeander 5-9161 James W. Claar, Western Advertising Manager Charles R. Martz, Jr.
- Detrolt 2, Michigan—412 Flsher Build-Ing; TRInity 5-2555 Kenneth J. Wells
- Chicago 2, Illinois—139 N. Clark 5t.; Central 6-5804 R. Lenn Franke
- Dallas 24, Texas—202 Wynnewood Professional Building John L. Hathaway
- Mlami, Florida—208 Almerla Ave., Coral Gables Richard D. Hager
- London, W.I., England—28 Bruton Street; Grosvenor 8356 Norall and Hart
- Geneva, Switzerland—10 Rue Grenus; Geneva 321044

Paris, France—11 Rue Condorcet; TRU 15-39

Agency—Ketchum, MacLeod & Grove, Inc. Chlor-Alkali Div.—Food Ma-

Advertisers' Index

44

Callery Chemical Co.

- chinery & Chemical Corp. 25 Agency—James J. McMahon, Adv.
- Convair/Fort Worth, A Div. of General Dynamics 48 Agency—Glenn Adv., Inc.
- Grand Central Rocket Co. . . 3 Agency—Jakobsen Adv. Agency, Inc.
- Ideal Aerosmith Co., Div. of Royal Industries 46 Agency—Boccard, Dunshee & Jacobsen, Inc.
- Ling Electronics, Inc.28, 29 Agency—MacManus, John & Adams, Inc.
- Lockheed Aircraft Corp., Missile & Space Div. 51 Agency—Foote, Cone & Belding
- Lockheed Aircraft Corp., Missile & Space Div. ... 26, 27 Agency—Hal Stebbins, Inc.
- Marquardt Corp., The8, 9 Agency—Grant Adv., Inc.
- Martin Co. 35, 37, 39, 41, 43 Agency—Ketchum, MacLeod & Grove, Inc.
- Radio Corp. of America, Astro Electronic Products Div. . . 18 Agency—Al Paul Lefton Co., Inc.
- Vitro Engineering Co., A Div. of Vitro Corp. of America 45 Agency—Sam J. Gallay Adv.
- Westinghouse Electric Corp., Defense Products Agency—Ketchum, MacLeod & Grove, Inc.
- Wiggins, E. B., Oil Tool Co., Inc. 52 Agency—Allen, Dorsey & Hatfield, Inc.

siles and rockets, October 31, 1960

6

editorial . . .

Nixon Drops Party Line on Space

VICE PRESIDENT NIXON'S reply to the MISSILES AND ROCKETS open letter to both candidates, asking that they declare their stands on the defense and space issue, is notable in that on two major points of the issue he differs sharply from the Eisenhower-Administration line.

It is also notable in that it marks the first time Candidate Nixon has made known publicly and clearly his feelings and opinions on the U.S. defense and space exploration posture *vis-a-vis* that of the Soviet Union.

In replying to Point One of our nine-point proposal to gain parity or better with the Russians in defense and space, Mr. Nixon said:

"The Eisenhower Administration long ago recognized we were in a strategic space race with Russia. Today we are ahead."

On Point Three, proposing that the United States must insure "freedom of space" before we can guarantee "space for peaceful purposes," the Vice President declared:

"Freedom of space, like freedom of the seas, is essential to the progress of mankind. Our military forces must have the mission and the necessary strength to defend freedom of space."

Actually, the Eisenhower Administration, to our knowledge, has never recognized that we are in a strategic space race with Russia. It has never admitted we are in any kind of a space race with Russia.

In fact, the Administration has on several occasions gone out of its way to deny or refute such a suggestion. On several occasions, it has declared that we are not in a race in order to explain why our achievements, while greater in quantity than the Russians, are of lower strategic quality. On Point Three the Administration has frequently brushed off lightly the suggestion that the military services had a right or a need to be in space. Publicly, at least, the fact that freedom of space may not come from wishful thinking has not-been recognized.

As recently as Sept. 22, in his address to the United Nations, Mr. Eisenhower proposed that space, like the continent of Antarctica, be declared "off limits" to military preparations.

The key word there, perhaps, is "preparations." We suggest that we are already prepared to defend the freedom of Antarctica should it be threatened. We are not, but we must be, equally prepared to defend the freedom of space should it be threatened.

W E ARE GLAD to record Mr. Nixon's stand on these two points—as on the others in the nine-point proposal. We are glad to be the medium to bring his views into the open, as we previously published the views of Senator Kennedy.

We doubt that the public fully understands the vital implications of the competition with Russia in the defense and space areas. Or understands that the two—defense and space—are rapidly becoming one and the same, and that the outcome of this competition may decide our survival, both as individuals and as a nation.

It may be that the complexity of the issue has prevented more complete debate. Certainly it is not that the issue lacks importance. Nor do the views of the candidates, as we have presented them.

Clarke Newlon

TO SPACE **AND BACK!**

America's Agena is first orbiting satellite to send a capsule back from space

On August 11 a Lockheed-built Agena atellite gave America a monumental 'first" in the race to conquer space. With perfect timing, it dropped its payload nto a recovery area near Hawaii.

This brilliant feat, verifying the recovry technique. could not have been accomplished without the spadework ulready done by earlier Agenas in the Discoverer program of the U.S. Air Force. The Agena was first to be put on predetermined orbit, a nearly circular rbit, and the difficult polar orbit; first o be commanded. monitored, and naneuvered on orbit; first to stabilize tself at an exact angle to earth; first to ject a recovery capsule. But the Disoverer program's most important chievement has been to provide the Air orce with a tested satellite for its vital Midas and Samos programs.

A larger, more powerful version, the Agena B, will be used in the satellite, unar, and deep-space programs of the National Aeronautics and Space Adminstration for several years.





After first-stage Thor booster dronned away, Agena satellite's own rocket engine ignited and



After the vebicle's retro-rocket (see main illustra-tion) had slowed it to a safe re-entry speed, a para-ute lowered the 300-pound capsule to recovery area.



As soon as it reached its orbit, the Agena satellite 2. As soon as it reached its orbit, the rights sectors swung itself around 180°, so that it sped tail first on its 18,000 mph, 94-minute journey around the world.



3. During the Agena's 17th pass around the outlin, iming device triggered gas jets that tilted its nose downward to a 60° angle for ejection of re-entry vehicle. During the Agena's 17th pass around the earth, a



Agenas are made at "Satellite Center, U.S.A." - headquarters of Lockheed's Missiles & Space Division at Sun-5. Agenas are made at "Satellite Center, U.S.A." – neadquarters of Lockneed s infisites a Opace Driven at Data nyvale, California. Lockheed is prime contractor for the Discoverer program. Subcontractors are the General Electric Co. (recovery capsule), Bell Aircraft Corp. (Agena engine), and Douglas Aircraft Co. (Thor booster).



MISSILES & SPACE DIVISION . SUNNYVALE, PALO ALTO, SANTA CRUZ, VAN NUYS, CALIFORNIA

Polaris blasts off... and 126 electrical contacts break instantly and positively without disconnect friction. The roaring bird is now hydrodynamically clean, the airborne half of the connector integral with the <u>missile skin.</u> Creating this unique underwater electrical umbilical for Lockheed proved one of the toughest connector problems on record. Wiggins engineers solved it with a

unique 'shear action' disconnect coupling, which breaks 126 electrical contacts and two fluid electronic cooling lines. At launch, the connector slides from the missile in a positive, smooth separation. Have you a connector problem? Wiggins can solve it — frequently with off-the-shelf products or existing engineered and tooled designs. Wiggins connectors are good for your system, whether electronic or fluid. Choose from miniature, cryogenic, electrical, high-

The state which the state of th



GGINS E. B. WIGGINS OIL TOOL CO., 3424 E. Olympic Blvd., L. A. 23, WIGGINS OFFICES ARE IN: Atlanta, MEIrose 6-Boston, NEptune 1-1290; Chicago, Hillitop 5-1 Dayton, BAldwin 8-3372; Dallas, EMerson 1-San Diego, ACademy 3-1552; San Francisco, EM 8-4924; Syracuse, Oldfield 2-2061; Wichita, AM 7-0563 IN NEW YORK CITY AREA: Eatontown, Liberty 2-2674; Westport, Conn., CApitol 7-611 EXPORT: New York, N. Y.: WHitehall 4-4370