F.L. Milliams

## REPORT TO THE NATIONAL ADVISORY COMMITTEE FOR AERONAUTICS

SPECIAL COMMITTEE ON SPACE TECHNOLOGY Dulampio ling

6.0.11652

# a national integrated missile and space vehicle development program

GROUP 3

Downgraded at 12 year intervals; not automatically declassified

Вy

THE WORKING GROUP ON VEHICULAR PROGRAM

18 July 1958



No 24 Copy



#### REPORT

TO

### THE NATIONAL ADVISORY COMMITTEE

#### FOR AERONAUTICS

## SPECIAL COMMITTEE ON SPACE TECHNOLOGY

## A NATIONAL INTEGRATED MISSILE AND

SPACE VEHICLE DEVELOPMENT PROGRAM

This document contains information affecting the national defense of the United States within the meaning of the Espionage Law, Title 18, U.S.C., Sections 793 and 794, as amended. The transmission or revelation of its contents in any manner to an unauthorized person is prohibited by law.

By

#### The Working Group on Vehicular Program

GROUP 3

Downgraded at 12 year intervals; not automatically declassified

This document consists of pages No of copies, Series A

18 July 1958



#### ABSTRACT

This report, the third in a series of reports by the Working Group on Vehicular Program to the NACA Special Committee on Space Technology, outlines a plan for a national integrated missile and space vehicle development program.

In the introduction to the report, the overall economy of United States space flight is discussed, and a chronological listing of milestones in the proposed U.S. integrated program is given and compared with anticipated Soviet capabilities. The report proper is divided into two parts: Part I gives an overall view of the proposed vehicle program together with conclusions and recommendations, and Part II contains supporting technical information in the form of detailed charts and tables. A review of the military missile program is presented in Appendix A.

Based on the study reported herein, it is concluded that a national

missile and space flight program is not only feasible but mandatory for national security, and it is recommended that such a program be initiated immediately.

iii

10

## TABLE OF CONTENTS

															Page
	ACT														iii
TABLE	OF CONTENTS				1	- 25	-			1	002	121	2		v
LIST O	TABLES		•	-	da'v	28		9	ha		142			2	vi
LIST OI	FIGURES	. E013	23dar	2.00	be.	1.75	9.1	10	12	s.).	ngi		6	1	vii
INTROL	UCTION	392.74	12:55	1.91	124	126	113	13	907		14				1
Α.	THE NEED	20,897	1 mpla	1	30		1	dur	igz	4.	(ed)			i	1
в.	PROGRAM OBJE	CTIVE	s.						i.				•	·	1
c.	REPORT OBJEC		1			 Е	Låre		ġ,	•	•		•	·	2
D.	ECONOMIC FEA						Cito:	si	i pr	•	•	•	•	•	2
E.	CHRONOLOGY,	RECON	 (ME)					· CE			•	•	•	•	3
	FLIGHT PROGR	AM .													5
PART I	PROPOSED VEH									RA	LI	ie.			
	VIEW										-		•		11
А.	SPACE VEHICLE	CS BY C	GENH	ERA	TIC	ON (	CL	AS	S)		•	ini.			11
в.	PAYLOAD CAPA	BILITI	ES.												23
	TYPICAL MISSIC												1.5		25
	FUNDING														26
	CONCLUSIONS A											1.0			30
	-PROPOSED VEH						and the second second		INT	~					50
	SUMMARY											12		Q8 -	37
APPEN	DIX A	Ci ater	T it		1.63	3,5		8.1	10	-	13				55
								•		•		•	•	•	



v

### LIST OF TABLES

Table		Page
1	Trends in Orbital Transportation	é
2	Milestones of a Recommended U.S. Space Flight Program	4
3	Description of Carrier Vehicles	6
4	U.S. Space Flight Payload Capabilities	12
5	Typical Space Flight Mission Chart	24
6	Expected Expenditures for Typical Space Flight Program	27
7	Space Vehicle Development Prcgram Schedule	31
8	Recommended Satellite Vehicle D	39
	Recommended Satellite Vehicle Program	41
9	Recommended Lunar Flight Program	42
10	Recommended Interplanetary Program	46
11	Recommended Space Vehicle Development Program	
12	Recommended Propulsion System Development Program	47
13	Recommended Space Navigation Development Program	49
14A	Recommended Crew Engineering Program- Problem Areas	50 51
14 B	Recommended Crew Engineering Program- Cost Estimates	
15	Recommended Ground and Flight Tests Facility Program	52
		53

## Appendix

A 1	Typical Missile	Development Program Schedule	56
A 2	Typical Missile	Firing Schedule	57
A 3	Typical Missile	Production Requirements	58

#### 

## SECRET

## LIST OF FIGURES

Figure		Page
1	Comparison of U.S. and U.S.S.R. Satellite Capability	
2	Comparison of U.S. and U.S.S.R. Lunar Capability.	8
3	First Generation Space Vehicles	9
4	Second Generation Space Vehicles	13
5	Third Generation Space Vehicles	15
6	Fourth Generation Space Vehicles	17
7	Fifth Generation Space Vehicles	19
8	Accumulated Payload Capabilities for Typical Space Flight Program	
9	Expected Expenditures Summary	29
10		33
11	TERRA Family	43
	Typical Manned Lunar Landing Via Orbital Refueling	45
12	Payload Vs Altitude Capabilities for Recommended Space Vehicle Development Program	
		10

#### INTRODUCTION

#### A. THE NEED

The recent launchings of satellites by the Soviet Union and the United States have made it apparent that the people of the earth are entering into the age of space travel, and possibly, of space warfare, unless the present world tension can be reduced or eliminated. A comparison of present accomplishments shows emphatically that the state-of-the-art of the Soviet Union is considerably more advanced than that of the United States in both space travel and space warfare. Although the United States is advancing rapidly in the field of space vehicles, there appears to be an excessive amount of duplication of effort and a lack of complete coordination among the numerous organizations involved. This is not only an unnecessary burden on the national economy but also a waste of manpower in what could be considered a national emergency.

In view of the above, the need for a national integrated missile and space vehicle program withing the United States is considered mandatory if this nation

expects to equal the accomplishments of the Soviet Union and ultimately surpass them in the race for space supremacy. Such a program should utilize all available research, development, and production capabilities in the accomplishment of a common, well-defined single plan designed to assure national security and space supremacy.

The realization of the need for this program led to the establishment of a Special Committee on Space Technology by the National Advisory Committee for Aeronautics. The several working groups of this committee are charged collectively with the responsibility of developing a plan for a national integrated missile and space development program.

#### **B. PROGRAM OBJECTIVES**

This plan must properly define a national integrated missile and space vehicle development program which will ultimately lead to:

1

The reaffirmation of national scientific and technological supremacy.
 The provision for an adequate defense against hostile capabilities in space warfare.

3. The extension of the national deterrent capability to include space warfare techniques.

4. The evolution of a national capability for space exploration.

These objectives must be accomplished on a national basis devoid of the interests of any individual, military or civilian group, or organization, and without upsetting the nation's economic stability, disrupting the manpower balance, or draining the national resources.

## C. REPORT OBJECTIVES AND SCOPE

This report is the third in a series of reports to be submitted to the NACA Special Committee on Space Technology by the Working Group on Vehicular Program. The primary considerations of this report are given to the space vehicles proper; however, it has been necessary to consider other aspects of an overall national program to give the vehicular program in the proper perspective. This report, therefore, reviews the United States missile program and outlines a feasible plan for a national integrated missile and space vehicle development program.

The report is divided into two parts: Part I presents an overall view of the national program, together with conclusions and recommendations, and Part II contains the supporting technical details.

Part I describes 15 different vehicles which could be utilized in a United States space flight program. These vehicles, many of which have several possible missions, are divided into five generations or classes defined as follows:

First Generation - Based on SRBM boosters Second Generation - Based on IRBM boosters Third Generation - Based on ICBM boosters Fourth Generation - Based on 1.5 million-pound-thrust boosters Fifth Generation - Based on 3 to 6 million-pound-thrust boosters

2

Several other possible configurations, comprised of various existing and proposed components, were reviewed but not included since they appeared less attractive from a performance, availability, and cost standpoint than the vehicles presented.

The vehicles required for the proposed national program are described and illustrated in pictorial form. Payload capabilities - for individual vehicles and for all vehicles combined - are considered briefly. Several missions are anticipated for many of the proposed vehicles, and a typical mission requirement has been established for all vehicles covering the period 1958 through 1980. Based on the proposed missions and the supporting program requirements, a typical expenditure forecast has been estimated and presented. These expenditures exclude the present national missile program without space flight missions.

Part II consists of the detailed charts and tables required to support the information presented in Part I.

The information utilized in preparing this report was obtained from several

government and non-government sources. It was found in comparing much of the data that inconsistencies existed, primarily due to use of different nomenclature or definitions and method of solution for such problems as performance and payload capabilities. Since the function of this report is to present the facts on possible United States capabilities and not to evaluate existing and proposed programs, no effort has been made to verify some of the data presented herein. Although these effects would not substantially modify the proposed program, it would be very desirable to minimize the inconsistencies by the use of common terminology and methods of solution.

#### D. ECONOMIC FEASIBILITY

One of the overriding parameters in the developing of space vehicles, as in other means of transportation, is overall economy. The parameter commonly used in surface and air transportation is dollars per ton-mile. For space flight, this parameter should be modified since distance is not a convenient mea-



## TABLE 1:

## TRENDS IN ORBITAL TRANSPORTATION

<b>NO</b> .		DESCRIPTION	OPER YEAR	*SINGLE PAYLOAD CAPABILITY	TOTAL PAYLOAD CAPABILITY	TOTAL PROGRAM COST	PAYLOAD IN ORBIT COST (1007, RELIB)	REALB. FACTOR	EFFECTIVE PAYLOAD IN ORBIT COST	PERCENT OF VANGUARD COST	GROWTH FACTOR
-				POUNDS	POUNDS	MILLIONS	\$/LB		\$/LB		Wo/Wpay
'1	IA	VANGUARD PROGRAM	1958	4@3.5 7@21.5	165	145	880,000	0.25	3,520,000	100	1000
2	IB	JUND I PROGRAM	1958	3@18.5 2@25	105	8	76,000	0.67	113,500	3.25	1750
3	IIA	JUNO II PROGRAM	1959	2@72 2@10	164	21	128,000	0.67	191,000	5.45	1500
.4	IIC	JUNO IV PROGRAM	1959	102@2400 4@130	245,320	825	3360	0.75	4500	0.15	57
5	IIIC	MODIFIED ATLAS	1959	36@8500 5@1900	315,500	340	1080	0.75	1400	0.05	36
6	1115	MODIFIED TITAN	1960	271@11500 6@3400	3,183,000	1577	495	0.75	660	0.02	<b>30</b>
.7	IV A or B	APPROX 1500 K BOOSTER	1962	210@34000 370@14000	12,320,000	3695	290	?			29
.8	V A	3000 K BOOSTER	1968	262@200000 78@35000	55,130,000	2812	50	?			12

ESCAPE FOR LUNAR AND INTERPLANETARY MISSIONS \*\*COMMERCIAL FLIGHTS ARE NOT INCLUDED

2.0

sure, especially under the absence of gravity. It, therefore, seems advisable to utilize cost per unit payload delivered into a specific orbit or to escape velocity as a parameter for overall economy.

If the present and future trends of the proposed space flight transportation systems are investigated, the position of each vehicle in the overall economic picture will become apparent. Table 1 compiles a few characteristic figures of present and anticipated orbital carrier vehicles which illustrate clearly the trend in the overall economy. Included in this table are operational dates, single missile payload capability, and total program payload capability, as well as total program cost. Dividing the total program cost by total payload and assuming 100% reliability, the payload-in-orbit cost can be obtained (Column 6). By introducing a reliability factor for the probability of successful flights, an effective payload-in-orbit cost is determined (Column 8) which gives the desired parameter for overall economy. Since the mission of a carrier vehicle is to deliver a given payload into orbit, the proper economic perspective can be given

each vehicle by comparing the values given in Column 8 of Table 1.

Since it is not the function of this report at this early stage of investigation to decide which of the possible future space vehicle development programs should be initiated, no specific recommendations have been made. However, the following comment is considered in order: The need for at least one vehicle in each generation is considered necessary in order to provide a systematic advancement in the state-of-the-art and the steadily increasing orbital and space mission payload capability required to achieve U.S. space supremacy.

#### E. CHRONOLOGY, RECOMMENDED U.S. SPACE FLIGHT PROGRAM

To provide some understanding of the program as a whole, milestones of the recommended U.S. space flight program are listed chronologically in Table 2. One of the outstanding milestones in the U.S. space flight program should be that of performing a manned lunar landing in advance of the Soviets, and it has, therefore, been established as one point on the capability chart.

5

#### BLE NO. 2

## MILESTONES OF THE RECOMMENDED U.S. SPACE FLIGHT PROGRAM

ITEM	DATE	EVENT	VEHICLE GENERATION
1	JAN 1958	FIRST 20 1b SATELLITE (ABMA / JPL)	I
2	AUG 1958	FIRST 30 1b LUNAR PROBE (DOUGLAS / RW / AEROJET)	п
3	NOV 1958	FIRST RECOVERABLE 300 15 SATELLITE (DOUGLAS / BELL / LOCKHEED)	I
4	MAY 1959	FIRST 1500 1b SATELLITE	п
5	JUN 1959	FIRST POWERED FLIGHT WITH X-15	
6	JULY 1959	FIRST RECOVERABLE 2100 1b SATELLITE	II and/or III
7	NOV 1959	FIRST 400 1b LUNAR PROBE	II and/or III
8	DEC 1959	FIRST 100 16 LUNAR SOFT LANDING	II and/or III
9	<b>JAN 1960</b>	FIRST 300 16 LUNAR SATELLITE	II and/or III
10	JULY 1960	FIRST WINGLESS MANNED ORBITAL RETURN FLIGHT	
11	DEC 1960	FIRST 10000 15 ORBITAL CAPABILITY	ш
12	FEB 1961	FIRST 2800/600 1b LUNAR HARD OR SOFT LANDING	ш
13	APR 1961	FIRST 2500 15 PLANETARY OR SOLAR PROBE	1000
14	SEP 1961	FIRST FLIGHT WITH 1500 K BOOSTER	IV
15	AUG 1962	FIRST WINGED ORBITAL RETURN FLIGHT	ш
16	NOV 1962	FOUR MAN EXPERIMENTAL SPACE STATION	A 0453
17	TAN 1061	FIDET MARA IL ODDITILI DI HOL DIATION	

19.3

35.00

53

×/6

141

17	<b>JAN 1963</b>	FIRST 30000 1b ORBITAL CAPABILITY	IV	
18	FEB 1963	FIRST 3500 1b UNMANNED LUNAR CIRCUMNAVIGATION AND RETURN	IV	
19	APR 1963	FIRST 5500 1b SOFT LUNAR LANDING	IV	
20	JUL 1964	FIRST 3500 Ib MANNED LUNAR CIRCUMNAVIGATION AND RETURN	IV	e.
21	SEP 1964	ESTABLISHMENT OF A 20 MAN SPACE STATION	IV	
22	JULY 1965	FINAL ASSEMBLY OF FIRST 1000 TON LUNAR LANDING VEHICLE (EMERGENCY MANNED LUNAR LANDING CAPABILITY)	IV	
23	AUG 1966	FINAL ASSEMBLY OF SECOND 1000 TON LUNAR LANDING VEHICLE AND FIRST EXPEDITION TO THE MOON	IV	εj
24	<b>JAN 1967</b>	FIRST 5000 IS MARTIAN PROBE	IV	
25	MAY 1967	FIRST 5000 Ib VENUS PROBE	IV	
26	SEP 1967	COMPLETION OF 50 MAN-500 TON PERMANENT SPACE STATION	IV	
. 27	1972	LARGE SCIENTIFIC MOON EXPEDITION	v	
28	1973/1974	ESTABLISHMENT OF A PERMANENT MOON BASE	v	
29	1977	FIRST MANNED EXPEDITION TO A PLANET	v	
30	1980	SECOND MANNED EXPEDITION TO A PLANET	v	÷



6. §1."

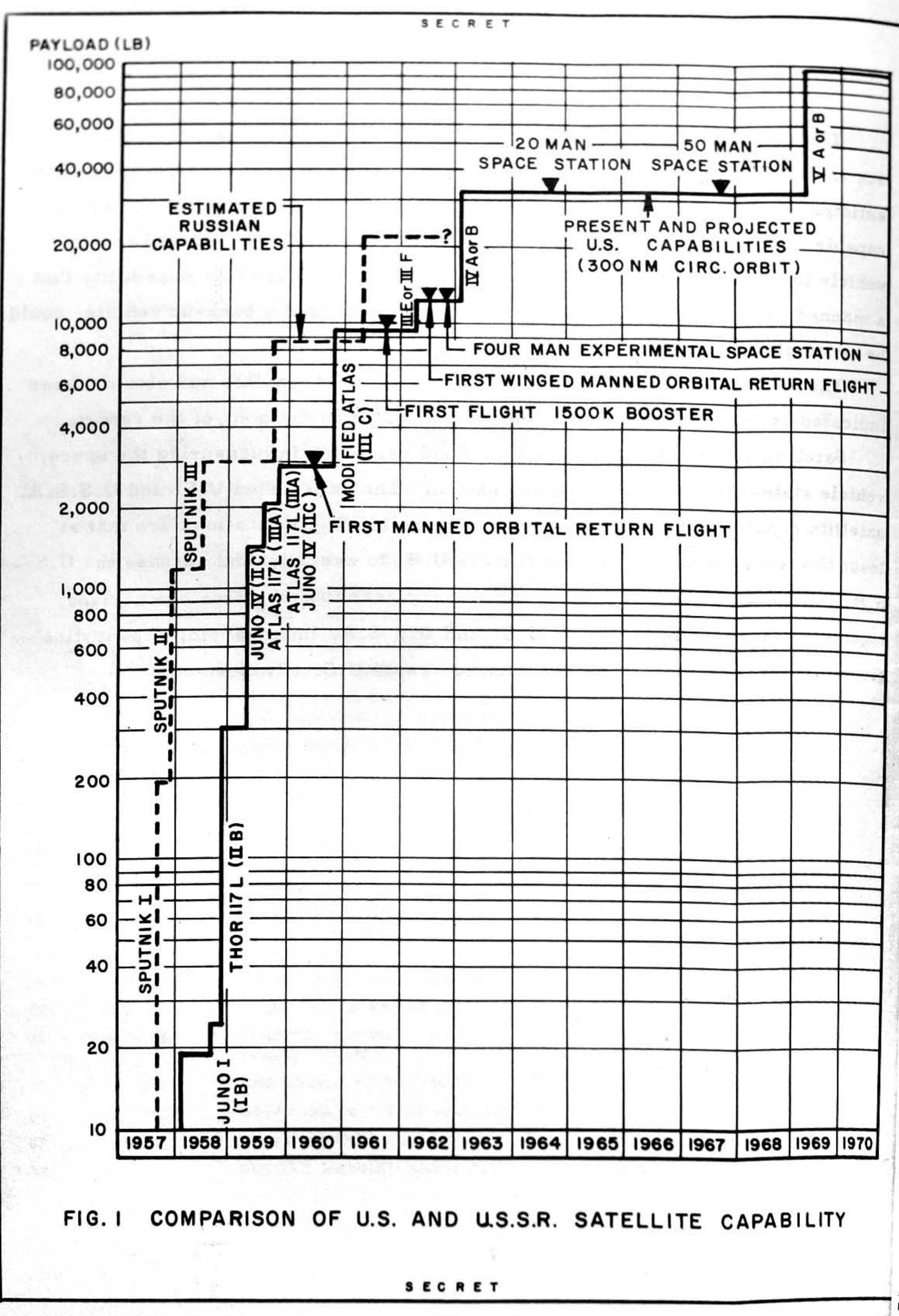
The best available information on the U.S.S.R. target date for such an accomplishment is prior to September 1967. After careful consideration of the anticipated U.S. space vehicle capability, it is believed that the U.S. will be capable of performing this feat not later than August of 1966 with a back-up vehicle to insure maximum possible human safety. There is a possibility that a manned lunar landing, on an emergency basis without a back-up vehicle, could be accomplished as early as July 1965.

The milestones listed in Table 2 are considered feasible and obtainable as indicated by the supporting information presented in the body of the report.

Satellite capability is considered a good yardstick in measuring the space vehicle state-of-the-art for a given nation. The anticipated U.S. and U.S.S.R. satellite capabilities are compared in Figure 1. The indications are that at least five years will be required for the U.S. to overtake and surpass the U.S.-S.R. if proper action is initiated in the very near future. This comparison, together with the comparison of U.S. and U.S.S.R. lunar landing capabilities

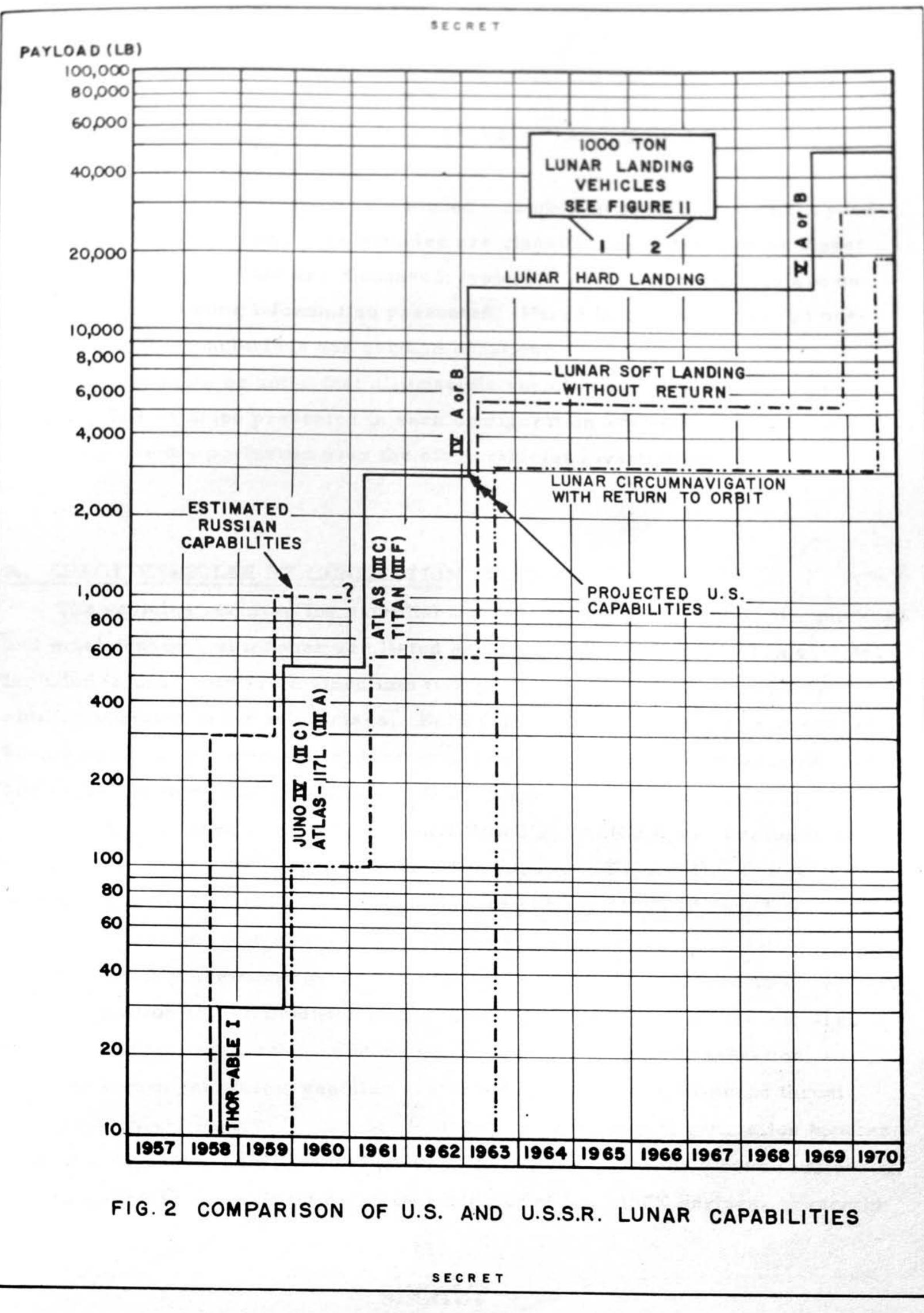
given in Figure 2, reiterates the need for rapid U.S. advancement.

7



FILE NO. 618-1 18 JUL 58

8



58

JUL

œ

2

1

618

No

Ц

L

#### PART I

#### PROPOSED VEHICULAR PROGRAM: AN OVERALL VIEW

This division of the report is designed to give an overall view of the proposed vehicular program. The vehicles are classified by generation or class; their payload capabilities are discussed; typical mission requirements are established; and funding information presented. Part I is culminated by the presentation of the conclusions and recommendations.

It should again be noted that all possible vehicle configurations are not included. The vehicles presented in each configuration are considered typical and are presently preferred over the other vehicles investigated.

#### A. SPACE VEHICLES BY GENERATION (CLASS)

The vehicles required for establishing U.S. space supremacy in the quickest

and most economical manner are listed and described in Table 3. The vehicles included in this table are divided into five generations in an effort to group similar vehicles in the same class. Each vehicle in the proposed program has been given a Roman numeral and letter designation indicating generation (class) and vehicle within each generation, respectively.

The first generation vehicles, VANGUARD and JUNO I, are presently in existence and are based on SRBM class boosters (see Figure 3). The second generation vehicles, JUNO II, THOR-117L (ABLE I), JUNO IV, are based on the IRBM boosters and are illustrated in Figure 4.

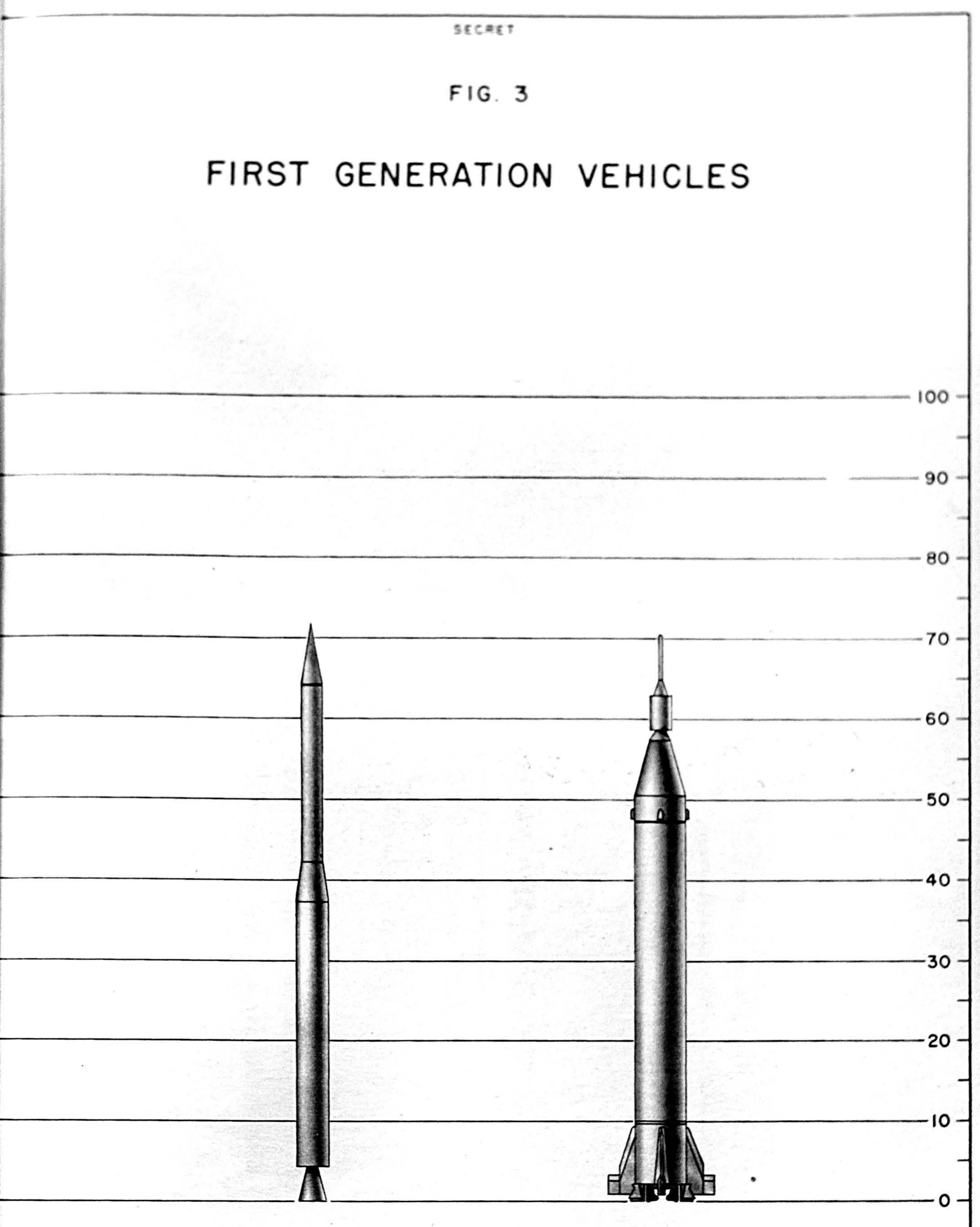
The third generation vehicles are based on the IGBM boosters or in the case of configuration III E a modified ICBM booster. Figure 5 shows the external views of the six configurations being considered for the third generation.

The fourth generation vehicles are based on a 1.5 million-pound thrust booster as illustrated in Figure 6. In order to have a fourth generation booster available beginning 1961, only clusters of smaller engines have been considered. Configuration IV A would be based on a cluster of four 380K engines, presently

11


#### TABLE NO. 3: DESCRIPTION OF CARRIER VEHICLES BY GENERATION

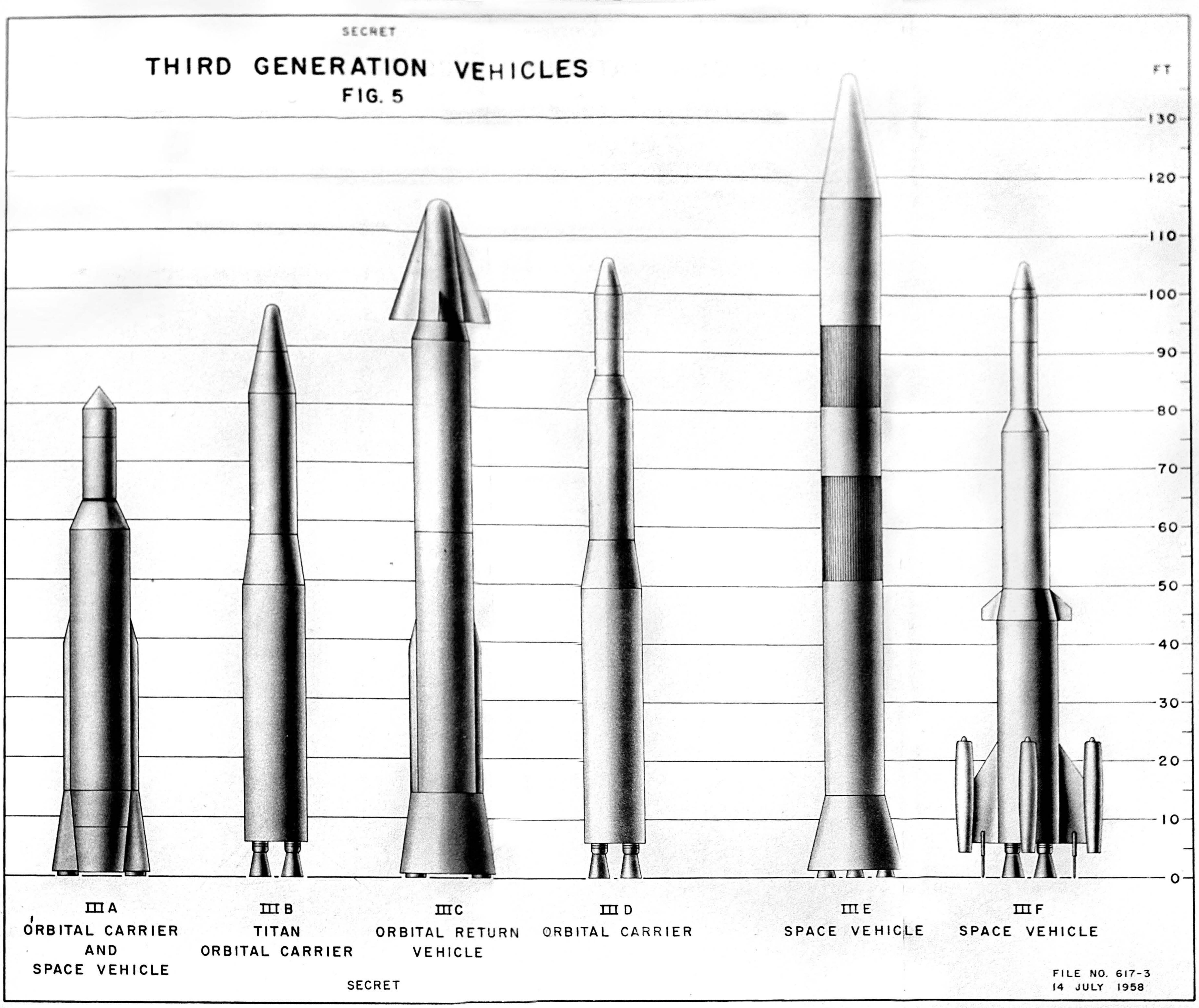
GEN	DESIGNA- TION	DESCRIPTION	STACE	Fo (POUNDS)		AYLOAD
I	IA	VANGUARD - WELL KNOWN ORBITAL CARRIER VEHICLE	і ц ш	28 K 7.75 <b>K</b>	22 K 5 K	3.5 21
	IB	JUNO I - REDSTONE BOOSTER WITH (11+3+1) 6" SERGEANTS	I II II IV	80.4 K 14.6 K 0.42 K 0.16 K	62.5 K 10.3 K 0.29 K 0.09 K	18- 35
	ПА	JUNO II - JUPITER BOOSTER WITH (11+3+1) 6" SERGEANTS	I II III IV	150 K 14.6 K 0,42 K 0,16 K	110.5 K 11 K 0.29 K 0.16 K	100- 200
п	пв	THOR BOOSTER WITH 117L AS SECOND STAGE (TEST VEHICLE FOR PIED PIPER)	и П	150 K 15 K	115 K 8 K	200- 400
	пс	JUNO IV - JUPITER BOOSTER (LOX/RP-1) WITH GE 405 SECOND STAGE AND JPL THIRD STAGE	I II III	150 K 45 K 6 K	136 K 30 K 11 K	500- 2500
	ША	ATLAS BOOSTER WITH 117L SECOND STAGE PIED PIPER VEHICLE	і ц	360 K 15 K	275 K 9.3 K	2000 3000
	ШВ	UNCHANGED TWO-STAGE TITAN AS ORBITAL VEHICLE	I II	300 K 80 K	220 K 50 K	1000- 3000
	шс	BEEFED-UP ATLAS BOOSTER WITH HIGH PERFORMANCE UPPER STAGE (H2O2 PRESSURE-FED ENGINE)	I II	390 K 45 K	303 K 30 K	3000- 9000
	ШD	THREE-STAGE VEHICLE CONSISTING OF 1st & 2nd STAGE TITAN WITH FLUORINE/ HYDRAZINE THIRD STAGE	I II III	300 K 80 K 12 K		3000- 6000
ш	ше	MODIFIED ATLAS BOOSTER (LOX/N2H4) WITH LOX/N2H4 AND LOX/H2 AS SECOND AND THIRD STAGES	I II III	495 K 84.7 K 20 K	85 <b>K</b>	5000- 12000
6.	ШF	FIRST STAGE RECOVERABLE TITAN BOOSTER, SECOND AND THIRD STAGES USE HIGH-PERFORMANCE PROPELLANTS SUCH AS LF <sub>2</sub> AND HYDRAZINE	і п ш	400 K 81 K 12 K	62 K	5000- 10000
IV	IVA	FIRST STAGE RECOVERABLE 4 x 380 K WIT LOX/JP. SECOND STAGE IS 380 K LOX/JP, THIRD STAGE IS ATLAS SUSTAINER WITH LF <sub>2</sub> /HYDRAZINE		1520 K 440 K 60 to 100 K	265 K	250 <b>0</b> 0 35000
	IV B	FIRST STAGE 3 x 495 K ATLAS MODIFIED BOOSTER CLUSTER WITH MODIFIED ATLA AS SECOND STAGE AND LOX/H <sub>2</sub> AS THIRD STAGE			260 K	25000- 35000
v	VA	FIRST STAGE RECOVERABLE 2(OR 4)x 1500 (LOX/JP) CLUSTER WITH 1500 K AS SECON STAGE		3000- 6000 F 1500 K	2400- 4400 K 950-1075 J	40000- 150,000
y	'nв	FIRST STAGE RECOVERABLE 2(OR 4)× 1500 (LOX/JP) CLUSTER WITH 750 K NUCLEAN SECOND STAGE		3000- 6000 H	2400-	100,000





# I A I B VANGUARD JUNO I ORBITAL CARRIER ORBITAL CARRIER SECRET FILE NO. 617-1 14 JUL 58

12









being developed, and the alternate configuration IV B is based on a cluster of nine 165K engines.

The fifth generation vehicles are based on the development of a single barrel 1.5 million-pound engine. A cluster of two to four of these engines will be used in each booster as shown in Figure 7.

The fourth generation of space vehicles is considered to be an interim solution providing a large orbital payload capability and having an operational period through approximately 1970. For this reason, the possibility of conversion of the clustered booster for a single barrel 1.5 million-pound thrust engine in the booster has not been considered. With the increasing size of boosters and the resulting increase in cost and firing rates, it is considered mandatory that the boosters be recovered and reused Indications from a preliminary feasibility study show that approximately 40 percent of the total cost for the proposed booster vehicle program can be saved if recovery is used. The configurations shown in Figures 5, 6, and 7 illustrate turbojet engines as a method of recovery; however, other methods could be utilized and would result in similar savings. Recovery of the top stage is illustrated for the later vehicles by use of a winged configuration. Here again, this is only one possibility for satellite recovery and is included only to show that recovery should be accomplished.

#### B. PAYLOAD CAPABILITIES

The estimated useful payload capabilities for each of the proposed vehicle configurations is presented for various missions in Table 4. Payload capbilities have not been included for some configurations for one of the following reasons:

- 1. Vehicle not capable of performing the subject mission.
- Vehicle capable of performing mission, but the useful payload would be too small to be of practical value.
- Vehicle payload capability would be too large to perform a useful function.

23

U.S. SPACE FLIGHT PAYLOAD CAPABILITY

		EARTH S	ATELLITE	LUNAR	LUNAR	LUNAR	LANDING	PLAN	TARY	-
	VEHICLE					S		Č?	P	AVAILABIL
DESIGNATION	DATA	ONE WAY	RETURN		e	HARD	SOFT	PROBE	SATELLITE	
IA	VANGUARD	3.5 - 21	-	- 10		i -	-		-	MAR 19
ΙB	JUNO I	18 - 35	-	1 - 3		-	-		-	JAN 19
ПА	JUNO II	100 - 200		15		15	-	-		OCT 19
ΠВ	THOR-ABLE	200 - 400		50	-	50	-			SEPT 19
пс	JUNO IT	500 - 2,500	1,000	140	120	200	70	140	-	MAY 19
ША	ATLAS + 117L	2,000 - 3,000	1,000	5-2	-		-	-	-	JULY 19
ШВ	TITAN	1,000 — 3,000	1,000	τ <sub>α</sub> , −Β		-	-	-	-	JAN 19
шс	ATLAS+ H2/02 UPPER STAGE	3,000 - 9,000	3,000	1,500	1,400	2,000	600	1,500	600	OCT 19
ШΟ	TITAN + F2 /N2 H4 UPPER STAGE	3,000 - 6,000	2,000	800	750	1,100	400	800	300	JAN 19
ШE	MODIFIED ATLAS	5,000-12,000	4,000	3,000	2,700	3,500	1,100	3,000	1,300	OCT 19
ΠF	MODIFIED TITAN	5,000 - 10,000	3,000	2,000	1,800	2,500	800	2,000	900	JULY 19
	THREE STAGE VEHICLE WITH 4-380 K ENGINES IN BOOSTER	25,000-35,000	8,000	5,300	4,800	-	2,500	5,300	2,600	JAN 19
LTX B	THREE STAGE VEHICLE WITH 9-165K ENGINES IN BOOSTER	25,000-35,000	8,000	12,000	10,000		4,000	12,000	5,000	JAN 19
¥ A	TWO STAGE VEHICLE (CHEMICAL) WITH 2 OR 4- 1500K BOOSTER	40,000-150,000	15,000-50,000		-	—	_		-	JAN 19
ΣВ	TWO STAGE VEHICLE 2 OR 4 - 1500K BOOSTER 750K NUCLEAR 2 nd STAGE	100,000-300,000		20,000- 25,000	18,000 - 21,000		10,000- 15,000		10,000- 13,000	JAN 19 6 REV.A

SECRET

# TABLE 4

#### C. TYPICAL MISSION REQUIREMENTS

Table 5 lists the typical mission requirements, by vehicle, for the proposed national program through 1980. The missions listed for items 21 through 26 could be accomplished by either of the three vehicles shown; therefore, it may be possible to eliminate one or two of the third generation configurations. Likewise, the missions listed for the fourth generation vehicles could be accomplished by either configuration IV A or IV B and the necessity for both vehicles does not appear justifiable. The missions for the fifth generation vehicles could also be accomplished by either V A, an all-chemical configuration, or V B, a chemical-nuclear configuration. However, it would be premature to consider eliminating either of the fifth generation vehicles at this time.

Based on the timetable used in preparing this report and the overall economy of space transportation by 1970, the requirement for vehicles for commercial use has been included as a mission for the fifth generation vehicles. These vehicles, beginning in 1970, are not considered part of the development program but are added to indicate the first probable date that commercial space transportation will become available and the approximate quantity of vehicles required.

One factor not included in Table 5 which should be considered in planning vehicle requirements for the future space flight program is that of using military vehicles for non-military missions as they are replaced by more advanced configurations. For example, as the POLARIS and MINUTEMAN replace the JUPITER and THOR, the boosters of both these missiles could be used as a basic space transportation system for numerous space missions and at very little additional expense, assuming the vehicles would be made available by the military.

The number of vehicles listed in Table 5 indicate firing requirements for the proposed program. There is, however, one possible exception: that of the space defense vehicles. These vehicles could be stockpiled if there is no immediate need for them. For vehicles utilizing booster recovery, and in some cases top stage recovery, the production requirements for the recovered

25

components would be substantially less than the numbers listed.

In reviewing the various missions and the overall program listed on Table 5, the requirement for each generation of vehicles is considered necessary to accomplish the objectives of the program. It should be possible, however, to eliminate two or three of the listed vehicles, as discussed above, without affecting the results of the program.

Since the mission of the carrier vehicles discussed in this program is to provide orbital and space transportation, a good measure of the magnitude of the vehicular program would be that of the total accumulated payload capability. Figure 8 presents a graphical representation of the accumulated payload capability for escape missions, orbital missions, and the total of all planned missions. It is interesting to note that if the proposed vehicle program is accomplished, the U. S. would have the capability of delivering into space 40,000 tons (80,000,000 lb) of useful payload. This value would be over and above that of the payload-stage vehicle, which could also have some practical application. The existing requirement for military vehicles has not been

included in Table 5 since the purpose of this report is to present a space vehicle development program with maximum use of military hardware. In order to accomplish this study, however, it was necessary to review the military program, and the results are presented in Appendix A.

#### D. FUNDING

As mentioned earlier in the report, one of the overriding parameters in the development of a space vehicle program is the overall economy. The budget requirements for the proposed program have been listed by components for each year through 1980 and result in a grand total of \$17.21 billion, which is an average of \$750 million per year for the 23-year period.

In evaluating the data presented, consideration should be given to the following:

 The unit cost for the vehicles is based on the cost of existing vehicles and the extrapolation of these values for later vehicles. The vehicle 26

D IGY - SPACE RESEARCH SPACE RESEARCH	1 3 3 3						1964	1965	1966	1957	1968	1959	1970	1911	1972	19.3	19/4	1975	1976	1977		1979	1980
	2021	-																					е Л.
SPACE RESEARCH SATELLITE LUNAR & SPACE PROMES	1	1 1																					5.4
LUNAR & SPACE PROBES 117L TEST VEHICLE BIOLOGICAL SATELLITES SPACE RESEARCH SATELLITE	2 1 2	2 1 2 1	3 3 3 3															•)					
METEORAL.& SPACE RESEARCH SATELLITE COMMUNICATIONS SATELLITE ORBITAL RE-ENTRY TEST VEH. SATELLITE INTERCEPTION MISSILE LUNAR AND SPACE PROBE		1 1 1 1 1 1	1 1 1 1 1 1 1 2 1 1	222	2 2 2 2	1 1 1 1						1 1 (a) (a)	1 1 (1) (1)	а									
L RECONNAISSANCE ORBITAL RECOVERY LUNAR AND SPACE PROBES		1	1 2 2 3	3 3 3 2		3 3 3 3																	
ORBITAL RECOVERY				2333	3 3 3 2																		
GLOBAL SURVEILLANCE SYSTEM ORBITAL SUPPLY CARRIER AND RESEARCH		_	1																				
ORBITAL CARRIER (SUPPLY & RESEARCH & DYNA-SOAR) GLOBAL SURVEILLANCE SYSTEM COMMUNICATION SATELLITE MET. & RESEARCH SATELLITE SPACE OBSERVATION VEHICLE				1 1 2 3		1 1 1 1 1 1 1 1	2 2 2 2 2 2 2 2 2 2 2 2 2 2 2 2 2 2 2 2	1111	1 1 1 1 1 1 1 1	1 1 1 1 1 1 1 1	1 1 1 1 1 1 1 1	1 1 1 1	1 1 1 1		1 1 1 1	1 1 1 1	1 1 1 1	1 1 1 1	1 1 1 1	1 1 1 1	1 1 1 1	1 1 1 1 1 1 1 1 1 1 1 1 1 1 1 . 1	1 1 1 1 1 1 1 1 1 1
SPACE DEFENSE MISSILE EMERGENCY LUNAR LANDING (VEHICLES) 20 MAN INTERIM SPACE STATION 50 MAN PERMANENT SPACE MASE ORBITAL SUPPLY CARRIER (R & D) LINAR & INTERPLANETARY PROBE				1* 1* 2* 2*		3 5 5 5	5 5 . 15	16 1C 21 21 3 3 3 3 3 3		16 16 16 6													
ORBITAL SUPPLY CARRIER LUNAR SUPPLY CARRIER SPACE DEFENSE MISSILE INTERPLANETARY RESEARCH VERICLE COMMERCIAL SPACE FLIGHT									2. 2. 2. 2.	2 2 2 2		2 2 2 2	2 2 2 2			3 3 3 3	3 3 3 3		1 1 1 1	1 1 1 1	1 1 1 1	1 1 1 1	1 1 1
	BIOLOGICAL SATELLITES SPACE RESEARCH SATELLITE METEORAL.& SPACE RESEARCH SATELLITE COMMUNICATIONS SATELLITE ORBITAL REENTRY TEST VEH. SATELLITE INTERCEPTION MISSILE LUNAR AND SPACE PROBE UNAR AND SPACE PROBES ORBITAL RECOVERY (DYNA-SOAR 1) GLOBAL SURVEILLANCE SYSTEM ORBITAL SUPPLY CARRIER AND RESEARCH LUNAR AND SPACE PROBE: ORBITAL SUPPLY CARRIER AND RESEARCH LUNAR AND SPACE PROBE: ORBITAL CARRIER (SUPPLY & RESEARCH & DYNA-SOAR) GLOBAL SURVEILLANCE SYSTEM COMMUNICATION SATELLITE MET. & RESEARCH SATELLITE SPACE OBSERVATION VEHICLE LUNAR AND INTERPLANETARY PROBE SPACE DEFENSE MISSILE EMERGENCY LUNAR LANDING (VEHICLES) 20 MAN INTERIM SPACE SIATION 30 MAN PERMANENT SPACE NASE ORBITAL SUPPLY CARRIER (R & D) LINAR & INTERIM SPACE SIATION 30 MAN PERMANENT SPACE NASE ORBITAL SUPPLY CARRIER (R & D) LINAR & INTERPLANETARY PROBE	BIOLOGICAL SATELLITES         SPACE RESEARCH SATELLITE         METEORAL & SPACE RESEARCH         SATELLITE         COMMUNICATIONS SATELLITE         ORBITAL REENTRY TEST VEH.         SATELLITE INTERCEPTION         MISSILE         LUNAR AND SPACE PROBE         ORBITAL RECOVERY         JUNAR AND SPACE PROBES         ORBITAL RECOVERY         (DYNA-SOAR II         GLOBAL SURVEILLANCE         SYSTEM         ORBITAL SUPPLY CARRIER         AND RESEARCH         LUNAR AND SPACE PROBE         ORBITAL CARRIER (SUPPLY &         RESEARCH & DYNA-SOAR)         GLOBAL SURVEILLANCE SYSTEM         ORBITAL CARRIER (SUPPLY &         RESEARCH & DYNA-SOAR)         GLOBAL SURVEILLANCE SYSTEM         COMMUNICATION SATELLITE         SPACE DEFENSE MISSILE         LUNAR AND NTERPLANETARY         PROBE         SPACE DEFENSE MISSILE         EMERGENCY LUNAR LANDING (VEHICLES)         20 MAN INTERIM SPACE STATION VEHICLE         DRBITAL SUPPLY CARRIER         ORBITAL SUPPLY CARRIER         ORBITAL SUPPLY CARRIER         ORBITAL SUPPLY CARRIER         DRAE DEFENSE MISSILE         IJIWK & INTERPL	BIOLOGICAL SATELLITES       2 1 2 1         SPACE RESEARCH SATELLITE       2         METEORAL & SPACE RESEARCH SATELLITE       1 1         COMMUNICATIONS SATELLITE       1 1         LUNAR AND SPACE PROBE       1 2         DORBITAL RECOVERY       1         LUNAR AND SPACE PROBES       1         ORBITAL RECOVERY       1         LUNAR AND SPACE PROBES       1         ORBITAL SUPPLY CARRIER       1         SPACE DEFENSE MISSILE       1         LUNAR AND INTERPLANETARY       1         SPACE DEFENSE MISSILE       1         LUNAR AND INTERPLANETARY       1         SPACE DEFENSE MISSILE       1         LUNAR AND INTERPLANETARY       1         SPACE DEFENSE MISSILE       1         DIMAN DERIMANENT SPACE STATION       1	BIOLOGICAL SATELLITES       2 1 2 1         SPACE RESEARCH SATELLITE       2 3 3 3 3         METEORAL.4 SPACE RESEARCH SATELLITE       1 1         COMMUNICATIONS SATELLITE       1 1         CONSTAL RECOVERY       1 1         LUNAR AND SPACE PROBE       1 2         CONSTAL RECOVERY       1 1         DUNA SOAR II       1 1         CLOBAL SURVEILLANCE       1 1         SYSTEM       1 1         CONSTAL RECOVERY       1 1         DINAS SOAR II       1         CLOBAL SURVEILLANCE       1         SYSTEM       1         CONSTAL RECOVERY       1         DINAS SOAR II       1         CLUNAR AND SPACE PROBE       1         LUNAR AND SPACE PROBE       1         CONSTAL SUPPLY CARRIER       1         AND RESEARCH       1         LUNAR AND INTERPLANETARY         PROBE       1         SPACE DEFENSE MISSILE       1         LUNAR AND	BIOLOGICAL SATELLITES       2 1 2 1         SPACE RESEARCH SATELLITE       2 3 3 3 3 3         METEORALA SPACE RESEARCH SATELLITE       1 1 1         COMMUNICATIONS BATELLITE       1 1 1         CORDITAL RESENTART REST VER.       1 1 1         SATELLITE       1 1 1         CORDITAL RESENTART DEST VER.       1 1 1         SATELLITE INTERCEPTION       1 1 1         MISSILE       1 1 1         LUNAR AND SPACE PROBE       1 1 2 2 3 3 3 3 2         CORDITAL RECOVERY       1 1 1 1         LUNAR AND SPACE PROBES       1 1 1 1         ORBITAL RECOVERY       1 1 1 1         CLONAL SURVEILLANCE       1 1 1 1         SYSTEM       1 1 1 1         COBITAL RECOVERY       1 1 1 1         DINAL SOAR 11       1 1 1 1         ORBITAL RECOVERY       1 1 1 1         CLONAL SURVEILLANCE       1 1 1 1         SYSTEM       1 1 1 1         COBITAL CARRIER SUPPLY CARRIER       1 1 1 2 3         GLODAL SURVEILLANCE SISTEM       1 1 1 2 3         GLOBAL SURVEILLANCE SISTEM       1 1 1 2 3 </td <td>BIOLOGICAL SATELLITES       2 1 2 1 2 3 3 3 3 3         METEORAL &amp; SPACE RESEARCH SATELLITE       1 1 2 1 2 1 2 2 2 2 2 2 2 2 2 2 2 2 2 2</td> <td>NOLOCICAL SATELLITE       2 1 2 1 2 3 3 3 3 3       2 1 2 1 2 3 3 3 3 3       2 1 1 1 1 1 1 1 1 1 1 1 1 1 1 1 1 1 1 1</td> <td>BIOLOGIGAL STRUCTURE       3 1 2 1 2 3 3 3 3 3       1 1 1 1 1 1 1 1 1 1 1 1 1 1 1 1 1 1 1</td> <td>BIOLOCICAL STRUELLTES         2 1 2 1 2 3 3 3 3 3         2 1 2 1 2 3 3 3 3         2 1 1 1 2 3 3 3 3         1 1 1 1 1 2 2 2 2 2 2 2 2 1 1 1 1 1 1 1 1         1 1 1 1 1 1 1 1 1 1 1 1 1 1 1 1 1 1 1</td> <td>BIOLOGICAL &amp; ARTELLETES         2 1 2 1 2 3 3 3 3 3         2 1 2 1 2 3 3 3 3 3         2 1 1 1 1 1 1 1         1 1 1 1 1 1 1 1 1 1         1 1 1 1 1 1 1 1 1 1         1 1 1 1 1 1 1 1 1 1         1 1 1 1 1 1 1 1 1 1         1 1 1 1 1 1 1 1 1 1         1 1 1 1 1 1 1 1 1 1         1 1 1 1 1 1 1 1 1 1         1 1 1 1 1 1 1 1 1 1         1 1 1 1 1 1 1 1 1 1         1 1 1 1 1 1 1 1 1 1         1 1 1 1 1 1 1 1 1 1         1 1 1 1 1 1 1 1 1 1         1 1 1 1 1 1 1 1 1 1         1 1 1 1 1 1 1 1 1 1         1 1 1 1 1 1 1 1 1 1 1         1 1 1 1 1 1 1         1 1 1 1 1 1 1         1 1 1 1 1 1 1 1         1 1 1 1 1 1 1 1 1 1         1 1 1 1 1 1 1 1 1 1 1 1 1         1 1 1 1 1 1 1 1 1 1 1 1 1 1 1 1 1 1 1</td> <td>BIOLOGGAL SATELITYE         3         1</td> <td>BUCLORGAL 6ATELINTE       1 1 2 1 2 1 2 1 2 1 2 1 2 1 2 1 2 1 2 1</td> <td>Inclosed call as AFELLITES       3 i 2 i s 2 i 3 i 3 i METCONAL as SPREE METCHES       1 i 1 i s 1 i 1 i 1 i 1 i s 1 i 1 i 1 i 1 i s 1 i 1 i 1 i s 1 i 1 i s</td> <td>BIOLOGICAL ANTELINTES       B</td> <td>BUCCONSCRUMENTER         A</td> <td>BIOLONICAL ALTELLINE       1 1 2 1 3 3 3 3       1 1 1 1 1       1 1 1 1 1 1 1       1 1 1 1 1 1 1 1 1       1 1 1 1 1 1 1 1       1 1 1 1 1 1 1 1 1 1 1 1 1 1 1 1 1 1 1</td> <td>BUCCOUNCE AN AFFELTING       3<td>BUCOMMANDER       ATTENDA       ATTENDA<td>Bit I = 1       <thi 1<="" =="" th="">       I = 1       <thi 1<="" =="" th="">       &lt;</thi></thi></td><td>MAXIMUM       M 1 1 1 1 1 1 1 1 1 1 1 1 1 1 1 1 1 1 1</td><td>MAX       MAX       M</td><td>Normalize       Normalize       Normalize</td><td></td></td></td>	BIOLOGICAL SATELLITES       2 1 2 1 2 3 3 3 3 3         METEORAL & SPACE RESEARCH SATELLITE       1 1 2 1 2 1 2 2 2 2 2 2 2 2 2 2 2 2 2 2	NOLOCICAL SATELLITE       2 1 2 1 2 3 3 3 3 3       2 1 2 1 2 3 3 3 3 3       2 1 1 1 1 1 1 1 1 1 1 1 1 1 1 1 1 1 1 1	BIOLOGIGAL STRUCTURE       3 1 2 1 2 3 3 3 3 3       1 1 1 1 1 1 1 1 1 1 1 1 1 1 1 1 1 1 1	BIOLOCICAL STRUELLTES         2 1 2 1 2 3 3 3 3 3         2 1 2 1 2 3 3 3 3         2 1 1 1 2 3 3 3 3         1 1 1 1 1 2 2 2 2 2 2 2 2 1 1 1 1 1 1 1 1         1 1 1 1 1 1 1 1 1 1 1 1 1 1 1 1 1 1 1	BIOLOGICAL & ARTELLETES         2 1 2 1 2 3 3 3 3 3         2 1 2 1 2 3 3 3 3 3         2 1 1 1 1 1 1 1         1 1 1 1 1 1 1 1 1 1         1 1 1 1 1 1 1 1 1 1         1 1 1 1 1 1 1 1 1 1         1 1 1 1 1 1 1 1 1 1         1 1 1 1 1 1 1 1 1 1         1 1 1 1 1 1 1 1 1 1         1 1 1 1 1 1 1 1 1 1         1 1 1 1 1 1 1 1 1 1         1 1 1 1 1 1 1 1 1 1         1 1 1 1 1 1 1 1 1 1         1 1 1 1 1 1 1 1 1 1         1 1 1 1 1 1 1 1 1 1         1 1 1 1 1 1 1 1 1 1         1 1 1 1 1 1 1 1 1 1         1 1 1 1 1 1 1 1 1 1 1         1 1 1 1 1 1 1         1 1 1 1 1 1 1         1 1 1 1 1 1 1 1         1 1 1 1 1 1 1 1 1 1         1 1 1 1 1 1 1 1 1 1 1 1 1         1 1 1 1 1 1 1 1 1 1 1 1 1 1 1 1 1 1 1	BIOLOGGAL SATELITYE         3         1	BUCLORGAL 6ATELINTE       1 1 2 1 2 1 2 1 2 1 2 1 2 1 2 1 2 1 2 1	Inclosed call as AFELLITES       3 i 2 i s 2 i 3 i 3 i METCONAL as SPREE METCHES       1 i 1 i s 1 i 1 i 1 i 1 i s 1 i 1 i 1 i 1 i s 1 i 1 i 1 i s 1 i 1 i s	BIOLOGICAL ANTELINTES       B	BUCCONSCRUMENTER         A	BIOLONICAL ALTELLINE       1 1 2 1 3 3 3 3       1 1 1 1 1       1 1 1 1 1 1 1       1 1 1 1 1 1 1 1 1       1 1 1 1 1 1 1 1       1 1 1 1 1 1 1 1 1 1 1 1 1 1 1 1 1 1 1	BUCCOUNCE AN AFFELTING       3 <td>BUCOMMANDER       ATTENDA       ATTENDA<td>Bit I = 1       <thi 1<="" =="" th="">       I = 1       <thi 1<="" =="" th="">       &lt;</thi></thi></td><td>MAXIMUM       M 1 1 1 1 1 1 1 1 1 1 1 1 1 1 1 1 1 1 1</td><td>MAX       MAX       M</td><td>Normalize       Normalize       Normalize</td><td></td></td>	BUCOMMANDER       ATTENDA       ATTENDA <td>Bit I = 1       <thi 1<="" =="" th="">       I = 1       <thi 1<="" =="" th="">       &lt;</thi></thi></td> <td>MAXIMUM       M 1 1 1 1 1 1 1 1 1 1 1 1 1 1 1 1 1 1 1</td> <td>MAX       MAX       M</td> <td>Normalize       Normalize       Normalize</td> <td></td>	Bit I = 1       I = 1 <thi 1<="" =="" th="">       I = 1       <thi 1<="" =="" th="">       &lt;</thi></thi>	MAXIMUM       M 1 1 1 1 1 1 1 1 1 1 1 1 1 1 1 1 1 1 1	MAX       M	Normalize       Normalize	

.TEST VEHICLE WITH ORBITAL CAPABILITY ONLY

.. NOT TO BE FUNDED BY GOVERNMENT

#### SECRET

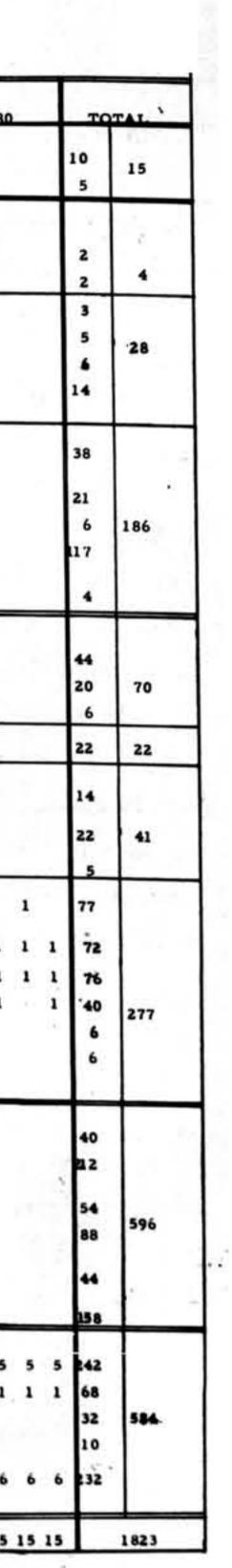
.

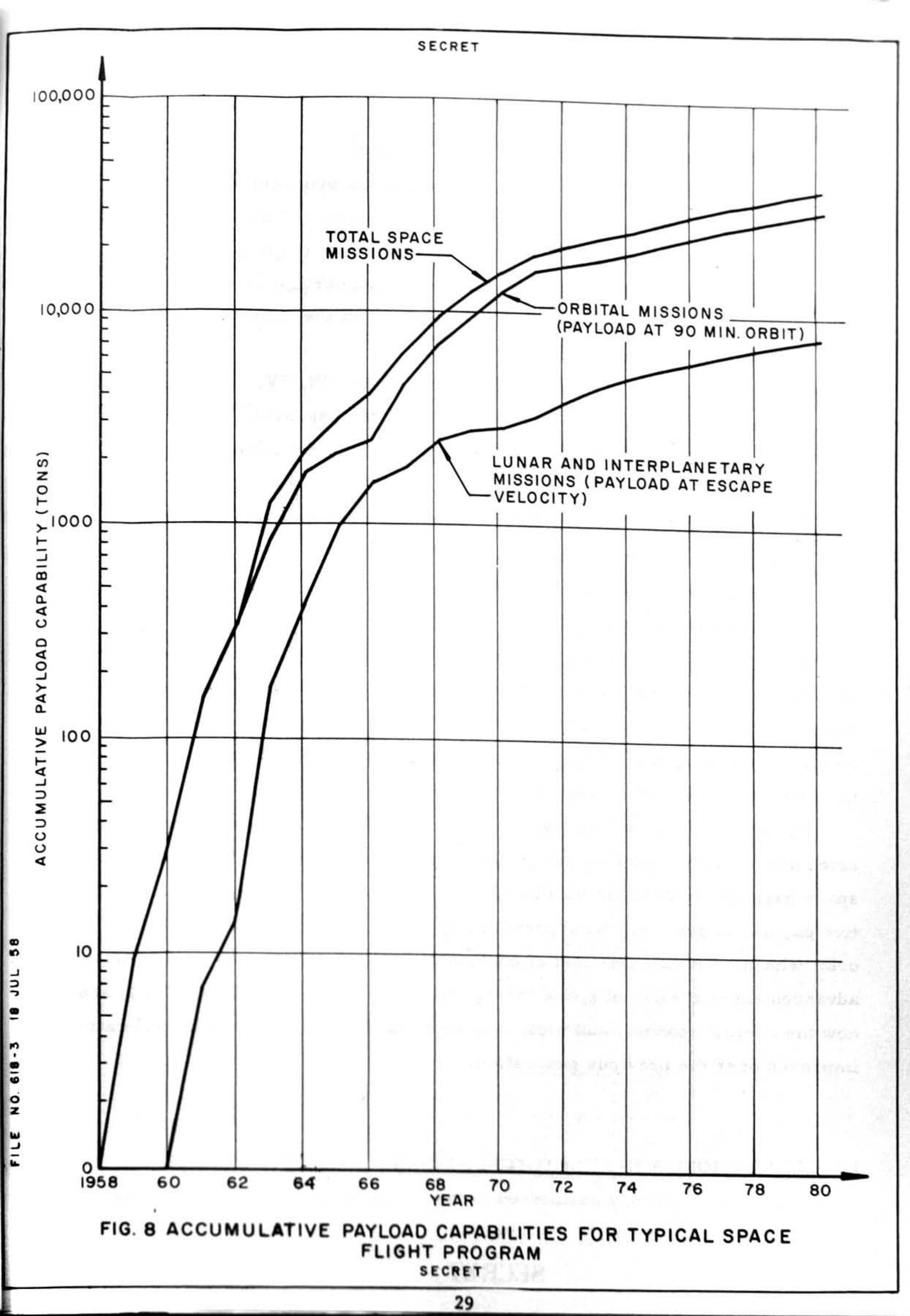
. . .

.

#### TABLE NO. 5: TYPICAL SPACE FLIGHT MISSION CHART

27





cost presented also include the payload cost.

- Development costs are based on existing and proposed development programs and estimates from several sources on later developments. A detailed breakdown for all development costs is given in Part II.
- Program administration, operation, and supporting research costs are based on present expenditure levels and the expected expansion required for the proposed program.
  - 4. Booster recovery is assumed in generations III, IV, and V and the resulting savings are reflected in the data presented.
  - The cost of the present military program has not been included in the cost information presented.
  - 6. The cost of the commercial vehicles included as a mission for the fifth generation is not included.
  - All cost figures are based on the present dollar value and no inflation rate has been included.

It should be understood that the costs for individual vehicle programs, as

well as overall general and supporting research costs, are approximate and are presented in an effort to indicate an order of magnitude for the integrated space vehicle program. Figure 9 gives a graphical representation of the information presented in Table 5.

The overall unit payload transportation cost for the program should be noted here. With a total budget requirement of \$17.21 billion and a total space payload capability of 40,000 tons, the average cost per pound of effective payload in orbit will be approximately \$215. A comparison of \$215/lb in orbit with the VANGUARD cost of \$820,000/lb in orbit indicates a tremendous advancement in the art of space transportation. A review of Table 1 will show how the overall economy and performance of each proposed vehicle generation improves over the previous generation.

#### E. CONCLUSIONS AND RECOMMENDATIONS

On the basis of study performed in the preparation of this report, the

30

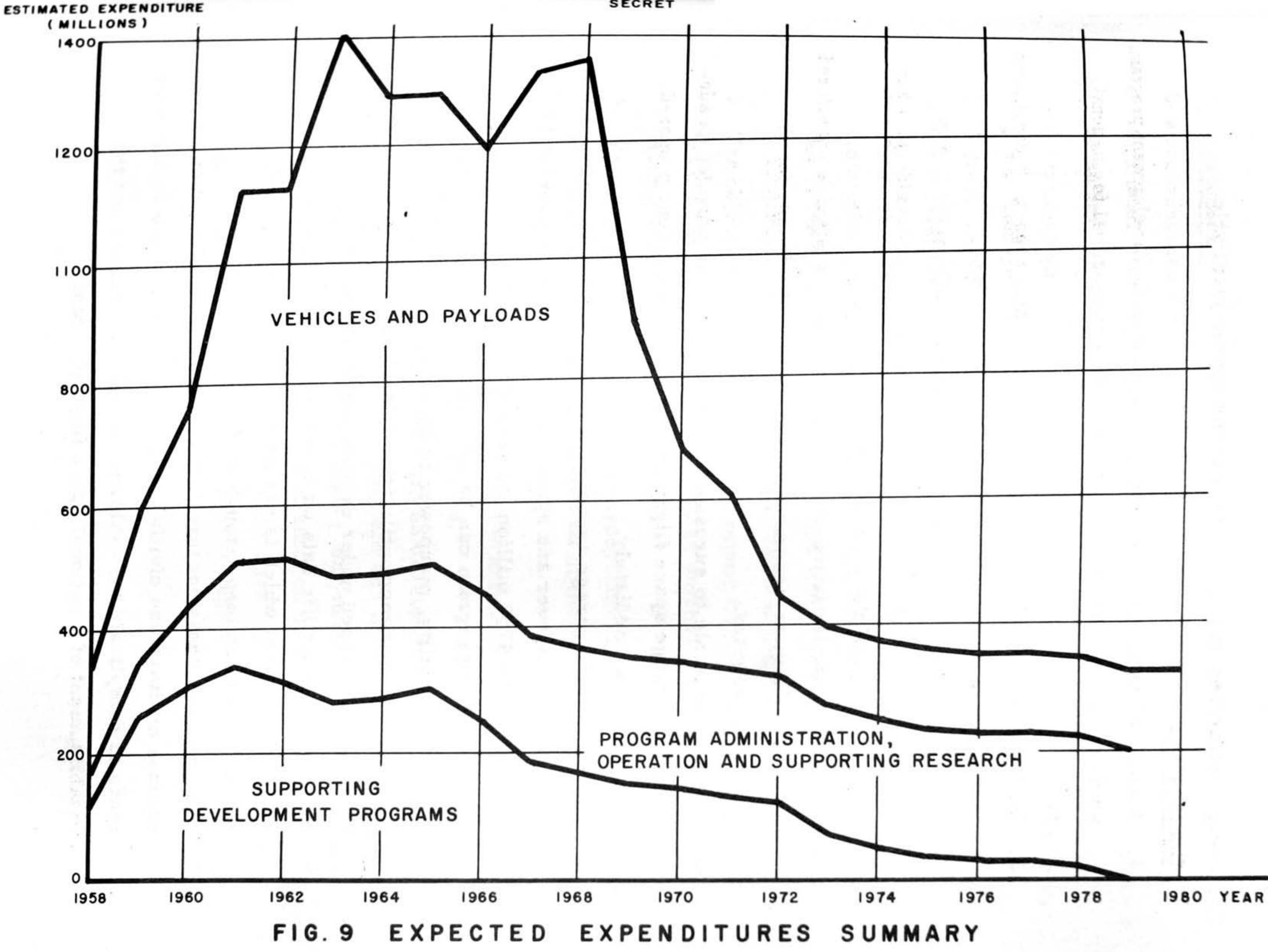
		1	r							9			100													
GEN	VEHICLE	MISSION	1958	1959	1960	1961	1962	1963	1964	10/5	10//	10/7	10/0							1074	1076	1077	1079	1070	1000	TOTAL
ı	1 A VANCUARD 1 B J UNO I	IGY SPACE RESEARCH SPACE RESEARCH	135	1.0		1	1702	1,05	1704	1965	1966	1967	1968	1969	1970	1971	1972	1973 1	974	19.2	1970	1977	1978	1979	1980	145
	11 A J UNO 11	SPACE RESEARCH SATELLITE		31			-										10.25				-				×	8
	II A JUNO II	LUNAR AND SPACE PROBE		20.0	5									I		) I										21
		LUNAR AND SPACE PROBE	5	7						1.1																12
		117L TEST VEHICLE	16	24		1																	[ ]			40
		BIOLOGICAL SATELLITE		30					1.1		1.1						-					1				30
n	II B THOR-ABLE	SPACE RESEARCH SATELLITE		11	60						a an							(install								71
	IIC JUNO IV	METEOROLOGICAL & SPACE RESEARCH		24	13	16	16	16	16	16	16	12														224
	IIC JUNO IV	COMMUNICATIONS SATELLITE ORBITAL RE-ENTRY TEST VEHICLE		24	19	24	32	16	10	10	10	67	8	8	8			1								105
	IIC JUNO IV	SATELLITE INTERCEPTION MISSILE		12	28	4	40	40	6	60	60						1									44 414
	IIC JUNO IV	LUNAR AND SPACE PROBE		12	19	7	48	48	60	60	60	24	6	6	6					1						38
		n na		-			-															25				
		RECONNAISSANCE		38	72	66	72	72									1. I									320
	ST CALLER A	ORBITAL RECOVERY		25	52	66										- 21										143
		LUNAR AND SPACE PROBE	-	10	42	10									1	6.3										62
		OR BITAL RECOVERY (DYNA-SOAR I)			-	125	99									1.41									1	224
		GLOBAL SURVEILLANCE SYSTEM			1.1	25	40	81			1															146
		OR BITAL SUPPLY CARRIER & RESEARCH		1	7	56	66	12		175	1.1	1											1. A			141
	III C MOD ATLAS	LUNAR AND SPACE PROBE		_	1.1	33	10	10	1.1					100												53
		ORBITAL CARRIER			120	63	90	44	44	44	29	19	10	10	10	10					1					
	OPTIMUM	GLOBAL SURVEILLANCE SYSTEM				-	1		60	30	27	27	27	27		10	10	10	10	10			1.1.1.1	10	10	463
	TITAN	COMMUNICATIONS SATELLITE						18	36	18	15	15	1000		27	27	27	27	27	27	27	27	27	27	27	495
	III E OR	METEOROLOGICAL & RESEARCH SATELLITE						22	0	22	10		15	15	15	15	15		15	15	1.1.1		1. A.	15	15	297
	III F ATLAS	SPACE OBSERVATION SATELLITE					18	22	l °		10	20	10	10	10	10	10	10	10	10	10	10	10	10	10	204
	mr <sup>o</sup> Arbas	LUNAR & IN TERPLANDARY PROBES	· · · · ·		16	26	52	1 **							1.1											40
	IVA OR IVB	SPACE DEFENSE MISSILE					32							-			-		-		-	-	<u> </u>		-	78
		EMERGENCY LINAR LANDING VEHICLE			- 3		1.1	Sec. 1.	185							111										335
		20 MAN INTERIM SPACE STATION					1			390					1.0	5										1075
IV		50 MAN PERMANENT SPACE BASE		1	1		1.3	200	135	90	78	78			1.1											381
- 0	ADDAU MAR ADADA	ORBITAL SUPPLY CARRIER		2.10			1	de				390	78	78	78	1.										624
	President CORPORTING	LINAR & INTERPLANETARY PROBES		2.1		30	72	120	78	39					103	-	1			1.5						344
-				-	1	-	-	100	26	0	0	150	462	198			100	200	-							936
		ORBITAL SUPPLY CARRIER		12	- 18					80	160	104	56	56	80	96	30	30	30	50	50	1 10 2 2 3 1	1000	50	50	1022
1.1.1.1		LUNAR SUPPLY CARRIER SPACE DEFENSE MISSILE		1.00	1							52	240	104	104	16	30	30	30	10	10	10	10	10	10	218 500
	VAORVB	INTERPLANE TARY RESEARCH VEHICLE											64	26	0	52	114.1						E I			142
	VAORVB	COMMERCIAL SPACE FLIGHT MISSIONS	NOT	FUND	ED B	GOV	ERNM	ENT	1								1									
	VEHICLE ANI	PAYLOAD PROGRAM COST	160	252	331	623	615	920	800	789				1.5	-	1		_	_	-						
							-	-		,	731	940	976	538	338	278	122	122	122	122	122	122	122	122	122	9395
ROI	ULSION SYSTI	EMS DEVELOPMENT PROGRAM COST	68	98	1 32	157	179	187	198	209	184	170	163	150	140	130	120	70	50	35	30	30	20			2520
CREV	ENGINEERIN	G DEVELOPMENT PROGRAM COST	4	7	8	8		9	11	6	5	3	3	2	2	1	1	1	1	z	1	1				83
VAV	CATION STR	MS DEVELOPMENT PROGRAM COST											1	12				10		-						
						-	-	-	10	10	,	1.1	19	-		_										85
GROU	IND AND FLIG	HT TEST FACILITY COST	33	140	154	160	115	75	65	75	60	10	14													887
UPP	ORTING RESE	ARCH	30	50	70	90	100	100	100	100	100	100	100	100	100	100	100	100	100	100	100	100	100	100	100	2140
PROC	RAM ADMINIS	TRATION AND OPERATION	20	40	60	80	100	100	100	100	100	100	100	100	100	100	100	100	100	100	100	100	100	100	100	2100
	T	DTAL		597		128	1127	1401	1204	1269	1185	1329	1342	890	680	600								-		
			163	941	103		1121	1.401	1 204	1.204			1.742	040	000	604	443	343	373	358	353	353	342	322	322	17,210

31

### SECRET

TABLE NO. 6: EXPECTED EXPENDITURES FOR TYPICAL SPACE FLIGHT PROGRAM -







following conclusions and recommendations appear justifiable:

### Conclusions

- A national integrated missile and space vehicle development program, as described in this report, is feasible and essential for national survival.
- Each generation of vehicles, as defined by this report, is considered necessary to accomplish the program objectives.
- 3. The immediate initiation of a development program for a large booster, in the 1.5 million-pound thrust class, is considered a key to the success of the proposed program.
- 4. The immediate initiation of a booster recovery system is considered necessary,from an economic and reliability standpoint, for the proposed program.
- 5. It will be possible to surpass the Soviet capability provided an adequate long-range space flight program, such as the one proposed, is instituted immediately.
- 6. The estimated average <u>annual cost</u> of the program described in this report (which is over and above the present missile program) will be approximately \$750 million for the next 23 years.
- 7. The proposed program can be achieved without upsetting the nation's economic stability, manpower balance, or draining the national resources if maximum utilization is made of existing teams and of hardware developed under existing and future missile programs.
- Most of the scientific data on upper atmosphere, space, and celestial body environment which is needed to solve the problems of space travel can be obtained through this program.
- 9. The use of inconsistent terminology and methods of solution by various military and civilian groups involved in space vehicle work tends to complicate the evaluation of various vehicles and the establishment of a national space flight program.

34

#### Recommendations

It is recommended that:

- A national integrated missile and space vehicle development program be authorized and initiated immediately.
- 2. A development program be initiated immediately for a booster in the 1.5 million-pound thrust class, with emphasis on early availability.
- 3. A development program for booster recovery be initiated immediately for at least the third, fourth, and fifth generation vehicles.
- 4. Long-range vehicle responsibility be assigned without delay to individual development teams, working under the direction and coordination of the NATIONAL AERONAUTICS AND SPACE AGENCY in conjunction with the ADVANCED RESEARCH PROJECTS AGENCY.
- 5. The objectives established by this report be accepted as goals for the national program, with particular emphasis on a manned lunar landing within the next nine years.
- Maximum use be made of the transportation provided by the program for all types of scientific exploration of the upper atmosphere, space environment, and celestial bodies.
- Necessary action be taken to make obsolete military vehicles available for space flight missions.
- 8. A scientific exploration program be developed at an early date in order that the space vehicle program and the scientific exploration program can be coordinated during individual development phases.
- 9. That terminology and methods of solution be standardized for use by all groups involved in space vehicle work, to enable the authorized agency to evaluate and select proposed space vehicles.

#### PART II

#### PROPOSED VEHICULAR PROGRAM: TECHNICAL SUMMARY

This part of the report is devoted to the presentation of background data required to support the information included in Part I. The schedule for each item presented below is compatible with the availability date required to fulfill the missions established in Part I.

Table 7 presents the schedule of each vehicle, by missions, and is broken down into preliminary design, engineering, R and D firing, and operational. The recommended satellite vehicle, payload stage, is given in Table 8 and includes the R and D and operational schedule, payload weights, number of vehicles required and the total cost for each configuration. All satellite vehicles required to accomplish the program objectives are included in this breakdown. The TERRA family of manned space stations is illustrated in Figure 10 and is included to indicate possible configurations. Table 9

presents the recommended lunar flight program and Figure 11 illustrates payload and budget requirements vs. time for performing a manned lunar landing via orbital refueling. The recommended interplanetary flight program required to support the national space effort is listed in Table 10 and indicates R and D and operational schedules, number of vehicles required and total mission cost. The required carrier vehicles to perform the program objectives are listed in Table 11 together with R and D and operational schedules and number of R and D vehicles required.

The payload capability envelopes for the five generations of carrier vehicles are plotted on Figure 12, with specific vehicles indicated within each envelope. This figure gives the proper perspective to each generation and indicates the necessity for each in order to cover the full payload spectrum with maximim utilization of each vehicle.

Table 12 gives the propulsion systems required to support the carrier vehicles listed in Table 11 and also includes additional systems which will be

37

 $\sim$ 

required for later generation vehicles as well as space-to-space vehicles. The navigation systems required to perform the space missions are listed on Table 13 together with schedules and system costs. Tables 14A and 14B give problem areas and expected expenditures for various aspects of the crew engineering phase of space flight which are required to enable man to survive and to perform a useful function in space. The ground and flight test facilities required to perform the program outlined in this report are listed in Table 15 in terms of the funds necessary to establish these facilities.

Although some of the information presented in Part II of this report is not within the intended scope of the working group, it was necessary to consider these items to make the proper assumptions on the vehicular portion of the program. Since this information was available it has been included to clarify the assumptions made and possibly be of assistance to other working groups of the committee.

## SECRET

38

20.3

				TABL	E NO.	7: S	P/
No	VEHICLE	MISSION	1958	1959	1960	1961	<b> </b> ,
r	I A- VANGUARD	IGY RESEARCH	 - -				-
2	I B-JUNO I	IGY RESEARCH SATELLITE AND LUNAR					
3	II A-JUNO II	RESEARCH					
4	II B- THOR ABLE	ORBITAL CARRIER AND SPACE VEHICLE	<u> </u>	-			
5	II C-JUNO IV	SPACE RESEARCH AND COMMUNICATIONS SATELLITE ORBITAL RE-ENTRY TEST	-			<u> </u>	
5	II C-JUNO IV					<u> </u>	
7	II C-JUNO IV	SPACE RESEARCH	-			<u> </u>	
8		SATELLITE INTERCEPTION	- - -			<u> </u>	
9		RECONNAISSANCE AND ORBITAL RECOVERY	:			<u></u>	
10	III A- ATLAS-117L	LUNAR AND SPACE PROBES	-			F	
11	III B	ORBITAL RECOVERY					
12	шс	GLOBAL SURVEILLANCE SYSTEM	-				
13	шс	ORBITAL SUPPLY CARRIER					
14	шc	LUNAR AND SPACE PROBE					
15	III D, E OR F	ORBITAL CARRIER					
16	III D. E OR F	GLOBAL SURVEILLANCE SYSTEM					
17	III D. E OR F	COMMUNICATION, SPACE OFFERVATION & RESEARCH SAT.					-
18	III D, E OR F	LUNAR AND SPACE VEHICLE	199				
19	IVA OR IV B	SUPPLY AND SPACE DEFENSE VEHICLES	-				E
20	IVA OR IV B	ESTABLISHMENT OF SPACE STATIONS	-				-
	A State of the state	LUNAR AND INTER- PLANETARY PROBE			•••••		F
1.0		SUPPLY AND SPACE DEFENSE VEHICLES	1				F
23	VA OR VB	LUNAR AND INTER- PLANETARY PROBE	-				ŀ
24	VA OR VB	COMMERCIAL SPACE					-
		EXPERIMENTAL SPACE				· · · · · _	-
25	TERRA I	STATION-4 MEN & INSTRUMENTS INTERIM SPACE STATION-				•••••	
20	TERRA II	20 MEN AND INSTRUMENTS PERMANENT SPACE STATION		-			•••
27	TERRA III	50 MEN AND INSTRUMENTS INTERORBIT RESCUE		-			
21	FERRY 1	FERRY VEHICLE LUNAR SHIP WITH	-				
29	LUNA I	LANDING CAPABILITY LUNAR SHIP WITH					
30	LUNA II	LANDING CAPABILITY MARS SPACE SHIP WITE					
31	MARS I	SURFACE EXPLORATION					
32	VENUS I	RESEARCH					

		TABL	E NO.	7: S	PACE	VEHI	CLE D	Ð
	1958	1959	1960	1961	1962	1953	1954	ļ,
	-							L
AR	· 							T
ND		-						F
D	-					2		
TEST								Γ
	-			-				
PTION	-  -  -	<u> </u>		<u> </u>				192
D						3		F

\_\_\_\_

\_

----

---

\_\_\_\_

And in case of the local division of the loc

NAME OF TAXABLE PARTY.

\_

1.400

......................

# SECRET

## and a set of the set of the set of 1965 1966 1967 1968 1969 1970 1971 1972 1973 ----- PR ---EN-----OPI \_ \_ \_ and the second second -the second second and the second s termine in column is surface in surface in a No. of Concession, Name of Street, or other 1 (Cr. 201 Statements and in case of the local data in the COMPANY OF TAXABLE a state of the sta the second design of second in the second is the second second in the second seco the set the summaries has second a second design of the second se A DECK OF THE OWNER. And Personal Property and Personal Property and Personal Property and Personal Per Personal P Statistics in the ............................. -----SECRET

EVELOPMENT PROGRAM SCHEDULE

3	1974	1975	1976	1977	1978	1979	1980		
	LIMIN	ARY D	DESIG	N					
1	D FIR	NGS							
	RATIC	NAL	As a second second						
		1				5			
			1 i z i i						
-									
							1		
							-		
	1.15						<u></u>		
							L		
		Ю́я П							
					Б., <sup>У</sup> .,				
I	1.200	No.		Î					
İ									
1					and the second s	31.51			
İ						Section 1			
ł									
						and and and and and and and and and and			
ł					6.3				
ł									
ł									
ł									
ł									
ł	1.20	124 - 1 124 - 1		-					
l	36 B.	120.20							

100

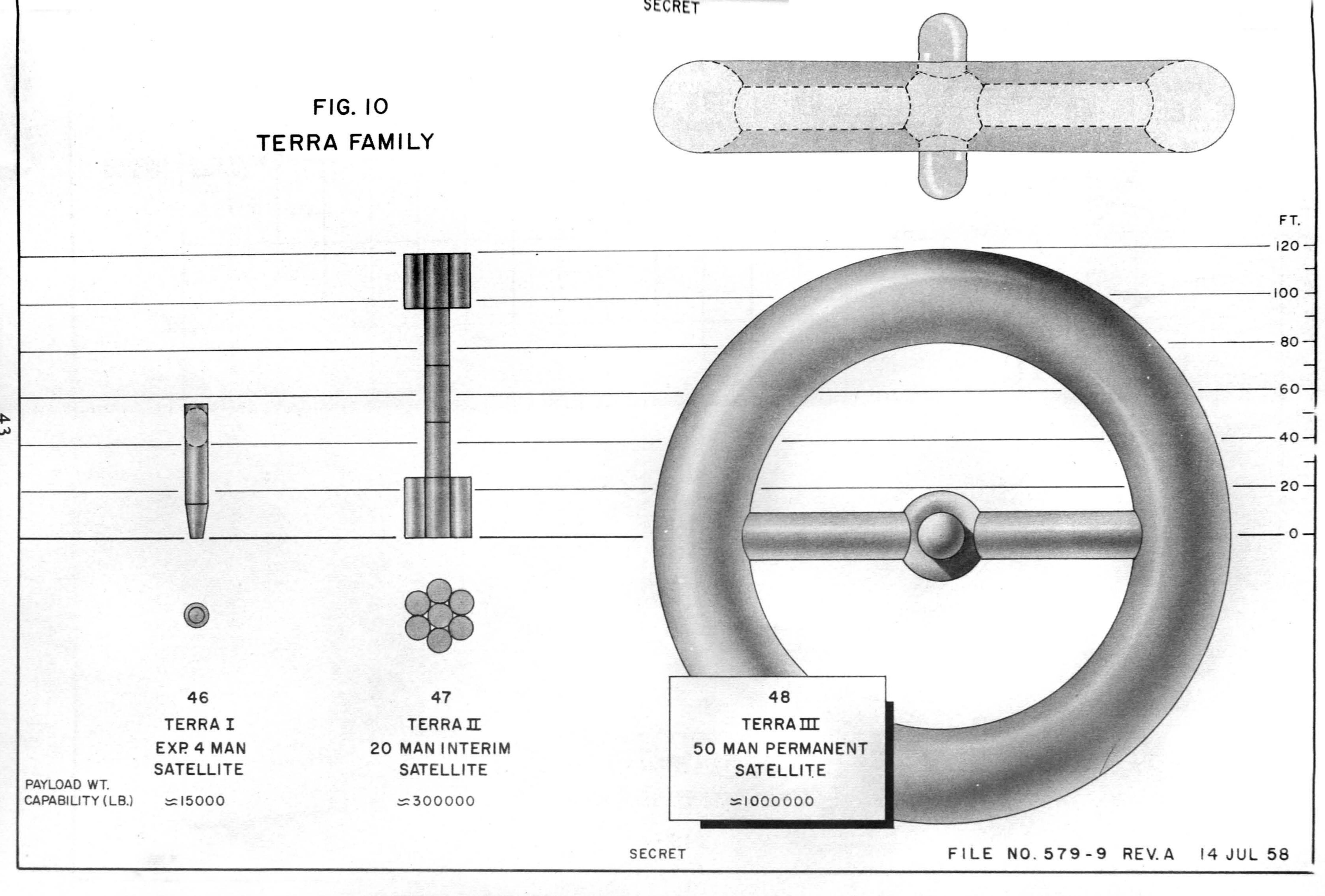
NO.		CARRIER	MISSION	R & D PHASE	OPER. PHASE	SINGLE WEIGHT	NUMBER OF VEHICLES	COST OF SINGLE SAT. or PAYLOAD	TOTAL PAYLOAD CAPABILITY	TOTAL COST	TEAM
	Mur.	VENICLE				(POUNDS)	2 4 4 - 0	(MILLIONS)	(POUNDS)	(MILLIONS)	
1	CIV	IA	RESEARCH (VANGUARD)	1955/58	1958	3.5-21.5	2 + 6 = 8		136	8	NRL
2	CIV	IB	RESEARCH (EXPLORER)	1956/57	1958	18.5-35	5	1	120	5	JPL/ABMA/UNIVERSITY OF IOWA
3	MIL	пв(2)	RECONNAISSANCE	1957/59	1959	300	5	5	1,500	25	LOCKHEED/PHILCO
4	CIV	ЦВ (2)	BIOLOGICAL RESEARCH	1958/59	1959	300	5	2	1,500	10	AF BIOLOGICAL DIVISION
5	CIV	IIA	RESEARCH	1958/59	1959	130	2	1.5	260	3	ABMA/JPL/NACA
6	CIV	II B (2)	RESEARCH	1958/59	1959/60	300	14	2.5	4, 200	35	AIR FORCE/NAVY
7	CIV	пс	METEOROLOGICAL & RESEARCH	1959/60	1960/70	2000	38	1	76, 000	38	ABMA/RCA/SIGNAL CORPS
	MIL	пс	COMMUNICATION SATELLITE	1959/61	1962/63	2000	21	1	42,000	21	SIGNAL CORPS
l °		пс	RE-ENTRY TEST VEHICLE	1959/60	1960/61	2500	6	1	15,000	6	ABMA/COOK
9	MIL		SATELLITE INTERCEPTION	1958/60	1961/70	2000	117	1	234, 000	117	ABMA/AVCO
10	MIL	пс	CONTRACTOR STRUCTURES AND STRUCTURE	1957/62	1961/63	2500	44	2	110,000	88	LOCKHEED/PHILCO
11	MIL	ША	RECONNAISSANCE	1958/60	1960/61	3000	20	2	60,000	40	CONVAIR + ?
12	MIL	ша	ORBITAL RECOVERY	1958/00	1900/01	5000	1.0		126 000	110	MARTIN/BELL OR BOING/NAA
13	MIL	шв	WINGED ORBITAL RECOVERY (DYNA-SOAR I)	1958/62	1961/62	6000	22	5	126, 000	110	MARTIN, DEED OR DOING, MET
1.4	MIL	шс	GLOBAL SURVEILLANCE	1959/61	1961/63	9000	14	5	126,000	70	CONVAIR + ?
14		129030420	SUPPLY AND RESEARCH	1959/61	1961/63	9000	22	2	198,000	44	CONVAIR + ?
15	CIV	шс		1960/62	1963/80	10000	77	2	770,000	154	
	MILCIV	A STATE OF A STATE OF A STATE OF A STATE OF A STATE OF A STATE OF A STATE OF A STATE OF A STATE OF A STATE OF A	SUPPLY AND DEVELOPMENT	1998 - Carl	10.00	10000	72	4	720,000	288	
17	MIL	ШF	GLOBAL SURVEILLANCE	1962/64	1965/80	0.623/1994/200	76	1	760,000	76	
18	MIL	ШF	COMMUNICATION	1962/63	1964/80	10000	40	2	400,000	80	
19	CIV	ШF	METEOROLOGICAL & RESEARCH	1962/63	1963/80	10000	6	2	60,000	12	
20	MIL	ШF	SPACE OBSERVATION	1961/63	1963	10000		-	-11 Mill 1 March 1	200	
21	MIL	IV .	SPACE DEFENSE	1961/63	1964/70	25000	40		1,000,000		
22	MILCIV	IV	INTERIM SPACE STATION	1962/64	1964/80	25000	54	3	1,890,000	162	
23	MILCIV	IV	PERMANENT SPACE BASE	1965/67	1967/80	35000	88	3	3, 080, 000	264	
24	MILCIV	IV	SUPPLY AND DEVELOPMENT	1959/63	1963/65	35000	44	2	1,540,000	88	
25	MIL	v	SPACE DEFENSE	1964/68	1969/80	100000	32	10	3, 200, 000	320	
26	CIV	v	ORBITAL SUPPLY	1963/67	1968/80	150000	242	1	36, 100, 000	242	
27	CIV	v	COMMERCIAL TRAVEL	1967/71	1972/80	150000	232	-	34, 800, 000	0	

. .

#### TABLE NO. 8: RECOMMENDED SATELLITE VEHICLE PROGRAM

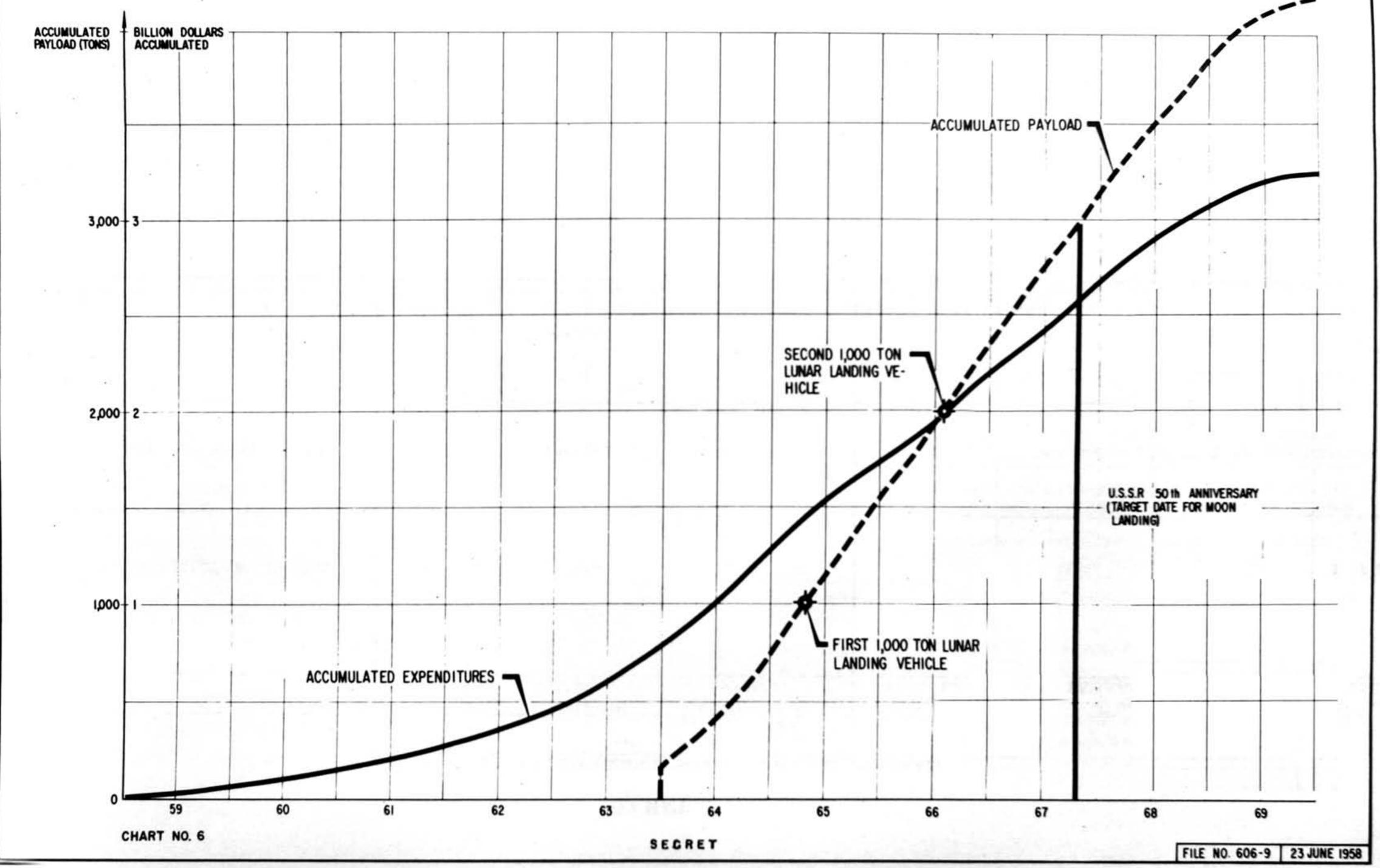
Na	CARRIER VEHICLE	MISSION	R & D PHASE	PERATIONAL PHASE	SINGLE PAYLOAD WEIGHT	이 이 것을 잘 알았는 것을 것을 것 같아. 것 같아요. 이 것 같아요.	COST OF	TOTAL PAYLOAD CAPABILITY	TOTAL	TEAM
1	ПВ(1)	LUNAR PROBE	1958	1958	32	3	\$ İ Mill.		<b>\$</b> 3 Mill.	NOTS
2	II A	LUNAR PROBE	1958/59	1958/59	15	2	1 Mill.	30	2 Mill.	JPL
3,	пс	LUNAR LANDING	1958/59	1959/60	400	4	5 Mill.	1,600	20 Mill.	JPL
4	ША	LUNAR LANDING	1959/60	1959/60	2000/500	3	6 Mill.	2,000	18 Mill.	
5	шс	LUNAR SOFT LANDING	1959/61	1961/62	800	3	6 Mill.	2, 400	18 Mill.	
6	III F	LUNAR LANDING	1959/61	1961/62	1000	2	6 Mill.	2,000	12 Mill.	
7	IV	EMERGENCY LUNAR LANDING	1960/64	1965/66	25000	212	0.5 Mill.	53,000,000	106 Mill.	2
8	IV	LUNAR PROBES	1961/63	1963/64	5000	5	10 Mill.	25, 000	50 Mill.	
9	v	LUNAR SUPPLY CARRIER	1964/69	1970/80	50000	68	1 Mill.	3,400, 000	68 Mill.	

#### TABLE NO. 9: RECOMMENDED LUNAR FLIGHT PROGRAM





# FIG. II TYPICAL MANNED LUNAR LANDING PROGRAM VIA ORBITAL REFUELING



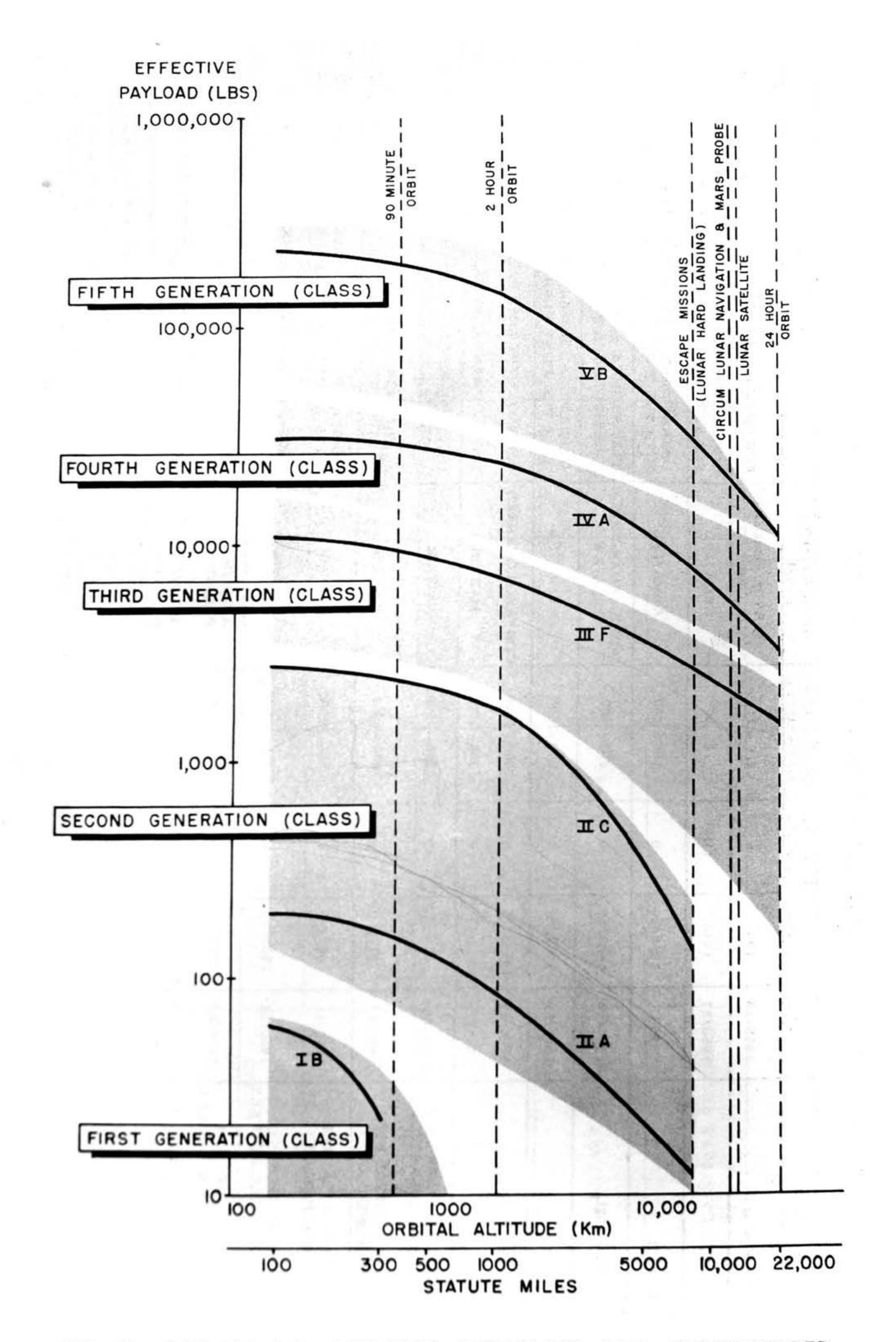
### TABLE NO. 10: RECOMMENDED INTERPLANETARY PROGRAM

No.	CARRIER VEHICLE	MICCION	R & D PHASE	OPERATIONAL PHASE	SINGLE PAYLOAD WEIGHT	NUMBER OF VEHICLES	-COST OF SINGLE PAYLOAD	TOTAL PAYLOAD CAPABILITY	TOTAL COST
1	III A	INTERPLANETARY PROBE	1959/60	1960/61	2,000	3	\$ 6 Mill.	6,000	\$ 18 Mill.
2	шс	INTERPLANETARY PROBE	1960/61	1961/62	2,500	2	6 Mill.	5,000	12 Mill.
3	ШF	INTERPLANETARY PROBE	1959/61	1961/62	4,000	4	6 Mill.	24,000	24 Mill.
4	IV	INTERPLANETARY PROBES	1961/63	1963/64	4,000	153	2 Mill.	16,000	306 Mill.
5	v	INTERPLANETARY RESEARCH VEHICLE	1965/68	1968/71	30,000	10	10 Mill.	300, 000	100 Mill.

SECRET

TABLE NO. 11 RECOMMENDED SPACE VEHICLE DEVELOPMENT PROGRAM

GENE-		NAME	R & D PHASE	OPER. PHASE	NO. OF R&D MISSILES	SIN. PAYLOAD CAPA JILITY	DEVELOPMENT TEAM	REMARKS
	<b>I</b> A	VANGUARD	1955/58	1958	6	3.5 - 21.5	MARTIN/AEROJET GE/GRAND C.	FOR INITIAL IGY PROGRAM
1	ΙB	JUNO I	1956/57	1958	(3)	18 - 35	ABMA/JPL	THREE JUPITER-C (3 STAGES) FLIGHTS FOR JUPITER NOSE CONE PROGRAM
	II A	JUNO II	1958	. 1958/59	0	100 - 200	ABMA/JPL	OPERATIONAL MISSIONS BEGINNING WITH THE FIRST FLIGHT TEST
п	ΠВ	THOR - 117L	1957/58	1958/59	0	200 - 400	DOUGLAS/LOCKHEED BELL/RW	TEST VEHICLE FOR 117L PAYLOADS AND BIOLOGICAL PAYLOADS
	пс	JUNO IV	1958/59	1959/80	0	500 - 2500	ABMA/JPL	OPERATIONAL MISSIONS BEGINNING WITH THE FIRST FLIGHT TEST
	ША	ATLAS - 117L	1956/59	1959/63	0	2000 - 3000	CONVAIR/LOCKHEED	DEVELOPMENT COST PAID BY MILITARY PROGRAM
	and/or III B	TITAN	1955/59	1960/62	0	1000 - 3000	MARTIN	DEVELOPMENT COST PAID BY MILITARY PROGRAM
	шс	MODIFIED ATLAS WITH HI-E PROPELLANT	1958/60		10	3000- 9000	CONVAIR	H <sub>2</sub> /O <sub>2</sub> 20K POWER PLANT HAS TO BE DEVELOPED (LISTED IN ENGINE PROGRAM)
	and/or III D	MODIFIED TITAN WITH HI-E PROPELLANT	1959/61	1962/64	10	3000 - 6000	MARTIN	F <sub>2</sub> /N <sub>2</sub> H <sub>4</sub> 12K POWER PLANT IS ALREADY UNDER ACTIVE DEVELOPMENT (LISTED IN ENGINE PROGRAM
ш	ше	OPTIMUM ATLAS FOR MAXIMUM PAYLOAD	1959/61	1962/80	5	5000 - 12000	CONVAIR	MODIFICATION FROM 2 x 150K + 80K BOOSTER TO 3 x 165K BOOSTER + HIGH ENERGY UPPER STAGES
	and/or III F	OPTIMUM TITAN (HE) WITH BOOSTER RECOVERY	1960/62	1963/80	5	5000 - 10000	MARTIN	ECONOMY CARRIER WITH BOOSTER RECOVERY WITH MAXIMUM FLEXIBILITY IN MISSIONS
IV	IV A or	RECOVERABLE 1500K BOOSTER + 500K + 80K HI-E	1959/62	1963/70	16	25000-35000	ABMA/NAA PROPOSAL	BASIC CARRIER VEHICLE IN THE LARGE PAYLOAD CLASS
.,	IV B	9 x 165K ATLAS P.S. + 3 x 165K + 40K HI-E	1960/62	1963/70	?	25000-35000	CONVAIR PROPOSAL	ALTERNATE CARRIER VEHICLE IN THE LARGE PAYLOAD CLASS
v	V A and	2 (to 4) x 1500K + 1500K	1961/66	1968/80	12	50000-150000	MARTIN PROPOSAL	RECOVERABLE FIRST AND PAYLOAD STAGE
	V B	2 (to 4) x 1500K + NUCLEAR PROPELLANT	1961/68	1968/80	20	100000-250000	CONVAIR PROPOSAL	FULLY RECOVERABLE SYSTEM IF FEASIBLE



#### FIG. 12 - PAYLOAD VS. ALTITUDE CAPABILITY FOR RECOMMENDED SPACE VEHICLE DEVELOPMENT PROGRAM

SECRET

### TABLE NO.12 RECOMMENDED PROPULSION SYSTEM DEVELOPMENT PROGRAM

PROJECT NO.	THRUST LEVEL	PROPELLANTS	R & D PHASE	OPER PHASE	R & D COSI ESTIMATE
1	380K (SL) E-1	LOX/RPI	1956-61	1961-70	60
2,	CLUSTER 4 x 380K (SL)	LOX/RPI	1958-61	1961-70	0
3	1500K (SL)	LOX/RPI OR HYDRAZINE	1956-64	1964-85	180
4	CLUSTER 2 OR 4 x 1500K (SL)	LOX/RPI OR HYDRAZINE	1960-65	1965-87	0
5	6K (VAC) VERNIER	SPACE STORABLE PROPELLANT	1958-59	1959-70	4
6	45K (VAC) PRESSURE FED	HIGH ENERGY PROP. $(N_2O_4/N_2H_4)$	1958-61	1961-70	6
7	100K (VAC)	SPACE STORABLE PROPELLANT	1960-63	1963-75	50
8	500K (VAC)	SPACE STORABLE PROPELLANT	1960-66	1966-80	50
9	12K (VAC)	LF <sub>2</sub> /HYDRAZINE	1958-63	1963-75	25
10	20K (VAC	$H_2/O_2$	1959-60	1961-70	20
11	80 TO 100K (VAC)	LF <sub>2</sub> /HYDRAZINE	1958-63	1963-75	50
12	500K (VAC)	LF <sub>2</sub> OR SIMILAR/HYDRAZINE	1960-65	1965-77	60
13	500 TO 1000K	NUCLEAR HYDROGEN HEAT EXCHANGER	1957-66	1967-?	360
14	0.001 TO 1K (VAC)	ION-DRIVE*	1957-?	?	200
15	0.001 TO 1K (VAC)	ARC-THERMO*	1958-?	?	200?
16	0.001 TO 1K (VAC)	MAGNETO-HYDRO*	1958-?	?	300 ?
17	0.001 TO 1K (VAC)	THERMONUCLEAR	1958-?	?	750?
*	REQUIRE ELECTRICAL POWER	SOURCE	1958-?	?	200?

# TABLE NO. 13 RECOMMENDED SPACE NAVIGATION DEVELOPMENT PROGRAM

No	. Mission	Gen.	Navigation Task	Time For	Application
1	TV and Communication System with Spin Sta- bilized Satellite No Recovery	л ц	Spin rate control.	1958	1958/59
2	Close-to-Moon Path TV Mission. No Recovery.	п	Spin reduction control. RF transmission tests.	1958/59	1959
3	Moon Landing - Hard.	ш	Precise attitude control and guidance on ascend- ing phase. No control after cutoff of last stage.	1958/59	1959
4	Moon Landing - Soft	II III IV	Ascending phase as in 3. Attitude control by jet nozzles with horizon seeker. RF altimeter for retro-rocket control.	1958/60	1959/60
5	Retrievable Instrument Satellite.	II III	Ascending phase as in 3. Attitude control by jet nozzles with horizon seeker. Ignition of retro- rockets by command sig- nal from ground.	1958/59	1959/60
6	Retrievable Satellite. Animal Recovery.	II	Continuous 3-axis attitude control. Partially earth- and partially space-fixed control. Horizon seeker. Star seeker. Stabilized platform with supervision. Control and guidance over re-entry as in 5.	1958/60	1959
7	Forerunner of Manned Satellites. Animal Recovery	ш	Continuous 3-axis attitude control and re-entry. Guidance as in 6.	1958/63	1960/62
8	Manned Satellite 6G Maximum Allowance.	ш IV	Same as 7 above.	1963	1961
9	Space Station Estab- lishment.	III IV V	Approach guidance and control. Space station spin control. Spin axis control. Return alignment problems.	1960/66	1964

Mission	Year	Time of weightlessness	Suits: Bail-out (B) Space (S) Moon (M)	Oxygen: Bottled (B) Regenerative (R)	Water: Bottled (B) Regenerative (R)	Waste: Stored (S) Ejected (E)	Food: Tubes (T) Kitchen (K)	Temperature: Controlled (C) Heater (H)	Air: Decontamination (D)	Protection: (P) Cosmic rays and meteors	Monitoring: TV & Tele. Continuous (C) Intermittent (I)	Air lock for vehicle exit: Hatch (H)	Food production: Algae (A)
Man in Rocket	1959	6 min	В	в	В	S	-	-	-	- 7	С	-	
Man in X-15	1959	min	В	в	В	S	-	-	-	-	С	-	(
Animals in satellite	1959	hrs		в	В	. S •	Т	С	-	-	С	-	-
Animals in satellite	1959	wks	р К <del>-</del> С	В	в	E	Т	С	D	Р	I	-	-
Man in satellite	1960	hrs	В	В	В	S	T or K	С	-	-	С	-	
Man in satellite (winged)	1962	hrs	B	в	в	5 <b>S</b>	Т	С	-	-	С	-	•
4-Man satellite	1962	days	B&S	в	B	S or E	т	С	D	Р	С	н	-
Man around moon	1964	days	в	в	в	E	Т	н	D	Р	I	-	-
20-Man satellite	1966	days- wks	B&S	R	R	E	T&K	С	D	Р	I	н	
Moon station	1967	days- mos	B&M	R	R	E	ĸ	н	D	Р	I	н	•
50-Man satellite	1968	mo-yr	B&\$	R	R	E	к	С	D	P	I	н	•
Moon expedition	1972	wks	B&M	R	R	E	к	н	D	P	I	н	-
Planetary probes	1972	mo-yr	B&S	R	R	E	к	с	D	Р	1	н	-
Perm. moon satellite	1973	mo-yr	B&S	R	R	E	к	н	D	Р	1	н	A
Planet landing	1977	yrs	B&S	R	R	E	к	н	D	Р	I	н	A

51

3

TABLE NO. 14 B: RECOMMENDED CREW ENGINEERING PROGRAM COST ESTIMATES

No.	Task	Capsule Volume (cu ft)	Year	Total Man Years	Cost (millions)
1	Capsules for animals (hours)	1 to 10	1959	15	\$ 0.3
2	Suits: bail-out		1959	5	0.1
3	Air decontamination (animals)		1959	2	0.04
4	Protection against meteors and cosmic rays (animals)		1959	5	0.1
5	TV and telemeter monitoring (preliminary)		1959	100	2.0
6	Waste (storage)		1959	20	0.4
7	Food (tubes)		1959	50	1.0
8	Temperature (control)		1959	20	0.4
9	Capsules for animals (weeks)	20 to 50	1959	50	1.0
10	Capsules for man (hours)	50	1960	50	1.0
11	TV and telemeter monitoring (complete)		1960	300	6.0
12	Capsules for man (days)	150	1962	100	2.0
13	Water regeneration		1962	50	1.0
14	Waste (ejection)		1962	200	4.0
15	Air decontamination (humans)		1962	50	1.0
16	Protection against meteors and cosmic rays (humans)		1962	100	2.0
17	Temperature (heating system)		1964	300	6.0
18	Capsules for man (weeks)	5,000	1966	300	6.0
19	Suits: work in space (bottle suit)		1964	100	2.0
20	Oxygen regeneration (chemical or biological)		1966	100	2.0
21	Food (space kitchen)		1966	500	10.0
22	Air lock for vehicle escape		1966	100	2.0
23	Suits: moon		1967	150	3.0
24	Capsules for man (mos & yrs)	5,000,000	1968	600	12.0
25	Food production (algae)		1973	500	10.0
26	Suits: planets		1977	150	3.0

# TABLE NO. 15: RECOMMENDED GROUND AND FLIGHT TEST FACILITY PROGRAM

	CARRIER VEHICLE	1958	1959	1960	1961	1962	1963	1964	1965	1966	1967	TOTAL
IES.	IB	2.5										2.5
SHLTES	пс		3									3
FAC	ША&С	18	30	12								60
EST.	ШD	2	10	10	5							27
T UN	III E OR F	4	20	20	15	10	10	5	5			89
ROUND	IV A OR B	1	35	15	10	5	5	5	5			81
GR	V A OR B		10	25	25	20	15	10	5	5		115
ITIES	п	2	4	2				*			-	8
E	ш	4	8	10	15	10	5	5	5			62
TEST FA	IV			10	20	20	10	10	5	5	а) 	80
	v							20	40	40	10	110
FLIGHT	EQUATORIAL LAUNCHING SITE		20	50	70	50	30	10	10	10		250
тс	TAL	33.5	140	154	160	115	75	65	75	60	10	887.5

5

.



#### APPENDIX A

In performing the background study required to outline a national integrated missile and space vehicle development program it was necessary to collect all available information on the present and proposed military missile program. A summary of this information is presented below in the form of tables on typical missile development schedules, missile firing rates, and missile production requirements for all of the present or proposed missile systems.

.



# SECRET

,

0	VEHICLE	MISSION	1958	1959	1960	1961	1962	1963	1964	1965	1966	1967	1968	1969	1970	1971	1972	1973	1974	1975	1976	1977	1978	1979	198
1	REDSTONE	SRBM				<u> </u>						÷							-						
2	JUPITER	IRBM			_						+ - r <sub>e</sub>			÷.			×		5	AL 1					
3	THOR	IRBM			=-				_		-	18						1.1							
4	ATLAS	ICBM															-								
5	TITAN	ICBM				=-														-		-			
6	POLARIS	IRBM						_																	
7	NIKE-ZEUS	ANTI-MISSILE				-		=	_						_										-
8	PERSHING	MRBM						_	_						_										<u> </u>
9	MINUTE-MĄN	2nd GEN. ICBM																							+
0	NIKE-SIM																			_					

56

×.....

.

#### SECRET

#### TABLE NO. A 1: TYPICAL MISSILE DEVELOPMENT PROGRAM SCHEDULE

1. 10

÷.

.

No	VEHICLE	MISSION		1958	1959	1960	1961	1962	1963	1964	1965	1966	1967	1968	1969	1970	1971	1972	1973	1974	1975	1976	1977	1975	1979	1980	TOTAL
	REDSTONE	SR BM	R&D	33 11				_													_						20
1			o		00	0011	00	00	0011																		
2	JUPITER	IR BM	R&D	1 Z 1 3	4336	6 0 00							-						NOT	E- : Q	UART		st 3r and 4t	4	OLLOY	vs:	
			0	ĺ			0011	0011	0 0 1 1												-				<u> </u>		
3	THOR	IR BM	R & D		64 44						•		4				-							1	1	1.01	53
1			0				0011	00	00	0011	0011						-										
4	ATLAS	ICBM	R & D	44 35	66 57	and the second sec	63 60										-	1						1.1			. 15
1			0	The Fr				0011	00	00	00	00	00					1				_		1.1		-	
5	TITAN	ICBM	R & D			66 66	1. 1.		110																		66
1			0		1			0011	00.		1925-979 M	0011			1		Des 1	10.45	4								
6	POLARIS	IRBM	R&D			33 45 39 51							all a							1	4	1.000	3				522
Ĩ			1	1		1.0			11	11	11	11	11	11	11	11	11	11	11	11	11	11	11	11		11	
7	NIKE-ZEUS	ANTI-MISSILE	R & D		0809	1.1200.11		14 15 11 15																			261
t			0				_			11	11	11	11	11	11	11	11	11	11	11	11	11	11	11	11	11	8
8	PERSHING	MRBM	R & D			The State Country of the	12 12	A STATE OF A STATE OF A STATE OF A STATE OF A STATE OF A STATE OF A STATE OF A STATE OF A STATE OF A STATE OF A																			168
Ī			0						11	11	11	11	11	11	11	11	11	11	11	11	11	11	11	11	11	11	
,	MINUTE-MAN	2nd GEN. ICBM	R & D	÷					36																		144
I			0		1							0011	00	00	00	00	00	0011	0011	0011	00	00	00	00	0011	00	
。	NIKE-SIM	SATELLITE INTERCEPT	R & D								15 15 15 15	11										L.	. 9.6				177
Τ			0	1.1								0011	0011	0011	00	00'	00	00	00	00	00	00			00		
_			TOTAL	66	173	302	273	145	112	114	120				16	16	16	16	16	16	16	16					1551

TABLE A 3:

No.	TYPE	1958	1959	1960	1961	1962	1963	1964	1965	1966	1967	1968	1969	1970	1971	1972	1973	1974	1975	1976	1977	1978	1979	1980	TOTAL
1	REDSTONE	57 66	66 #66	66 66	66 66	66 66																			120
2	JUPITER		4 10 9 11			4					100				<b>1</b> 52		0.3		55						8 <b>9</b>
3	THOR	A CONTRACTOR OF	1.		15 15 15 15						-		-									l.			223
4	ATLAS		66 57	77 86	63 60					fi <sup>2</sup>	15														83
5	TITAN	0 1 0 3	36 56	66 66	66 66	66 66	55 55	55 55																	136
6	POLARIS	03	9 21 15 27	30 30 30 30	30 30 30 30	30 30 30 30	30 30 30 30	30 30 30 30	30 0 30 0		-					and a		4							742
7	NIKE-ZEUS		0809				and the second sec			54 54 54 54	and the second second second second second second second second second second second second second second second				34	1		225							1063
8	PERSHING									30 30 30 30													1.4		1031
9	MINUTE-MAN	1														24 24 24 24								24 24 24 24	1572
10	NIKE-SIM						1. 1. 1. 1. 1. 1. 1. 1. 1. 1. 1. 1. 1. 1	24 24 24 24		15 15 15 15						1									315
	TOTAL	80.	215	336	387	407	443	5 <b>24</b>	576	492	336	216	216	156	96	96	96	96	96	96	96	96	96	96	5374
10	a star of the second				-		1							20		1									fotizerre Fotizerre

SECRET

#### TYPICAL MISSILE PRODUCTION REQUIREMENTS

# **SPECIAL COMMITTEE ON SPACE TECHNOLOGY**

# National Advisory Committee for Aeronautics (NACA) (1958)



- 1 DR. E.R. SHARP, Director, NACA Lewis Flight Propulsion Laboratory
- 2 COL. NORMAN C. APPOLD, USAF, Air Research and Development Command
- 3 ABRAHAM HYATT, Chief Scientist, Bureau of Aeronautics, Department of the Navy
- 4 DR. HENDRIK W. BODE, Vice President, Bell Telephone Laboratories, Inc.
- 5 DR. W. RANDOLPH LOVELACE II, Director, Lovelace Foundation for Medical Education and Research
- 6 S.K. HOFFMAN, General Manager, Rocketdyne Division, North American Aviation, Inc.
- 7 DR. MILTON U. CLAUSER, Director, Aeronautical Research Laboratory, Ramo-Wooldridge Corp.
- 8 H. JULIAN ALLEN, Deputy Director, NACA Ames Aeronautical Laboratory
- 9 ROBERT R. GILRUTH, Assistant Director, NACA Langley Aeronautical Laboratory
- 10 J.R. DEMPSEY, Manager, Astronautics Division of General Dynamics Corp.
- 11 CARL B. PALMER, Technical Secretary to Committee
- 12 DR. H. GUYFORD STEVER, Associate Dean of Engineering, Massachusetts Institute of Technology Committee Chairman
- 13 DR. HUGH L. DRYDEN (ex officio) Director, National Advisory Committee of Aeronautics
- 14 PROF. DALE R. CORSON, Cornell University
- 15 DR. ABE SILVERSTEIN, Deputy Director, NACA Lewis Flight Propulsion Laboratory
- 16 DR. WERNHER VON BRAUN, Director of the Development Operations Division, Army Ballistic Missile Agency

