TE MISSILE SPACE WEEKLY

Melpar Studies Plasma Modulation

Satellite Weather Forecasts by '65 .... Tungsten Nozzles by Vapor Deposition . Latest Edition of M/R's Astrolog ..... 20

AN AMERICAN AVIATION PUBLICATION

### 20 Reasons

5

6

7

8

9

10

11

12

13

14

15

16

17

for using Hadley cryogenic fluid controls in new hydrogen super-thrust missiles

Nineteen of the reasons are the proven performance of Hadley valves and regulators —many of which operate under cryogenic conditions—at nineteen key control points on the Atlas ICBM. It's as tough a task of pressure regulation as has yet come along.

<sup>18</sup> For instance – the main regulatory and relief valves for the LOX tank must accurately control a widely varying flow rate of hard-to-contain helium under a temperature span of 550°F.
20 Demonstrated control capability in cryogenic and other conditions—combined with precise fabrication, extensive in-plant development testing and continual applied research—means that Hadley is uniquely able to assist in developing pressure system specifications for new liquid hydrogen systems. If your concern is fluid control at low temperature with high reliability, check Hadley first. Write for Information File MR-1095-1.



openings exist for qualified engineers

1427 SOUTH GAREY AVENUE, POMONA, CALIFORNIA

## Immediate openings on Dyna Soar and Minuteman for Electrical/Electronic Engineers

Two of the advanced projects on which Boeing is a major contractor are the Dyna Soar boost-glide vehicle and the Minuteman solid-fuel ICBM. The steady expansion of these ong-range programs at Boeing has created openings for six electrical/electronic engineers. Salaries are \$10,000 and up lepending upon background.

#### Electrical / Electronic Materials and Processes Engineers

Four assignments available, entailing the preparation of electrical/electronic manufacturing process specificaions which describe engineering requirements for shop manufacture of electric wiring installations and electronic packaging. Preparation of material and component specifications for electrical materials such as insulated wire and cable, connectors, and wiring devices. Development of improved electrical installation techniques to suit new applications in missiles and aircraft, and prove suitability of new techniques, materials, and wiring components by laboratory test. Duties include coordination with design engineers, manufacturing, quality control, purchasing and vendors. Requirements are a B.S.E.E. degree, and two to six years of electrical/electronic equipment design or process experience, with ability to write electrical requirements.

#### **Electric Component Evaluation Engineers**

Two assignments available: to evaluate performance and reliability of electric/electronic equipment and components by analysis and test. Make critical reviews of design and manufacturing quality of equipment and components procured or proposed for missile and aircraft application. Consult with and advise system design and application engineers on selection of equipment and components. Maintain contacts with equipment and component manufacturers to be familiar with new developments and to advise on Boeing requirements. Requirements are a B.S.E.E. degree, and two to ten years of electrical equipment design/test experience.

#### \* \* \* \*

At Boeing you'll enjoy the advantages of the uncongested Pacific Northwest area, famous for mild year-round climate, unexcelled recreational facilities, fine schools and outdoor Western living for the whole family. Boeing pays moving and travel allowances.

\* \* \* \*

Write today, outlining your educational and experience background, to: Mr. W. B. Evans, Boeing Airplane Company, P. O. Box 3707 - MRF, Seattle 24, Washington.

31131.115

### RELIABILITY...

every missile must count. A wasted firing due to a minor-part malfunction results in appalling losses in time and money. Combat condition failures are even more disastrous. Vitro Laboratories, under contract with the U.S. Navy Bureau of Ships, has developed advanced mathematical approaches to make reliability a predictable feature of design. Over a thirty month testing period predicted failures correlated strikingly with actual results. Tested equipment included radars, radar repeaters, radio transmitters and receivers, and radio terminal equipment. Reliability is another reason why Vitro is a leading name in systems engineering today.

SCIENTISTS AND ENGINEERS: JOIN THIS TEAM.



VITRO LABORATORIES / Division of Vitro Corporation of America/SILVER SPRING, MD. • WEST ORANGE • EGLIN AFB, FLA / OVERSEAS: GENEVA • MILAN • BOMBAY

#### SPACE WEEKLY es and rockets missi

CLARKE NEWLON **Executive Editor** 

#### WILLIAM E. HOWARD Managing Editor

onald E. Perry ..... ... Industry ames Baar .....Defense & Legislative /illiam Beller .....Engineering al Gettings .....Electronics/GSE harles D. LaFond .....Electronics ay Holmes .....NASA ohn F. Judge .....Advanced Materials I. M. Levitt .....Contributor, Astrophysics ichael Lorenzo ......Contributor, Propulsion . Albert Parry .....Contributor, Soviet Affairs . Hubertus Strughold Contributor, Space Medicine . V. E. Thompson Contributor, British Astronautics ven Cammack, Heather David, Editorial Assistants

illiam Martin .....Art Director acil Guiley ......Assistant Art Director

#### IREAUS

DS ANGELES		Wilshi	re Boulevard
William J. Coughlin, Frank G. McGuire	, Bureau	Chief	Propulsion
Richard van Osten			
EW YORK		.20 Eas	t 46th Street
ARIS		II Ru	e Condorcet
Jean-Marie Riche			
ENEVA		10	Rue Grenus

Anthony Vandyk IGLAND .....25 Dunsford Rise, Coulsdon, Surrey Michael Donne

#### ITORIAL ADVISORY BOARD

. Peter Castruccio Dr. Arthur Kantrowitz onrad H. Hoeppner Dr. Eugen Saenger chard F. Gompertz Robert P. Haviland exander Satin Vice Adm. Harry Sanders (ret.)

#### Edward D. Muhifeld Publisher

alton E. Brown ......Advertising Sales Manager ul B. Kinney ..... Eastern Advertising Manager mes W. Claar .... Western Advertising Manager chard Gibson ......Director of Marketing tricia Behling .....Promotion Assistant gene White .....Circulation Manager hn F. Walen .....Production Manager sie Gray .....Advertising Service Manager rbara Barnett .....Production Assistant

blished each Monday with the exception of the st Monday in December by American Aviation blications, Inc., 1001 Vermont Ave., N.W., Wash-aton 5, D.C.

#### Wayne W. Parrish President

Leonard A. Eiserer Exec. Vice President and General Manager Fred S. Hunter Vice Pres. and Editorial Director

nted at the Telegraph Press, Harrisburg, Pa. cond Class postage paid at Washington, D.C. d at additional mailing offices. Copyright 1960, nerican Aviation Publications, Inc.

merican Aviation Publications, Inc. bscription rates: U.S., Canada and Postal Union ationt—I year, \$5.00; 2 years, \$8.00; 3 years, 0.00, Foreign—I year, \$10.00; 2 years, \$18.00; 3 ars, \$26.00, Single Copy rate—\$5.0, Subscriptions e solicited only from persons with identifiable mmercial or professional interests in the missile/ ace industry, Subscription orders and changes address should be referred to Circulation Fulfil-ant Mgr. M/R, 1001 Yermont Ave., N.W., Wash-ston 5, D.C. Please allow 4 weeks for change to come effective and enclose recent address label possible.



issiles and rockets, September 12, 1960

#### September 12, 1960 Volume 7, No. 11

#### THE COVER

Plasma modulation tube designed by Melpar for experiments in connection with its theory of information transfer via a re-entry plasma sheath. See p. 17.



#### SEPTEMBER 12 HEADLINES

Bids Sought for Orbiting Geophysical Observatory	10
Senator Hits Rover 'Policymaking by Contract'	10
Satellite Weather Forecasts Due in 4-5 Years	12
Polaris Subs Several Years from Pacific Fleet	16
Second Shot of Four-stage Scout Scheduled Soon	17
Air Force West Coast Missile/Space Payroll Soars	17

#### - ADVANCED MATERIALS

Tungste	n 'Nozzles	Made b	y Vapor	Deposition	 23
Lithium	Hydride S	tudied a	s Hydrog	en Generator	 25

#### - SPECIAL SECTION

Latest Edition of M/R Astrolog—An Up-to-Date Status Report on All U.S. Missiles, Rockets, and Space Vehicles, and All Satellites Now in Orbit ..... 28

#### GROUND SUPPORT EQUIPMENT

Army	Gets	Added	Liquid	Test	<b>Facilities</b>	from	Νανγ	 34
sperry	Ran	d Enters	Range	e Ins	trumentat	ion F	ield .	 34

#### - SPACE MEDICINE

Discoverer Monkey Shot to Study Weightlessness	35
All-attitude Liquid Measuring Gage Developed	36

#### ASW ENGINEERING

Kearfott's SAAVS Stabilizes Polaris Submarines .... 38

#### ELECTRONICS

Phasolver Is Highly Accurate Analog Measurer .... 40

#### - INTERNATIONAL

Vigilant Antitank Bird Shown at Farnborough 42

#### - DEPARTMENTS

Letters	6	Products & Processes .	45
The Countdown	9	Names in the News	47
Mergers & Expansions	18	Contracts	48
Technical Countdown	21	Reviews	48
Soviet Affairs	44	Editorial	50

31,026 copies this issue

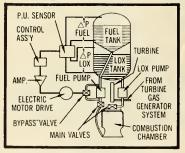


#### Report No. 10 AQC 600 Propellant Utilization Control System

For maximum efficiency from a liquid propellant missile, fuel and oxidizer must be depleted simultaneously. Our new AQC 600 system, which consists of a controller and a differential pressure ratio sensor, measures the pressure ratio of fuel and liquid oxygen remaining in the tanks of a missile at any given time — then accurately controls the flow of these propellants into the combustion chamber. The percentage of accuracy is based on the propellants remaining in each tank, not on the full scale quantity. This reduces the absolute error signal as the propellant levels are decreased. The SM/I system measures the liquid head of each propellant and computes the ratio between the two head pressures electromechanically. An amplified error signal actuates a valve that changes the relative flow between fuel and liquid oxygen until the error signal is reduced to zero.

#### Typical Performance Specifications

Pressure C	onditions	
	Max. line pressure Max. differential pressure Min. differential pressure Ambient Gaseous medium	. 35 psid . 0.2 psid . 0-15 psi
Electrical		
	Input	. 115 volts, 400 cps, 10W 28 VDC — 1 amp,
	Heater Voltage (used only below 35°F)	28 VDC - 30 watts
Environme	nt	
	Vibration	$10-38 \text{ cps} \pm 20 \text{ g's}$ 38-2000 cps $\pm 20 \text{ g's}$
	Shock	. 30 g's
Accuracy (	on basis of ratio)	
	Sensor±0.5%	Computer±0.15%
Weight		
-	Sensor 3.8 lb	Controller4.8 lb



I



For more information and complete operating specifications, write or wire SM/I today. Address your inquiry to Stanley M. Ingersoll, Capabilities Engineer.



SERVOMECHANISMS/INC.

Los Angeles Division 12500 Aviation Boulevard Haw\*horne, California

### -letters-

#### German Rocket Groups

#### To the Editor:

In your article on "IAF Congres Finds No Agreement on Space Control" (M/R, Aug. 29, p. 43), a mistake slipper your attention:

The Deutsche Astronautische Gesellschaft admitted to IAF membership is the *East* German aeronautical society that applied for membership under the name "Astronautische Gesellschaft der Deuts chen Demokratischen Republik."

As the East German puppet state is not recognized by Western governments the society would have had little chance of being accepted and therefore changed the name in the course of the IAF Congress to "Deutsche Astronautische Gesellschaft." It is not correct that only on society will have the full voting rights Two West German societies, the DRG and the DGRR are members of the IAF while the latter has the full rights. The DGRR tried in vain to prevent the East German society becoming a member with voting rights, but was overruled by all other voting members. The procedure caused bitter comments in the Germar press.

> Erhard Heckmanı Editor Flugwelt Köln

Through an error in processing of th story, M/R incorrectly identified the grou, admitted to membership as West German. We are grateful to Herr Heckmann for th correction.—Ed.

#### **Radioplane and Mercury**

To the Editor:

Your very excellent article in the Au 1 M/R ("Parachute Recovery System Being Refined") carries the implicatic that Cook Electric Research Laboratoris is in some way responsible for NASA Project Mercury landing system. The fac are that the Radioplane Division of Nort' rop Corporation was selected by NAS and McDonnell Aircraft (prime contrator for the Mercury capsule) to develc and produce the Mercury landing system

Radioplane has successfully landed th Mercury capsule 53 times in tests froaircraft at launch altitudes from 2000 30,000 feet. In addition, Radioplane lan ing equipment has been used in many ca sule system tests by NASA, includi Little Joe, Big Joe, Capsule No. 1 escar rocket test and several aircraft drops.

We are intensely proud of our pr in this most vital project to place the fi American in orbital space flight. In fa the Ringsail parachute which will bri the astronauts safetly to earth was

Circle No. 2 on Subscriber Service Card.

missiles and rockets, September 12, 19

vented by one of our engineers who has been tackling tough recovery problems requiring super reliability here at Radioplane for many years.

We feel certain that CRL is probably as anxious as we are to have this misconception corrected so as to avoid embarrassment or confusion on other space recovery projects in which both Radioplane and CRL are engaged.

#### W. H. Freeman Director, Paradynamics Group Radioplane Div., Northrop Corp. Van Nuys, Calif.

M/R of course did not intend to misplace the credit which rightfully belongs to Radioplane. Actually, we did not say hat Cook was responsible for the Mercury anding system; we did report that Cook contributed much of its past experience to assisting NASA in developing the system. The first drogue chute used on Mercury vas produced by Cook; Radioplane's chute s now being used.—Ed.

#### **Optics Coverage Cited**

#### To the Editor:

I congratulate you on your excellent eport on optics in the Aug. 22 issue. You have really covered the waterfront. was especially pleased to note your eferences to the materials needs, since we have some interest in this field.

I liked your "no nonsense" approach --perhaps best illustrated by the statenent, "This bias is well grounded in gnorance," referring to the arguments of those who believe that optics is obolescent.

James Balog Manager, Market Planning Electronic Chemicals Div. Merck & Co., Inc. Rahway, N.J.

#### To the Editor:

We were pleased to note the fine covrage of K & E specifically, and the readth of your entire optical report in general. The Optical Industry needs more ditorial emphasis than it has received in he past.

Albert W. Chapple Marketing Manager Optics and Metrology Div. Keuffel & Esser Co. Hoboken, N.J.

#### o the Editor:

Congratulations on the excellent optics oundup. Somehow our numbers were arbled in transmission. The ballistic camra Nortronics is developing for the Air <sup>2</sup>orce (M/R, Aug. 22, pp. 26, 27) is a 00-mm (not 60-mm) camera. It will be he largest camera of its type ever built n this country.

Circle No. 3 on Subscriber Service Cord. -

Marc Nault, Public Relations Nortronics Div. Northrop Corp. Hawthorne, Calif. **Heat Problem?** 

### DUMONT CAN HELP

High-temperature insulation for missile components is a major space-age problem...and a Dumont specialty. Polaris and Minuteman already testify to the experienced skills of Dumont in high-pressure molding of reinforced plastics. Characteristic of Dumont's ability to meet new challenges with new solutions is the development of the first tactical lightweight plastic exhaust nozzle to combine structural and insulating components into a single assembly. The future of missile flight is dependent upon thermal insulating requirements of rocket motors, nose cones, re-entry vehicles. Dumont's advanced techniques of high-pressure compression and autoclave molding, supported by process and materials development, are already prepared to meet those requirements.

Dumont's experience and technology in the field of hightemperature insulation and sandwich structures are available through its technical service staff. Learn how Dumont's facilities and abilities can help you find insulation answers. Write today for Brochure D.

DXI

\*

DUMONT MANUFACTURING CORPORATION Subsidiary of DUTRON Corporation 607 Irwin Street, San Rafael, California

ωΞ

Lio

=0

12

Every day we move another step closer to using the natural resources of other planets

#### Air Force space studies aimed at cracking military problems also reveal potential civilian benefits

Progress in space research is so rapid that consideration must now be given to projects you'd have scoffed at a few years ago. For instance, development of a nuclear rocket could drop payload costs so low that it would be economically worthwhile to import rare materials from other planets.

Projects such as this are the daily fare of engineers at Douglas. Right now they are studying the many problems related to interplanetary exploration: Can humans survive? What about temperature, gravity, water, food ... and fuel for the return trip?

Douglas has been finding answers to such problems since 1941. These answers are seen in action every time a Douglas-built Thor boosts another payload into space. Development of nuclear power, utilized in space ships like this Douglas concept, will speed the day when man will travel in outer space and use its resources.



MISSILE AND SPACE SYSTEMS • MILITARY AIRCRAFT • DC-B JETLINERS • TRANSPORT AIRCRAFT • AIRCOMB® • GROUND SUPPORT EQUIPMENT •

## The Countdown

#### WASHINGTON

#### o The Bitter End

The Eisenhower Administration apparently hopes to hold the line on defense spending—even after it passes from office. It has directed the military services to draft FY '62 budgets based for the most part on either modest increases or reductions. COUNTDOWN hears that Pentagon budgeteers are now in the process of drafting four budget models for the outgoing administration. Model A is 5% under FY '61. Model B is identical with FY '61. Model C is 5% more. And Model D includes a list of items that the services feel they ought to have in case the country might have to fight a war.

#### **Mercury Investigation Still Pending**

Some congressmen went home talking about the possibility of investigating NASA's *Mercury* man-in-space program immediately after the presidential election, rather than wait until January. But, whether they will hold it early apparently still depends upon what Russia does in the space race in the next few months.

#### Nore Mercury Slippage

NASA has just about given up hope for a downrange manned *Mercury* capsule shot aboard a *Redstone* until the end of 1960. The first unmanned *Mercury-Redstone* is scheduled to go in a few weeks. If all goes well, it will be followed by one with a monkey in the capsule and the manned shot.

#### **INCPAC Goes Hard**

An abandoned World War II underground airplane factory—reportedly 200 ft. underground on the Island of Oahu—is being converted into a command post for CINCPAC (Commander in Chief of the Pacific). The facility, with a cafeteria to feed 30,000 persons, is being made chemical-biological-radiological warfare-proof.

#### econd Round

The Army is now expected to award study contracts for a mobile battlefield anti-missile system in about a month. Several dozen contractors are in the competition. On the first time around, the Army turned down all the proposals submitted by more than 40 companies —apparently on grounds that their concepts for such a system were, not revolutionary enough.

#### ourier Launch Date Set

Latest date set for the launching of the Signal Corps' *Courier* delayed repeater communications satellite is now Oct. 2 from the Cape.

#### INDUSTRY

#### roubles for Aerospace Corp.

COUNTDOWN is told the Air Force's new Aerospace Corp. has run into organizational troubles so serious that Space Technology Laboratories is quietly working on some of the contracts intended for the non-profit agency. Aerospace Corp. presently has only 500 of the 1400 personnel it was scheduled to have by now. STL, incidentally, is suffering from recruiting raids on its engineering staff.

#### issiles and rockets, September 12, 1960

#### **Contributor to Base Slippage?**

One industry source believes that insurance companies may be contributing to the lag in ICBM base construction—by being too easy in bonding sub contractors. The contention is made that the bonding companies feel there is practically no risk on their part, no matter who the contractor, since payment by the government is guaranteed even if the bonding company has to fulfill the contract. Thus, unqualified subs get in the program.

#### Bogies on the Board

ICBM base building "czar"—Maj. Gen. Thomas P. Gerrity—has set up a 24-hr. command post in the AMC's Ballistic Missile Center to trouble shoot construction delays. Using a system akin to the Air Defense Command, duty officers post problems arising at any of the bases on a chart as "bogies." Special teams are given 24 hrs. to "shoot down" the bogies before the problems are referred to the direct attention of Gerrity or his deputy.

#### **BuShips Adds Space Office**

The Bureau of Ships has just created an Astronautics branch within its R&D office. The new group will be handling shipboard support work for such systems as *Transit*, *Advent* and a seagoing mobile satellite launcher.

#### Skybolt Test Equipment High

J. W. Fecker Division of American Optical has just picked up two contracts (over \$1 million each) for electro-mechanical turntables to test all-inertial gyro packages. One is with Nortronics for the Douglas *Skybolt* and the other for Convair's *Atlas*.

#### INTERNATIONAL

#### Space Communications Network

Sweden's Ericsson Group soon will firm up plans for a "spacewide" satellite communications center through their U.S. manufacturing subsidiary-North Electric Co. The latter already holds contracts in the *Thor*, *Jupiter* and BMEWS programs.

#### **Italy's New Electronics Giant**

With its new agreement to use the facilities of Microlambda, missile guidance subsidiary of Finmeccanica, Selenia, S.p.A. probably will be rated as Italy's largest single electronics firm. Raytheon holds a 40% interest in Selenia, Finmeccanica 40% and Italian Societa Edison the remaining 20%.

#### Nord is Humming

Backlog at Nord Aviation shows 37,500 SS 11 and 26,200 SS 10 antitank missiles on order. SS 10's are rolling off the production line at 1000-per-month rate. At the start of next year, SS 11 production will hit 2000 per month. Total French missile exports (mostly Nord products) are expected to total \$30 million in 1960.

#### The Overseas Pipeline

A new German rocket test site will be built near Soltau not far from Hannover . . . Meteor, S.p.A. has just revealed two new drones built by their plants at Trieste and Gorizia . . . Revue Militaire Suisse says the U-2 pinpointed 40 Soviet ICBM sites of which 20 had anti-aircraft missiles. Up to \$100 Million . . .

## NASA Picking Prime for OGO

The National Aeronautics and Space Administration is asking for bids by Sept. 26 on the prime contract for the Orbiting Geophysical Observatory, which could amount to \$50 to \$100 million over the next eight years.

The initial contract will call for R&D and delivery of three flight spacecraft within three years after authorization to proceed. NASA's Goddard Space Flight Center also asked for estimates of cost of delivery of one or two spacecraft a year for the subsequent five years.

The OGO is to weigh about 1000 lbs., of which at least 150 lbs. will be assigned to as many as 50 scientific experiments. It must have a potential of growth to 1500 lbs., of which at least 500 lbs. must be assigned to experiments.

The satellite must be mountable on Agena-B or Centaur upper stages. The first launch (EGO) will be on an Atlas-Agena B down the Atlantic Missile Range, aiming at an eccentric orbit (perigee 150 naut. mi., apogee 60,000 naut. mi.) of  $31^\circ$  inclination. The second launch (POGO) will be on a Thor-Agena B down the Pacific Missile Range, aiming at polar orbit (peri-

gee 150 naut. mi., apogee 600 naut. mi.)

First launching is to be 27 months after authorization to proceed.

Scientific experiments carried aboard the OGO satellites will include measurements of:

--Magnetic fields---magnitude, direction and variation.

-Energetic particles—composition, flux and energy spectrum.

-Dust-composition, flux and energy spectrum.

-Atmospheric structure-pressure, temperature, composition and density.

-Ionosphere-electron and ion densities and temperatures.

-Solar physics — ultraviolet, X-ray and gamma region monitoring.

-Astronomy-Stellar emissions in the ultraviolet, X-ray, gamma and very low frequency regions.

-Meteorology-earth weather parameters.

-Planetary parameters - properties of planetary surfaces and environment.

-Technology—tests of power supply, thermal control, structural systems and the like.

-Biology-behavior of various life forms in space conditions.

### Anderson Hits Rover Contracting

Sen. Clinton P. Anderson (D-N.M.) says the possibility of a ground launching as a first test of the project *Rover* nuclear rocket probably will be ignored now that a National Aeronautics and Space Administration official controls the project.

Anderson, Chairman of the Joint Committee on Atomic Energy, recalled that some NASA officials have said that the first test of *Rover* should be as an upper stage of a *Saturn* booster and that Lockheed Aircraft Co. and The Martin Co. are to make six-month studies of program requirements.

"Will their contractors see it differently?" Anderson asked. "I suspect not."

The senator questioned what he called a device of "policymaking by contract" and added:

"A council headed by the President was established to set overall space policy. This year the Administration proposed the elimination of the Space Council and—interestingly enough any participation by the Chairman of the Atomic Energy Commission, who sits on the Council."

The bill to eliminate the Council, passed earlier by the House, died in the Senate. Majority Leader Lyndon B. Johnson, Chairman of the Senate Space Committee, said in a memorandum that a new President in 1961 might hold different views about NASA organization.

The bill also would have changed the law to give NASA more flexibility in waiving claim to patents developed under its contracts, squaring its policy with that of the Department of Defense.

Johnson said the patent law changes are not urgent and should be deferred until completion of a study of overall reform of patent rules by the Senate Judiciary Subcommittee on Patents. -Miscellaneous—night airglow radiation, auroral radiation, vehicle charge, electrical fields, etc.

The spacecraft is to be stabilized so that the same axis constantly points toward the earth, with a 2° permissible error during an active life of one year. At least 20 lbs. of experiments are to be oriented along an axis stabilized in the plane of the satellite's orbit, with a  $5^{\circ}$  permissible error. Another 20 lbs, of experiment must be oriented along an axis pointing at the sun, with a permissible error of 20°. Both gas jets and reaction wheels will be used as torque generators.

The experiments will be installed in modular compartments. Some modules, however, may carry more than one experiment while some experiments may occupy the space for more than one module.

The satellite must have a minimum of 30 sq. ft. of exposed surface area. Of this 10 sq. ft. must point toward the earth, 10 sq. ft. away from the earth, 4 sq. ft. forward in the plane of the orbit, 2 sq. ft. toward the sun, 1 sq. ft. away from the sun and 1 sq. ft. aft in the plane of the orbit.

The spacecraft will have two beams capable of in-flight extension to 15 ft or longer at 180° opposition to one another. Each beam will carry 5 lbs. of experiments in the volume of 0.25 cu ft.

NASA suggested a maximum diameter of 56 in. to allow enclosure during launch in a 5-ft.-diameter shrouc to match with the diameter of Agena-b and *Centaur*. However, projectior beyond 5 ft. is allowed if the additiona aerodynamic drag is taken into account.

Power supply will be solar cells and storage batteries providing at average 40 watts at a nominal 18 volts and up to 80 watts intermittently. The satellite will have three telemetry systems: a wideband system operating either at 400-800 mc or 136-7 mc for the bulk of data, with a bit rate up to 200,000 bits a second; a narrow-banc system on 136-7 mc to telemeter up to 10 experiments, with a bit rate up to 50 a second; and a special purpose telemeter at 300-400 mc with a sino soidal signal that varies with the range from 5 cps to 270 kc. with maximum frequency at perigee.



#### Zeus Operational Prototype Fired

rst tactical configuration of the Nike-Zeus AICBM launched cently at White Sands, N.M. Missile was ninth fired in develment program. Small grille-like part visible below missile is launching shoe, normally airborne to about 200 ft.

## The Missile Space Week

#### **Texaco Picks up Big Fuel Contract**

One of the largest research contracts ever made by the U.S. Air Force for the development of new high energy liquid propellants has been awarded to Texaco, Inc.

The \$1.3 million contract calls for a comprehensive study of the whole liquid propellant program and the development of advanced fuels that will solve many of the problems now surrounding the handling and storage of high energy liquids. Basic aim of the contract is the development of propellants that have all the advantages and performance capabilities of liquids combined with some of the handling simplicity and compactness of solid fuels.

#### **Space Flight Hit by Radiation Limit**

Radiation shielding problems for manned spaceflight will be further complicated by an AEC ruling which goes into effect Jan. 1. Lifetime exposure limits will be slashed from 15 rems per year to five, with not more than three rems in any one quarter. This undoubtedly will affect NASA's Project *Apollo* and possibly the Air Force *Dyna-Soar*, as well as handlers of radioactive materials in industry.

#### Echo's Skin Develops Wrinkle

A slight wrinkle has apparently developed in the skin of the *Echo I* balloon satellite. NASA said this accounts for the apparent variation in *Echo's* brilliance. Slight fluctuations in the intensity of signals bounced off the balloon support the theory.

However, the 100-ft. sphere still is an excellent reflector. Radar measurements show the surface area to be about the same as on Aug. 12, the day of launch.

#### **Bidding Starts on Minuteman Silos**

The 150 *Minuteman* hardened launching sites at Malmstrom AFB, Mont., are to be completed by 1962. Each 10-bird "flight" will function under a single launch control facility. The \$40-million complex will have an oxygen generator system and a 5500-gallon water tank at each of the 15 spring-supported underground control centers.

The Army Engineers will open bids about Nov. 3 in Seattle. Completion dates will be issued in the specifications around Sept. 3. A pre-bid conference is scheduled for Oct. 6 in Seattle. Invitations will be circulated only among those contractors whose records of performance guarantee timely completion.

#### SP Upgraded by Raborn Promotion

Importance of the Navy's *Polaris* program is being raised by the Administration in elevating Special Projects Director William F. Raborn to vice admiral. Upgrading of the billet will not affect SP's organizational setup for contractors.

## Satellite Weather Forecasts Now Su

Daily worldwide service expected in 4-5 years, depending on funds and rate of technical progress; Tiros II data to be widely distributed

#### by Jay Holmes

Daily worldwide weather forecasts by satellite now appear certain to become a reality within four to five years. Just how soon is largely a question of money and the rate of experimental progress.

Satellite forecasting—the first practical application to result from man's exploration of space—has already begun. Some data from *Tiros I*, the first weather satellite, was fed into regular weather channels and was available to U.S. meteorologists for 78 days this last spring.

Wider distribution and use will be made of information from *Tiros II*, to be fired later this year.

If R&D progress continues as expected, and if money is forthcoming continually, an operational system of weather satellites may be established in four or five years. The total cost, exclusive of launch vehicles, will be about \$60 million.

The great advantage of satellite weather observation is the possibility of complete coverage. At present, weather predictions are based on information from a world network of reporting stations concentrated in the densely populated regions, which make up about a fifth of the earth's surface. Data from the remaining four-fifths of the earth's 6 x  $10^{15}$  tons of atmosphere is sparse or non-existent.

The weatherman is called on to answer many questions, of importance to aviation, shipping, agriculture and a host of industries. Accurate, detailed weather forecasts are obviously vital to national defense. But the question of greatest interest to most people is, "Will it rain or shine tomorrow?"

• Cloud cover pictures—To give a reliable answer, the meteorologist must know first where it is raining and shining today. He collects observations—samples describing weather conditions near each of his widely distributed stations. Using these bits of information, he must make up a picture of the weather, relying on experience and inference to fill in the gaps.

The forecast is a projection of this picture into the future.

But no matter how experienced the weatherman, the picture is still largely

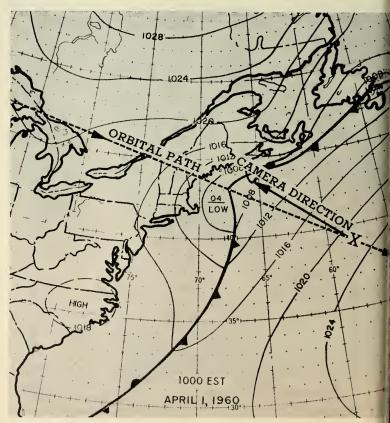
guesswork. Weather systems affecting populated areas develop over tremendous stretches of ocean for which there are few reporting stations. The weatherman's only knowledge about what is happening there comes from ships and planes passing through. For great areas off the world shipping lanes, there is no information at all for long periods of time.

This situation is not limited to the oceans. Several years ago, a midsummer deluge of rain poured on parts of New York State, Pennsylvania and lower New England—a highly populated area—causing widespread floods, many deaths and property damage in the millions. There was no warning from the Weather Bureau. The storm

originated in an area between reporting stations.

Tiros I showed it was possible to photograph the cloud cover and make maps that show where it is cloudy and where the sun is shining all over the earth. With this information alone, the Weather Bureau and military weather services were able to make detailed analyses for many ocean areas where the scanty amount of conventional surface information made accurate depiction of existing weather next to impossible

• High performance—Tiros was a test craft. Its primary purpose to demonstrate the feasibility of a weather satellite. But in doing so, it turned in a series of spectacular accomplishments some of which were of immediate



TIROS TRAVELED southeastward in its orbit the first day, photographing clow formations over the Great Lakes, the Northeastern U.S. and the Atlantic.

## be Reality

alue. The accomplishments included:

-Man's first view of a fully develped tropical storm in one paragraph. South Pacific typhoon, 800 miles in iameter, was observed on *Tiros'* 125th rbit.

-A collection of 22,952 cloud-cover ictures transmitted over a period of 8 days, more than 60% of good uality.

-Special cloud maps supplementing urface-gathered weather data, distribted within three to six hours after the ictures were taken from space.

-Identification from the pictures of area c o n t a i n i n g cumulonimbus ouds on May 19 that two hours later awned a series of tornadoes and hailorms on the Oklahoma-Texas line.

When the National Aeronautics and pace Administration launches its secnd *Tiros* in the last quarter of this dendar year, the information will be d at a greatly increased pace into perational we at h e r channels—even ough the primary function of the satlite will again be experimentation. he operational use of the information ill still be considered an experiment further test and document the operaonal value of satellite data.

In the area of theory, observations om *Tiros* have already changed some leas meteorologists held about weather occesses. Beyond this, many questions we been raised, which will require ngthy study to settle.

• Money needed—Strangely, theotical meteorologists are far from oded by the thousands of pictures ailable. For even among the thounds, there may be only a few of a articular type of weather situation. obtain proper statistical samplings, searchers hope to have the opportuty to study many more such pictures.

The most important of the new eas is the extent and frequency of rge spiral cloud and storm systems. was well known previously that opical hurricanes consist of bands iraling about a quiet center.

*Tiros* pictures showed that the spiral oud bands occur frequently, over uch larger areas than those of tropil storms, and over oceans outside of e tropics.

Another attractive idea is that

clouds often are lined up in the direction of the wind—a fact that, if true, would greatly increase the value of cloud-cover photos. Evidence is mixed on this question.

The application of cloud-cover information was so obviously successful that the Weather Bureau immediately began to make plans to exploit it. A short time after the launching, the bureau sought an emergency \$5 million appropriation—half for research and development on its use and half for additional communication facilities.

The Budget Bureau turned down the request on the ground that the Weather Bureau should get its funds from NASA, which supports the Weather Bureau work out of its meteorological satellite budget. That fund now has risen to \$20.7 million in the current fiscal year.

NASA said it could not supply the communications money because its function is research, not operational from the earth.

The second-generation weather satellite, *Nimbus*, will be stabilized so that the TV cameras always point toward the earth. *Tiros* is spin-stabilized; thusthe camera is always in motion with respect to earth and pointed away from the earth much of the time. Also, *Nimbus* will be a polar orbiter, which will look at all of the earth. *Tiros 1*, with an orbital inclination of 48°, observed only that part of the earth between the two 48th parallels.

NASA expects to let a contract this fall for development of the *Nimbus* spacecraft. The first one is due to be launched by a *Thor-Agena B* vehicle in the first half of calendar 1962.

Still farther in the future is Aeros, a 24-hour satellite, which has not yet been approved. If approved, the project could begin in 1962 and launchingsmight take place by 1964.

Aeros would provide stationary platforms from which cloud cover and the

	Weather Satellites, Present and Future				
Satellite	Launch Date	Vehicle	Orbit	Stabilization	Instrumentation
Tiros I	April 1, 1960	Thor-Able	50	Spin	2 TV cameras
Tiros II	4th quarter 1960	Thor-Delta	50	Spin	TV cameras, Earth IR scanning
Tiros III	1961	Thor-Delta	50	Spin	TV cameras, Earth IR scanning
Nimbus I	lst half 1962	Thor-Agenda B	Polar	Earth-oriented	TV cameras, Earth IR direct Solar measurements
Later Numbus, operational versions	1963 or 1964	Thor-Agenda B	Polar	Earth-oriented	TV cameras, Earth IR direct, Solar measurements, Infrared spectrometer Radar
Aeros I	1964 or 1965	Centaur or Saturn	Polar	Earth-oriented	TV cameras, Earth IR direcf, IR spectrometer, Solar measurements, Radar

weather forecasting. Now, however, the space agency is rethinking the entire question. A top-level study, to be completed by fall, will seek to determine the proper organization of government agencies to coordinate and control all practical uses of space exploration.

Meanwhile, plans are progressing for future weather satellites. *Tiros I*, launched April 1, carried two television cameras. The letters in the name stand for Television and Infrared Observation Satellite. But the first one carried only the TV cameras, since the infrared equipment could not be perfected on time.

The second *Tiros* will carry infrared instrumentation that will scan the earth's heat radiation, mapping it by area. The first attempt at measurement of heat radiation was aboard *Explorer VII*, which measured total heat flux earth's heat radiation could be measured. In addition, weather scientists are at work on plans for measurement of temperature structure and composition of the atmosphere, the sun's radiation spectrum and precipitation and cloud structure as shown by radar.

• History—No one is certain of the exact origin of the idea of using satellites to improve weather forecasting. One of the first to put it forward seriously was Harry Wexler, the Weather Bureau's director of meteorological research, in a talk in 1954.

Wexler made the suggestion a short time after an *Aerobee* rocket, launched from White Sands, N.M., saw a well developed storm center that was responsible for widespread flash floods in the southwestern United States. The continental network of surface reporting stations, a reasonably dense network

issiles and rockets, September 12, 1960



in comparison with the ocean areas, gave no indication of the impending storm.

The Tiros project began in the Advanced Research Projects Agency of the Department of Defense and was transferred to NASA in the spring of 1959. All three services, however, still are participating. The Army Signal Research and Development Laboratories at Ft. Monmouth, N.J., supervised development of the payload and some ground equipment by RCA's Astro-Electronic Products Division. The Air Force and its contractors supplied the launch vehicle and facilities, data acquisition and help in data analysis and interpretation. The Navy helped process and analyze the photographs.

The Weather Bureau had the responsibility for data analysis, interpretation and dissemination.

The 270-lb. Tiros I, a stubby cylinder 19 in. high and 42 in. in diameter, carried beacon transmitters, attitude sensors, telemetry circuits and a 19watt power pack of nickel-cadmium batteries charged by solar cells, in addition to the TV cameras and related equipment.

A wide-angle TV camera covered an area of about 1000 miles on a side at the satellite's average altitude of 450 miles. A narrow-angle camera covered an area of 100 miles on a side within the wide-angle camera's view. The cameras each consist of a lens, a focal-plane shutter and a 1/2-in. Vidicon tube especially designed for satellite use.

An electron beam converted the stored picture into an electronic signal that was transmitted directly to ground receivers or stored in a magnetic tape recorder for later transmission. When out of ground station range, the tape recorders attached to the two cameras could store up to 32 pictures.

 Identification tough—The satellite, spinning at a rate of between 9 and 12 rpm, could be programed to take pictures at 10-second or 30-second intervals. The wide angle camera had an f/1.5 lens and the narrow angle lens

was f/1.8. Each had a shutter speed of 1.5 milliseconds.

LEFT:

over

Two primary ground stations commanded the satellite and received photo data. They were at Ft. Monmouth and Kaena Pt., Hawaii. Backup receiving stations were at Cape Canaveral and Princeton, N.J.

A 2-watt FM transmitter, operating at 235 megacycles, transmitted the stored photographs, from one camera at a time. Tape readout from both cameras took about 31/2 minutes. Since Tiros was in transmission range of a station up to 12 minutes on a pass, it could send 8 minutes of direct data.

Identification of the pictures was a tricky job. Crude approximations were made by identifying landmarks on the wide-angle lens. Next, a process of "boot-strapping" was followed, in which cloud elements were matched in successive pictures, until another recognizable landmark provided a second reference point.

Many problems had to be solved to match each picture with the latitude and longitude grid. The wide-angle lens gives a barreling effect. The images were distorted by imperfections in the electrical signal. The image was foreshortened whenever the lens was not pointed exactly perpendicular to the earth's surface-nearly all the time on a spinning satellite.

The first few matching grids took weeks to draw. However, an IBM 7090 computer and a high-speed curve drawer supplied by Electronic Associates, both at the Weather Bureau's National Meteorological Center in Suitland, Md., are helping to produce the remaining grids at a rapid rate.

Cloud-cover maps, produced from the Tiros photos as a supplement to weather maps, are being put together in animated form by Navy weathermen as an aid to studying the dynamics of the atmosphere.

 Meteorological gains—The pictures showed a tremendous degree of organization of the cloud patterns over the earth.



The Tiros pictures have provided views of spiral cloud formations of all sizes-large, small and middle-sizedand of all ages-from a storm just developing to one gradually breaking up. They will provide objects of study for researchers for years to come.

The Weather Bureau is building up a staff of about 80 to make theoretical analyses of the pictures and other data to be gathered by future weather satellites. Present employment in the bureau's Meteorological Satellite Section totals about 45.

Jobs are open for synoptic meteorologists, theoretical meteorologists physicists and electronic physicists a the National Meteorological Center in Suitland. Starting salaries range from \$5880 for recent recipients of bachelor's degrees to \$10,635 (G. S. 13) for Ph D.'s or others with appropriate research experience. A few higher-salaried post are open to persons with heavy ex perience.

• Future plans-On Tiros II, loca radiation intensity will be mapped ou with the aid of the satellite's spin. Ar it moves in orbit, Tiros will point it: IR detector toward the earth. The spin will create a scan, like a single line traced by the scanner in a TV picture tube. The spin will point the detecto. out to space for a moment. When i returns to earth, the orbital motion wil have carried the satellite to a nev location. Thus the series of lines will trace out a television-type picture o the earth's relative heat radiation.

Heat mapping will fill an importan role in operational weather forecastin, through theoretical study of weathe processes. The atmosphere is a grea heat engine. More exact knowledge o what happens will fill gaping holes i the weatherman's understanding o what happens.

If Tiros II proves the heat-mappin system feasible, it and cloud-cover pho tography will be incorporated into th earth-stabilized, polar-orbiting Nimbu Although several other weather exper ments are in the study stage, probabl none will be ready by the time the first Vimbus is launched. The big assignment for Nimbus I will be to prove out technique for the difficult job of keeping cameras and detectors always ointed straight down.

Nimbus has slipped a little. Until ecently, it was scheduled to be aunched in the fourth quarter of 1961. Now, the target date is the first half f 1962.

A 650-lb. satellite, *Nimbus* is to be ired into a retrograde orbit of 80° nclination at an altitude of about 1000 ilometers (621 miles). It will have hree subsystems: an electrostatic tape amera, high and medium resolution nfrared equipment and a number of arth-sun experiments.

On Sept. 2, NASA's Goddard Space light Center received industry bids on lesign, development, construction and esting of a command interrogation device for Nimbus. The contract, which is xpected to be awarded in a month or wo, will call for a one-month design tudy, delivery of one prototype eight nonths after start of work, a second rototype two months later, and a flight nodel 13 months after the start of work. hree more flight models are to be elivered in the next three months.

The flight model thus could not be elivered sooner than November 1961. This factor alone might have pushed he launch date back to 1962.

Another factor is that the prime ontract on *Nimbus* has not been warded. NASA expects to request bids n the system shortly.

A pair of *Nimbus*-type satellites ould provide data for a single global veather data and forecasting center, stronautical scientists were told last nonth in Stockholm.

• Global system—In a paper given t the Eleventh Annual Congress of he International Astronautical Federaion, R. P. Haviland of General Elecric said global coverage could be obained with two mutually perpendicular olar orbits at altitudes of 2000 to 000 miles. The single data and foreasting center could be located almost nywhere. However, a polar site where eadout could be obtained on every assage would be best, he said.

Later versions of *Nimbus* will have everal more advanced forms of intrumentation. It is hard to predict which will come first. Some scientists hink radar may develop swiftly. The viation industry is tremendously enhusiastic about the success of airborne adar in spotting weather disturbances and helping pilots steer around stormy areas.

Radar sees bad weather by observng reflections from the falling raindrops. The same equipment in a satelite could spot and follow storms long pefore they came within range of airborne radar. It would operate night and day, unlike cloud-cover photography. Also, the cloud photo does not say whether rain is actually falling.


The satellite-borne radar might be used in conjunction with a network of ground radar beacons connected to automatic weather stations.

Another form of future instrumentation is an infrared spectrometer. The Weather Bureau has seized with considerable enthusiasm a suggestion by L. D. Kaplan of Massachusetts Institute of Technology that radiation by carbon dioxide in the 15-micron IR band might make it possible to measure temperatures at various levels of the atmosphere.

Kaplan assumed that  $CO_2$  is uniformly mixed through the atmosphere and that the mixing rate is known. From 10 measurements of radiation at different wavelengths in the 15-micron bands, he suggested setting up a set of simultaneous equations that would yield In June, the Weather Bureau awarded an \$80,000 contract to Barnes Engineering for a nine-month design study of feasibility and instrumentation for the two IR spectrometer experiments. Specifications called for limitation of instrument size to 6 cu. ft. and total weight to 300 lbs. Power requirements must be held to 10 watts.

The specifications described flight conditions that indicated the spectrometer experiments are contemplated for use in later versions of *Nimbus*. The conditions are: stabilization, so that one axis is perpendicular to the earth's surface, and a speed of about 4 miles a second in a circular, quasi-polar orbit at 600 miles altitude.

Besides getting accurate, detailed measurement of the heat given off by the earth, the weatherman must also know in detail the amount of energy the earth receives from the sun. A number of the earth satellites have made measurements of the sun's radiation.



NASA artist's conception of the second-generation Nimbus weather satellite.

10 temperatures.

By selecting wavelength intervals according to the absorption of  $CO_2$ , he argued, it might be possible to obtain a vertical temperature sounding that would have nearly the accuracy of those obtained with radiosonde balloons.

The Weather Bureau is using a simplified form of the Kaplan scheme in which three layers instead of 10, all in the stratosphere, are used. This will avoid the problem of interference from clouds lower down.

• IR experiments—A second similar experiment would measure the temperature at the surface of the earth at any given point, where clouds are absent. This would be done by measuring IR radiation in the 11.1 micron region, a "window" through which at least 70% of the IR radiation gets through the entire atmosphere. Eventually, however, a permanent monitor of solar activity will be needed.

The later versions of *Nimbus* probably will put all the measurements together on a permanent basis.

Beyond Nimbus, NASA and the Weather Bureau are now considering the possibility of a big 24-hour satellite called *Aeros*, which would provide the advantage of weather observation from a platform that would be completely stationary with respect to the earth. The time period projected for the first launching, about 1964, would indicate that *Atlas-Centaur* is contemplated as the launch vehicle.

Centaur, however, is limited in the weight of payload it could deliver and guide precisely to a 23,000-mile orbit over the equator. If Aeros is approved, it may have to wait a year or so and become the first major assignment for Saturn.

missiles and rockets, September 12, 1960

## Pacific Fleet Must Wait for Polaris

FBM submarines are several years from deployment there; Mace and Regulus I are biggest missiles now in Far East arsenal

#### by Frank G. McGuire

PEARL HARBOR, HAWAII—Deployment of *Polaris* submarines as part of the U.S. Pacific Fleet appears to be about three or more years away under present plans.

However, this would not mean that Atlantic-based *Polaris* subs would necessarily avoid Pacific waters while on station—particularly as the size of the *Polaris* fleet increases.

*Polaris* submarines operating out of East Coast ports are capable of cruising anywhere off the coasts of the Sino-Soviet Bloc.

But officially the biggest U.S. missiles deployed in the Pacific under the Pacific unified command are *Regulus 1* and *Mace*.

Missiles in the CINCPAC (Commander in Chief, Pacific Unified Command) arsenal are based on Okinawa and Taiwan and in Korea.

Nuclear-armed Honest John surface-to-surface missiles are in use by the 4th Army Missile Command in Korea. Nike-Hercules antiaircraft missiles with nuclear warheads are on Taiwan and Okinawa, with deployment in Korea expected soon.

Hawk antiaircraft missiles are expected to be deployed with several battalions on Okinawa and in Korea by the End of this year. Nuclear-tipped Mace missiles are now located at Tainan on Taiwan and at Kunsan in Korea.

• Seagoing missiles—At sea, the Pacific fleet's 425 ships include five missile-launching submarines—USS Halibut, Tunny, Grayback, Growler and Barbero—armed with *Regulus I* air-breathing surface-to-surface missiles. In addition, four missile-armed cruisers are in the fleet—USS Helena and Los Angeles, both with *Regulus I*, and the USS Topeka and Providence with *Terrier* antiaircraft missiles.

Three more cruisers, the USS Galveston, Chicago and Oklahoma City, will soon report to the Pacific fleet with *Talos* antiaircraft missiles. A frigate, the USS Preble, with *Terrier*, is now with the fleet and will soon be joined by the frigates Coontz, King and Mahan, now under construction.

Four nuclear submarines—USS Sargo, Swordfish, Halibut and Sea Dragon are with the fleet, and believed armed with nuclear torpedos, presum-



#### Next Week . . . Third Annual GSE Issue

The era of big missile mobility is at hand.

For next week's special issue, M/R editors have compiled a provocative report on the impact of mobility upon ground support equipment; what it means in terms of strategy and the immediate and future requirements of the military services.

Among the many special features in this latest GSE issue will be an inspection of Spadeadam Rocket Establishment (s e e photo), Britain's most important missile center, whose future hangs on whether the British decide to proceed with a space program. ably Astor, an antisubmarine weapor A fire aboard the Sargo some month back brought out a report that nuclea warheads were on its torpedoes. Nav spokesmen here confirmed the repor initially, then an official headquarter denial was issued. Navy has since re fused comment.

With fleet air units are Bullpup Sparrow and Sidewinder missiles, a well as Lulu nuclear depth charger Aircraft operational currently are th A3D, A4D, F3H, F8U, and WF2.

• Growing opposition—On the opposing side of the Bamboo Curtain CINCPAC spokesmen disclaim an knowledge of either missiles or nuclea weapons in Korea, but carefully poir out that such capability may be there In the remainder of Communist-cor trolled Asia, missiles are coming int operational arsenals in increasing num bers.

Giving an estimate of Communic air strength throughout Asia, Maj. Ger C. W. Cecil, Deputy Chief of Staff fc. Pacific Air Forces (PACAF) said total of 6300 operational combat air craft face the Western Powers in th Pacific area, in addition to support air craft. Of this total, 3200 are Sovie 2600 are Chinese Communist, and th remainder are North Korean.

PACAF intelligence believes that the Soviets have one of their three long range air armies in Far Eastern Russia with major bases at Vladivostok, Irkuts and west of Komsomolsk. Bear an Bison aircraft make up this force. Ac ditionally, tactical aircraft of the II-I Beagle type are based in the Sovie Maritime provinces, as well as Nava Air Forces, which utilize the II-18 also but are land based units.

The I1-18 (of which there at 1000) can cover all of Southeast Asia Japan, Okinawa and Philippines from bases in China. The estimated 200 Biso, and Bear bombers can cover all of th Pacific area from home bases with on aerial refueling.

Besides the Bear, Bison and Beagle Russia is credited with the deploymer of about 3260 day fighters and 24 all-weather interceptors in its air dc fense setup.





#### **Bomarc B Production Line**

**RST PHOTOS** of Boeing's Bomarc B final assembly at attle. Moving along line at rear are now-operational Bomarc's. Mating of nose radomes (right) is included in final assem-

bly. Almost scrapped by Congress this year, Bomarc B experimental models recently have hit targets at up to 270 miles. The supersonic interceptor will be deployed in U.S. and Canada.

#### cout Shot Soon Second Four-Stage Launch Due in a Month

WALLOPS ISLAND, VA.—A second ring of the full four-stage *Scout* satelle launcher will take place in about a onth from the National Aeronautics d Space Administration station here.

Engineers are making changes in bird and in ground support equipent to take account of weaknesses otlighted by the aborted first flight ily 1.

Thrust of the hydrogen peroxide ts used for roll control of the third age was more than doubled. On July excessive torque overpowered the untrol jets just at third-stage burnout.

The heat shield on the third stage as restructured. The shield came off the first flight as the vehicle passed rough the transonic region during st-stage burning. Normally, the shield jettisoned at third-stage ignition.

The launching will be controlled om a new blockhouse just completed tween the *Scout* and *Little Joe* unching pads here. Workmen now are stalling control and tracking equipent.

• Tracking insurance—The Scout ill be tracked optically as well as by dar. John C. Palmer, chief of flight st operations, said it is hoped that tical tracking will prevent an erroneis radar reading, which was responble for the abort on July 1. The radar ive a signal that appeared to indicate e vehicle was veering off course durg third-stage burning.

Actually, it was on course. Howyer, the ignition of the fourth stage was prevented by command signal. As a result, the *Scout* reached an altitude of only 860 miles and traveled only 1500 miles downrange. The four-stage flight program had called for reaching 2300 miles altitude traveling 4700 miles downrange.

NASA's contract with Chance Vought calls for firing of three more *Scout* vehicles before next July 1.

#### AF Hunts More Space For West Coast Work

INGLEWOOD, CALIF.—Employment at the USAF missile division and allied space programs will jump 600% in the next 4-5 years—reaching a total of 12,000 employees.

In the next 24 months alone, the present employment figure of 2000 persons is expected to increase to nearly 8000.

Air Force officials now term the search for additional working space "urgent." Already overflowing their present facility at Inglewood, Calif., the Ballistic Missile Division and Ballistic Missile Center are looking for a several-hundred-acre plot in Southern California.

Plans formulated in June for the purchase of Space Technology Laboratories quarters are already being tabbed "inadequate." Studies show that the STL facility would be too small.

Although the STL plant could house 3000 persons, preliminary plans call for BMD, BMC, STL and the new Aerospace Corp. to share it jointly. Projected 24 month growth rates for these groups are: BMC, from 600 to 2400 persons; BMD, 1000 to 2000; Aerospace Corp., 100 to 3000.

#### Plasma Modulation Study (Cover Story)

It is possible to transfer information through the plasma sheath enveloping a re-entry vehicle, according to preliminary results of tests currently being performed by Melpar, Inc., Falls Church, Va.

Under certain conditions, a portion of the plasma can be modulated in density. Since a variation in cross-section occurs, the company says that even a modest radar system can detect the change and record the modulation waveform.

If the plasma is over-dense for a particular radar frequency, and if the wavelength and plasma scale height are related properly, reflectivity is very high.

Melpar is investigating the combined plasma physics-electromagnetic boundary value problem in detail. In its experiments, a plasma modulation tube (see cover picture) is being used to help verify the Melpar theory of data transfer through a plasma sheath.

Coils on the tube "ears" produce the main plasma. The central Vycor coil modulates plasma density. A focused-microwave plasma-diagnostic system is employed to measure reflected power variations. The two do u b le probes shown in the picture are used to measure electron density and temperature at different radial points within the plasma.

Neon is used in the tests to expedite the theoretical and experimental correlation of results, largely because of the well-behaved cross-section of the gas as a function of electron energy.

issiles and rockets, September 12, 1960



Beneath the wings of its B-52 intercontinental bombers SAC now packs a formidable new weapon—the GAM-77 HOUND DOG air-to-surface missile. The first operational unit to carry the supersonic HOUND DOG is the 4135th Strategic Wing, based at Eglin Air Force Base, Florida.

This B-52/GAM-77 union greatly extends the useful life and striking power of SAC's long range bombers

and adds to the command's operational flexibility. The HOUND DOG's versatile capabilities have been

SAC FLEXES A NEW MUSCLE

demonstrated in a number of free flights over the Atlantic Missile Range and the Eglin Gulf Test Range. In addition, it has withstood many extreme environmental tests including a 10,800 mile flight over the North Pole ending with a successful firing over AMR.

In just 30 months, the HOUND DOG air-to-surface missile progressed from the drawing board to its first flights with SAC crews. Combined with the

B-52 bomber, the HOUND DOG gives SAC a powerful new deterrent for preserving world peace.



## Technical Countdown-

#### PROPULSION

#### Answer to Solid-Propellant Mystery?

An explanation of why erratic variations in temperatures and pressures result from acoustic resonance during burning n.ay soon be at hand. According to Dr. Frank McClure of Applied Physics Laboratory, pressure transducers able to live in the 5000°F combustion temperatures are just becoming available and can be expected to help shed some light on the problem—one of the most critical in solid-propellant technology.

#### Propellant Design Ups Minuteman Mass-Fraction

Secret of the *Minuteman* booster's mass-fraction of 0.89 —best for any big solid rocket—is a combination internal configuration that eliminates tail-off burning of residual silver. The boundary between slow-burning and fast-burning propellant is designed so that the flame reaches all sections of the outer case simultaneously.

#### New Saturn Booster Tests Slated

The next series of *Saturn* static tests, beginning at Huntsville late this month or next, will simulate the actual flight configuration of the giant booster. The tail section will be completely enclosed so that eventual leakages will show up. A tail shroud, tail flame shield, and tail heat shield will be added to the SAT prototype tested in last spring's series. Last tests demonstrated that each of the eight engines behaves as if it were operating completely on its own.

#### **ELECTRONICS**

#### Space Surveillance Improvement Drive

There's widespread feeling that the U.S. must develop a more effective space surveillance system. ARPA—which is getting out of management side—will continue to pursue R&D. Primary needs are methods for identifying detected satellites and longer range (over 1000 miles) capability.

#### Project PRESS Gets Under Way

ARPA has started work on Project *PRESS* (Pacific Range Electromagnetic Signature Study) aimed at detection and identification of ballistic missile warheads. Part of Project *Defender*, *PRESS* is a more sophisticated version of the current DAMP study being conducted at Atlantic Missile Range.

#### Pyrogyro Powered by Tiny Charge

A pryotechnic gyroscope developed by Giannini Controls uses a three-gram explosive charge in the hermetically sealed unit to drive its rotors. The propellant is ignited electrically. Gases escape through tiny holes to provide a jet-like impulse which drives rotor up to 36,000 rpm within one-tenth second after ignition. Running time for the halfpound gyro is four minutes.

#### New Cryogenic Phenomena Observed

Scientists at Varian Associates are attempting to predict and measure plasma effects under conditions which apply in a solid-state material. Most work is done at liquid-helium temperatures. Varian is believed to be first to attempt a thorough exploration of plasma effects in semiconductors.

#### missiles and rockets, September 12, 1960

#### **EIA Hits Lower Electronic Tariffs**

Electronic Industries Association has gone on record against tariff negotiations aimed at cutting duties on any electronic products. In support of its opposition, EIA declared that lowering import bars would cause "deterioration, rather than technological progress, in our military programs."

#### **Radio Signal Super-Detector Developed**

A new adaptive waveform recognition system for detecting and classifying unknown or concealed radio signals has been developed by General Electric Research Laboratory. The system has reportedly detected signals buried in random noise that defied detection by trained observers. According to GE, the system's operation is limited to narrow-band signals and would not be a counter to a noise communication system such as GE's recently announced "Phantom" (M/R, Sept. 5, 1960).

#### ADVANCED MATERIALS

#### Meteoroid Protection by Bumpers

Spacecraft weight reductions up to 50% in outer-wall construction can be achieved through meteroid bumpers or multi-wall configurations. Tests at GE's MSVD show that a large part of a meteoroid's kinetic energy can be dissipated, resulting in only a mild pitting of a vehicle's skin. Test pellets reached velocities of 18,800 ft/sec.

#### **Research in Rolled Beryllium**

In an effort to reduce the cost of end parts, the Air Force is spending about \$300,000 on an R&D program for rolled beryllium structural shapes. Beryllium Corp. will perform the basic studies, while certain phases of the program will be carried out by Allegheny Ludlum, The Budd Co., and Nuclear Metals.

#### Ceramic-like Resins Still in Early Development

Latest word from the British firm, Artrite Resins, is that their ceramic-like resins (TECHNICAL COUNTDOWN, June 6, 1960) have not yet been developed sufficiently to warrant announcing availability, price, or even a trade name.


#### Latest on Boron

Decaborane and pentaborane are available in lab quantities from Olin Mathieson's Energy Division . . . Callery Chemical reached an agreement with Imperial Chemical Industries Ltd. for an exchange of assessment information in certain aspects of the field of boron compounds. Acquisition by either party of non-exclusive royalty-bearing licenses under the other's patents is one aim of the pact.

#### ASW ENGINEERING

#### **ASW Almost Limitless Area**

A Naval Ordnance Laboratory study shows that there are about 1500 different ASW operational situations—based on the wide variety of vehicles, locations, threats, types of war, and tactics.



Reaction controls at work in space - symbolized.

#### STEERING GEAR FOR ASTRONAUTS

Conventional aircraft control surfaces will not guide space ships and capsules. Rudders, ailerons and elevators find no resistance and hence produce no reaction to their movements where there is no atmosphere. Even at altitudes only half way up, they are sluggishly ineffective.

The accepted answer to a dependable steering mechanism for astronauts is a system of jet reaction controls developed and produced by Bell Aerosystems Company. First used on Bell's own supersonic X-1B several years ago, the system has been greatly improved and adopted for the X-15, the Mercury man-in-space project and other space vehicles.

Through strategically located, low and high thrust (1 to

1500 pound) rocket engines, Bell's reaction controls not only position and guide the ship by controlling the roll, pitch and yaw, but they also provide for orbit changes and retro-thrust. Some of the jets are throttleable while others can be operated in combination to provide the astronaut positive and flexible control.

This revolutionary steering gear for space, available using monopropellants or high energy bipropellants, is just one of many advanced projects which are currently engaging the diversified talents of Bell Aerosystems Company in the fields of rocketry, avionics and space techniques. Engineers and scientists seeking challenging, long-range career opportunities can find them at Bell.

#### BELL AEROSYSTEMS COMPANY

BUFFALO 5. N.Y.



DIVISION OF BELL AEROSPACE CORPORATION Successor to the Defense Group of Bell Aircraft Corporation

### advanced materials

## **Tungsten Nozzles by Vapor Deposit**

NBS develops method using hexafluoride which makes complex parts easily and cheaply; missile company in the act

#### by William Beller

TUNGSTEN NOZZLES can now be made easily and cheaply through a process recently disclosed by the National Bureau of Standards.

The vapor deposition method is used.

This means that the excellent hightemperature strength of tungsten can at last be exploited for making highly complex parts.

Although the process is still in its early developmental stage, at least one large missile company is hastening to try it for major work.

Here is the way the job is done: A mold of the part to be made is first preheated inductively to about  $1200^{\circ}$ F in a hydrogen atmosphere. Then the gases tungsten hexafluoride (WF<sub>4</sub>) and hydrogen are passed over the mold. The result is a tungsten coating deposited on the heated surface while hydrogen fluoride passes off as a waste gas.

The hexafluoride is commercially available and costs only about \$25 per pound. The tungsten coating formed by it has a density of 19.3 gm/sq cm the theoretical density of the pure metal.

This density is higher than that of tungsten compacts made by powder metallurgy or flame spraying methods. Reason is that pores are introduced by these two methods but not by the gas deposition one.

Deposits up to 1/8-in. thick have already been obtained. A 1/16-in. coating was made in one hour—a speedy job, especially when compared with conventional electroplating.

• An unruly metal—Tungsten has only recently been put to high-temperature use in forms other than wire and strip. Unhappily, the metal's brittleness and hardness have prevented its being machined by conventional means. Only during the past two years have forging and skull casting techniques been successful. Thus, strong efforts have been going on to get a practical way to deposit tungsten coatings.



TUNGSTEN-PLATING PROCESS takes place in ceramic cylinder shown at left. Waste gases are absorbed in center vessel. NBS chemist Jean Connor monitors process.

Tungsten deposition from aqueous or organic solutions was tried unsuccessfully. An effort was made to release the metal from fused electrolytes. The rate of plating was too slow, the deposit too rough, and the coatings could not be built up to the desired thickness.

Vapor phase deposition was then tried. An early chemical used, and one that is still being experimented with, is tungsten hexachloride (WCl<sub>6</sub>).

The hexachloride is a solid and therefore has to be vaporized—an unwelcome complication. Also, the plating process is highly sensitive to the rate of WCl<sub>a</sub> flow and requires a mold heated to  $1740^{\circ}$ F. This temperature is above the service point of most steels.

Bureau scientists turned to the hexafluoride for two reasons: (1) The compound is a gas at room temperature. (2) Tungsten readily forms only one compound with fluorine, the hexafluoride. Thus the chemical reaction during deposition is straightforward, uncomplicated by side reactions, and makes highly efficient use of the metallic gas.

W. E. Reid and Dr. A. Brenner of NBS's electrodeposition group devised the present method. The work is being sponsored by the Navy. Coincidentally, a similar method has been developed by the Bureau of Mines.

An industrial organization, still secretive about its pilot plant process of depositing tungsten, is also believed to be using the hexafluoride method.

• Technique can be crude—The process is simple enough to be done in most laboratories. The object to be plated is put inside a ceramic cylinder, the air is pumped out and replaced by hydrogen. A controlled temperaturc induction furnace heats the object to



TUNGSTEN ELZ-ZON (nozzle insert) made by vapor deposition process is s h ow n full-scale. High - temperature problems are lessened by housing in loosely fitting graphite blocks.

1200°F. Then two gases, tungsten hexafluoride and hydrogen, are passed through ordinary flow meters into the reaction chamber.

When the gas mixture contacts the heated object, the reaction leaves a tungsten coating on its surface. At the same time, hydrogen fluoride gas is formed and subsequently absorbed in a metal cylinder containing sodium fluoride.

Reid and Brenner report that although the theoretical ratio of three moles of hydrogen to one mole of hexafluoride is needed for complete reduction, satisfactory coatings are obtained when the ratio is lower. In practice, smooth coatings are insured by using a hydrogen-to-hexafluoride ratio greater than six.

Wide variations in the system have

no major effects either on the process' efficiency or on the coating's quality. Although the optimum temperature range for rapid formation of smooth deposits is between  $1200^{\circ}$  and  $1300^{\circ}$ F, temperatures in the range from  $700^{\circ}$  to nearly  $1650^{\circ}$ F are all effective. At  $1650^{\circ}$ F, definite crystal growth is observed.

• Made-to-order thicknesses—Bonding of tungsten to various materials was studied. Adhesion to molybdenum and to nickel shows up good; to copper, somewhat weaker; and to iron, rather poor. The tungsten-graphite bond is about as strong as the graphite itself. Tungsten deposited on ceramics also displays good bonding characteristics.

To obtain a stronger bond to graphite. Reid and Brenner decided to siliconize the surface. Here in effect, a



SPECIMENS OF simple and complex forms and coated objects produced at NBS. Note plated rocket nozzle (right bottom) and thick solid-tungsten cap (right center),

silicon carbide film was first formed on the graphite. Improvement in the adhesion of the subsequent tungsten coating resulted.

One such tungsten-plated graphite nozzle has withstood a 35-sec. firing test. More rigorous tests are being planned. In addition, preliminary experiments with vapor deposition of the metal rhenium have begun at NBS.

Under good conditions, tungsten can be deposited up to a mil a minute. Thus the process lends itself to continuous p r o d u c t i o n of tungsten-coatedstrips and wires.

Although plating a metal strip or wire is simple, the uniform distribution of tungsten over an irregularly shaped object is a problem that must be individually solved.

Experiments show that a more uniform thickness of coating is obtained if the plating chamber is much larger than the object. Furthermore; the metal is deposited in greatest thickness where the gas mixture first contacts the object. Hence, coating thicknesses can be appropriately distributed by passing one gas, say  $WF_n$ , through the main opening in the chamber; and at the same time, by directing the other gas by means of a system of injector tubes and spouts to the desired places on the object.

The maximum thickness of deposit that can be obtained by this vapor deposition method has yet to be determined. If there is a limitation, it is probably brought about by the maximum allowable roughness of the plated surface.

• **'Elzzons' held by graphite**—Sometimes a pure tungsten part is wanted. In this event, the metal shape that took the initial deposition is dissolved in a suitable acid.

This process is used for making nozzle inserts, which are subsequently housed in loosely fitting graphite blocks. It is believed that this technique for engaging the inserts cuts down on thermal shock problems; it also eliminates the differential expansion trouble that could exist between the tungsten and its substrate metal or graphite underhigh-temperature conditions.

Probably influenced by Samuel Butler's book *Erewhon*, the NBS scientists have dubbed such an insert an "elzzon," which is "nozzle" spelled backwards.

The high value of tungsten as a structural material for high-temperature use and the simplicity and cheapness of the hexafluoride process will probably bring a number of companies into the tungsten plating field. Meanwhile, the NBS group is studying the crystal structure of the deposited tungsten and the means for altering it to get increased strength and less stress.

### advanced materials

## LiH Studied as Hydrogen Generator

FEASIBILITY STUDIES on the production of hydrogen from lithium hydride for a number of space uses are under way at Tapco Group's Test Center, Roanoke, Va.

The lithium hydride work was started because of its potential as a hydrogen producer—one pound of oure hydrogen for every four pounds of lithium hydride. This capability has been demonstrated experimentally.

There are a number of applications for such a generator. Underwater probulsion devices, deep space probes and oortable power supplies for ground use are among those being considered.

According to Tapco, the hydrogen would be used with an oxidizer which could be either compressed or liquid oxygen. The energy conversion mode would be either a turbine or a fuel cell.

• High thermal energy—The main advantage of such a system is in the large quantity of heat released in the reaction—25,590 cal/gm-mole if all of the hydride is converted to hydrogen. If an adequate supply of water is available and the hydride is converted only to the oxide, the amount of  $H_2$  produced is not affected but the heat quantity drops to 15,600 cal/gm-mole.


In order to utilize the LiH most effectively, it is necessary to re-circulate the water—which results in combustion of hydrogen with oxygen. In a system this means that the steam generated in passing through the system must be pumped back up to the pressure encountered in the hydrogen generator inlet.

With hydrogen-oxygen fuel cells, removal of the water from the cell with a pump would require an electric motor drive. Reuse of the water to generate more hydrogen greatly reduces the water of the overall system.

Tapco points out that this hydrogen production method is not to be regarded as a panacea for the problems in either carrying bottled pressurized hydrogen or in cryogenic storage. As in most applications, there are certain systems in which the use of LiH is attractive.

The use of LiH with water is not a new application. Balloons have been filled through this means for years. The major hurdle is the generation of  $H_2$ in large volume at high pressure.

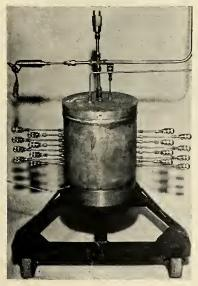
Generators have been built at Tapco-Roanoke which produce hydrogen at pressures from 500 to 1500 psi. One



ACCUMULATED OPERATING time of one hour resulted in these cracks in a plate of type 304 stainless steel contained in the lithium hydride system.

large feasibility generator has been successfully operated with a hydrogen production rate of 12 lbs. per hour.

Techniques of control have been worked out and methods of restricting the maximum temperatures within the



LARGE LITHIUM HYDRIDE HYDRO-GEN generator can turn out 12 pounds of pure hydrogen per hour. The feasibility device is 12 in, in diameter.

generator have been devised. Such temperatures may vary from 1700°F to around 3200°F.

The method of starting the generator is probably the most difficult aspect of the operation and Tapco considers this proprietary.

Particle size, chamber configuration, response times and a large number of other items have been investigated by the researchers.

#### Twin Coach Machine Folds Metal Into Corrugations


Metal can be folded into corrugated shapes with a unique machine developed by Twin Coach Co., Buffalo, N.Y.

In contrast to the usual method of drawing such configurations, the device makes possible simultaneous perforating, off-setting, slotting or lancing. Thus an infinite variety of patterns is possible.

The key element in the process is a cam-controlled action, which moves the forming dies in both horizontal and vertical planes. Die costs range from \$800 for a simple design to \$3500 for complex ones. But each die gives about 1000 hours of use.

At present, folded metal is available in gauges from 0.002 to 0.030 in. at a tolerance of 0.001 in.

missiles and rockets, September 12, 1960



### RESEARCH AND DEVELOPMENT AT LOCKHEED



### ... is setting the pace in space for years ahead

Lockheed Missiles and Space Division's progress transcends even that of an era marked by phenomenal scientific growth. To an important degree, the Division's research and development activities are considered to be the basis of its success.

As systems manager for the Navy POLARIS Missile and the Air Force AGENA Satellite in the DISCOVERER, MIDAS and SAMOS programs, the Division is engaged in extensive research in many diverse engineering and scientific fields. Some highlights of current research and development activities include: Operations research and preliminary design; nuclear and space physics; physical electronics; chemistry; materials; mathematics; engineering mechanics; electronic communications and instrumentation; and computer research and development.

Research is a concept which holds many different meanings to those concerned with science and technology. At Lockheed, a distinction is made between the *nature* of the work and its *objectives*. Consequently, such terms as basic research, applied research, systems or operations analysis, engineering and development are used. A given individual might find that his personal inclination often leads him quite naturally from one type of research to another. Recognition of this desire is reflected in the scope of work conducted in the Research Branch at Lockheed Missiles and Space Division. Principal research activities are: Pure and applied research; advanced design; engineering analysis; electronic prototype development; and machine computation.

Organization is determined by the *technical field* rather than by the *type of research*. For example, a structural dynamicist, as a member of the Structures Department, may, on one occasion, work on future space vehicle configurations, at another time be associated with current projects such as the POLARIS or Satellite programs, or he may be engaged in basic research at the research laboratory. In each case, the individual has the opportunity to maintain as much or as little contact as he wishes with others in his field of interest.

Important staff positions at Lockheed's Research and Development Branch in Palo Alto are available. Those scientists and engineers with experience related to the above areas are invited to write to: Research and Development Staff, Dept. I-29A, 962 West El Camino Real, Sunnyvale, California. U.S. citizenship or existing Department of Defense industrial security clearance is required.

## Lockheed MISSILES AND SPACE DIVISION

SUNNYVALE, PALO ALTO, VAN NUYS, SANTA CRUZ, SANTA MARIA, CALIFORNIA CAPE CANAVERAL, FLDRIDA • HAWAII



Missiles and Rockets

## ASTROLOG

### A status report on U.S. missiles and rockets and all space vehicles presently in orbit

SEPTEMBER, 1960

\* Indicates change since July 4 edition

PROJECT	CONTRACTORS	DESCRIPTION	STATUS
SPACE VEHICLES			
ADVENT (ARPA-Air Force)	GE-Bendix prime for polar-orbiting phase	New overall name for advanced com- munications satellites STEER, TACKLE and 24-hour instantaneous repeater called DECREE	R&D
*AEROS (NASA)	No contract announced	24-hour weather satellite to be boosted by CENTAUR or SATURN	Planning. First flights would be in 1964 or 1965
*AGENA (Air Force)	Lockheed, prime; Bell, propulsion	1700-pound satellite after burnout; AGENA B stop-start engine will have about double fuel capacity of AGENA A	Used in DISCOVERER program larger AGENA B also to be use with ATLAS and THOR. NASA als will use to take place of canceller VEGA
*APOLLO (NASA)	No contract announced	Three-man spacecraft capable of or- biting moon or becoming space sta- tion; probably winged for lunar flights; boosted by SATURN	Competition on for 6-month stud contract to be awarded Nov. 14 R&D prime to be chosen in FY '6
ATLAS-ABLE (NASA)	STL, prime; GE/Burroughs, Arma, guidance; Rocketdyne, Aerojet-Gen- eral, ABL, propulsion	Orbit 200-lb. vehicle around moon or send into deep space	Two lunar orbit attempts beginnin this summer
CENTAUR (NASA)	Convair, prime; Pratt & Whitney/- JPL, propulsion	Pair of LOX-liquid hydrogen engines, 30,000 lbs. total thrust, atop ATLAS booster, capable of orbiting B000 lbs. or accelerating almost 3000 lbs. to escape velocity	First test flight in 1961; first engin delivered
*COURIER (ARPA-Army)	Army Signal Corps, prime	Delayed repeater communications satellite	COURIER IA launching failed i August because of booster blow-up Next shot expected in October
*DISCOVERER (Air Force)	Lockheed, prime; GE, re-entry vehicle	THOR-AGENA launchings of early stabilized satellites; main purpose is to test techniques for SAMOS	14 launchings; capsule recovere from orbit on No. 13 & 14. No. 1 to carry small primate. Total 35 shot planned
DYNA-SOAR I (Air Foice)	Boeing, space craft and systems in- tegrator; Martin, propulsion	Boost-glide orbital space craft; first space bomber; TITAN I booster; TITAN II probably to be used later	R&D first glider flights from Ed wards AFB by 1962; intensive ma terial studies underway
*ECHO (NASA)	Langley Research Center, prime	Puts 100 ft. inflatable sphere in 1000 mile orbit; passive communication satellite	Second launching attempt successfi Aug. 12
*FIREFLY (NASA)	No contract announced	Geodetic survey satellite	No funding
JUNO II (NASA)	ABMA/Chrysler, prime; Ford Instru- ment, guid.; Rocketdyne/JPL, prop.	Early deep space booster; small pay- load	Five more shots planned
*MARINER (NASA)	JPL, prime	600-1200 lb. unmanned spacecraft for early interplanetary missions; boosted by ATLAS-AGENA B	Seven shots planned beginning ner year
*MERCURY (NASA)	NASA, prime; McDonnell, capsule	First manned satellite	Program slipping about one yea First manned capsule launching b REDSTONE down Altantic Range sti scheduled for Dec. but probably w slip to 1961. First manned orbit she still scheduled for 1961
MIDAS (Air Force)	Lockheed, prime	Early-warning satellite; detect ICBM launchings by infrared before birds leave pad; R&D models weigh 2 tons; operational system to have 12-15 satellites	R&D second launching May 24 pa tial success
*NIMBUS (NASA)	Contract to be let shortly	Follow on to TIROS weather satellite	First launching scheduled for ear 1962

PROJECT	CONTRACTORS	DESCRIPTION	STATUS
OVA (NASA)	No prime announced; Rocketdyne,	Clustered 6-9 million Ib. booster plus	Early R&D on 1.5 million lb. F-1
	propulsion	upper stages	engines
OAO (NASA)	No contract announced	3500-lb. orbiting astronomical satel- lite observatory equipped with tele- scope; boosted by ATLAS-AGENA B	Contract to be awarded soon; II firms or teams competing
OGO (NASA)	No contract announced	1000-lb. satellites with instruments for geophysical measurements; polar (POGO) and eccentric (EGO) shots planned; ATLAS-AGENA B booster	Procurement planned in early 1961
RION (ARPA-Air Force)	General Atomic	Space station launched by series of atomic explosions	Advanced engineering studies under way; tests may be attempted; pro- gram shifted to Air Force alone
PROJECT 3059	Aerojet-General, Grand Central, pro- pulsion	Solid motor in 1 million to 2 million Ib. thrust class	Research determining feasibility; NASA contracting for complemen- tary studies with United Technology Corp.
PROSPECTOR (NASA)	No contract announced	Soft-landed, remote control, un- manned moon exploring spacecraft. SATURN booster	Planning. First flight planned by 1965
RANGER (NASA)	JPL, prime; Aeronutronic, capsule; Hercules, retrorocket	300-lb. rough landed instrumented capsule on moon; ATLAS-AGENA B booster	R&D first flight planned 1961 or 1962
REBOUND (NASA)	No contract announced	System of 12 or more passive com- munications satellites launched sev- eral at a time	Study
rSAMOS (Air Force)	Lockheed, prime	Reconnaissance satellite; formerly SENTRY	R&D stabilization already achieved in DISCOVERER series; first test launching scheduled this year; sched- uled to be operational late 1962, early 1963 under new, bigger pro- gram
ATURN (NASA)	NASA Marshall Center, prime and booster; Douglas and Convair, upper stages; Rocketdyne, booster and mid- stage engines; Pratt & Whitney, top- stage engines	Series of multistage vehicles based on 1.5-million-lb. clustered booster and upper stages using combinations of LOX-liquid hydrogen engines. Earliest model will orbit 20,000-lb. payload	Static firings of clustered booster in progress successfully since April; first flight test spring of 1961; flight with live upper stages scheduled 1963
*SCOUT (NASA-Air Force)	Chance Vought, prime; Minneapolis- Honeywell, guidance; Aerojet-Gen- eral/Allegany/Thiokol, propulsion	Solid four-stage satellite launcher; 200 lb. payload in orbit	Air Force and probably Navy also to use for research; first test in April and July partially successful; AF version called HETS
SURVEYOR (NASA)	No contract announced; STL, Mc- Donnell, North American, Hughes competing	Soft-landed 100-300 lb. instrumented spacecraft on moon; ATLAS-CEN- TAUR booster	Competing studies to be completed in November; R&D contract to be awarded 1961; first moon flights '63-'64
THOR-ABLE-STAR (Air Force-NASA)	STL, prime; Rocketdyne/Aerojet- General/ABL, propulsion	Three-stage vehicle with orbital capa- bility of 200 lbs. New ABLE-STAR upper stage has restart engine, boosts heavier payload	ABLE-STAR operational in TRANSIT
(HOR-AGENA (Air Force)	Lockheed, prime; Bell, propulsion	Two-stage vehicle capable of orbit- ing more than 300 lbs. AGENA-B restartable upper stage boosts pay- load capacity to 1250 lbs.	Operational in DISCOVERER pro- gram. AGENA-B first used May 24 to launch MIDAS II. NASA to use extensively beginning late '61
THOR-DELTA (NASA)	STL, prime; IT&T, guidance; Rocket- dyne / Aerojet-General / Allegany, prop.	Improved THOR-ABLE with 480-lb. payload capability	To be used in ECHO and TIROS programs. Used successfully in ECHO I shot
★TIROS (NASA-AF-Army- Navy-Wea. Bu.)	RCA-Army Signal Corps, prime	Meteorological satellite; TV pictures of cloud cover	R&D first launching in April a suc- cess; two more scheduled; one late this year
★TRANSIT (ARPA-Navy)	Johns Hopkins Laboratory, prime	Navigational satellite; R&D model weighs more than 250 lbs.; opera- tional model about 50 lbs.	TRANSIT IB R&D satellite put in orbit April 13; IIA plus piggyback satellite successfully in orbit June 22, four satellite TRANSIT systems sched- uled operational 1962; next R&D launching late fall
TRIBE (ARPA)		Family of space launching vehicles	Planning
*VOYAGER (NASA)	No contract announced	Unmanned spacecraft to orbit Mars or Venus; eject capsule for re-entry; SATURN booster	Study; first flight planned by 1965
YO'YO (Navy)	No contract announced	Tactical sea-launched one-pass recon- naissance satelloid	R&D

PROJECT	CONTRACTORS	DESCRIPTION	STATUS
X-15 (NASA-AF-Navy)	North American, prime; Thiokol, pro-	Rocket plane; 3600 mph; flight at	Powered flights in progress; plane
	pulsion	edge of space; on AF model each XLR-II rocket engines develop 16,- 000 lbs, of thrust; later XLR-99 en- gines to develop 50,000 lbs. Three planes delivered	#1 has hit Mach 3 and more than 80,000 ft. with XLR-II engine; plane #2 out of operation for installation of more powerful XLR-99 engine for fall flight; plane #3 heavily dam- aged by fire June 8 in test prior to flight with XLR-99
MISSILES & ROC	KETS		
ALFA (Navy)	Avco, prime	ASW surface-to-underwater; 500 lb. solid; conventional; formerly called ABLE	Deployed on destroyer escorts
ASROC (Navy)	Minneapolis-Honeywell, prime; San- gamo Electric, Sonar; Torpedo, GE; depth charge, M-H.	Surface-to-underwater; solid rocket torpedo or depth charge; nuclear or conventional, range about 8 miles	R&D operational on Destroyers Nor- folk & Peary; plans call for deploying on 150 destroyers and cruisers
ASTOR (Navy)	Westinghouse, prime	ASW underwater to underwater; rocket torpedo; nuclear	R&D
★ATLAS (Air Force)	Convair, prime; GE/Burroughs, Arma, guidance; Rocketdyne, pro- pulsion; GE, re-entry vehicle	ICBM; more than 5500-to-7500 mile range; liquid; nuclear; Atlas "E" series has inertial guidance; earlier Atlas "D" has radio inertial	60 military launchings: 39 successes, 8 partial, 13 failures; 6 scientific launchings: 4 successes, 1 partial, 1 failure, 11 scheduled sites for 13 squadrons named; partial squadrons operational at Vandenberg A
*ARM (Air Force)	No contract announced	Anti-radar missile	Studies; plan for separate missile shelved at least temporarily
BOMARC-A (Air Force)	Boeing, prime; Westinghouse, guid- ance; Marquardt/Aerojet, propulsion	Ramjet surface-to-air interceptor; liquid booster; 200 m. range; Mach 2.7; nuclear	First squadron operational at Mc- Guire AFB, N.J.
BOMARC-B (Air Force)	Boeing, prime; Westinghouse, guid- ance; Thiokol, propulsion	Ramiet, surface-to-air; solid booster; Mach 2.7; more than 500 m. range; nuclear	Ten launchings: 2 successes, 8 fail- ures; first successful flight April 14 Production program sharply cut back by Air Force
BULLPUP (Navy-Air Force)	Martin, prime; Martin, guidance; Thiokol (Reaction motors), propulsion	Air-to-surface; 4-8 mile range; con- ventional 250-lb, bomb; new model has pre-packaged liquid; nuclear- tipped model under development	Deployed with Atlantic and Pacific Fleets; bigger model under R&D Air Force buying modified version; Ma- rines launching BULLPUP from heli- copters
COBRA (Navy)	No contract announced	Anti-ship radar missile	Early R&D
COBRA (Marines)	Boelkow Entwicklungen, West Ger- many, prime; Daystrom, U.S. dis- tributor	24.6-pound anti-tank missile; I mile range; 191 mph speed; solid propel- lant	Marines planning to purchase; Army considering them; already opera- tional with West German troops
CORPORAL (Army)	Firestone, prime; Gilfillan, guidance; Ryan, propulsion	Surface-to-surface; 75-mile range; liquid; nuclear	Deployed with U.S. & NATO troops in Europe
CORVUS (Navy)	Temco, prime; W. L. Maxson guid- ance; Reaction Motors, propulsion	Air-to-surface; pre-packaged liquid; radar homing; about 100-miles range	First successful test July 18, 1959
CLAYMORE (Army)	No contract announced	Anti-personnel missile	R&D
CROW (Navy)	No contract announced	Air-to-air missile	R&D has been flight tested
DAVY CROCKETT (Army)	In-house project at Rock Island, III., arsenal	Surface-to-surface; solid; bazooka launched; sub-kiloton nuclear war- head; two launchers of different size for various ranges; vehicle mounted or carried by two men	R&D operational in FY '61; first NATO deliveries also FY '61
★EAGLE (Navy)	Bendix, prime; Bendix, guidance; Aerojet propulsion; Grumman, air- frame	Air-to-air: 100-mile range; nuclear; for launching from relatively-slow Douglas Missileers now under de- velopment; Eagle is 15 ft. long; wt., about 2000 lbs., Mach 4; solid	R&D Missileer production run re- ported to be 120 in next few year:
*FALCON (Air Force)	Hughes, prime; Hughes, guidance; Thiokol, propulsion	Air-to-air; 5-mile range; Mach 2; solid; conventional; GAR-11 has nuclear warhead	GAR-1 through GAR-4 operational: GAR-9 & 11 R&D
GENIE (Air Force)	Douglas, prime; Aerojet-General, propulsion	Air-to-air; unguided; I.5-mile range; nuclear	Operational
GIMLET (Navy)	No contract announced	Air-to-surface; unguided; considered highly accurate	R&D
HAWK (Army)	Raytheon, prime; Raytheon, guid- ance; Aerojet-General, propulsion	Surface-to-air; 20-mile range; solid; conventional; designed to hit low- flying planes	Operational; units training for early deployment to Europe and Far East; advanced Hawk under development; Jan. 29 successfully intercepted Honest John, first known intercept of one tactical missile by another

PROJECT	CONTRACTORS	DESCRIPTION	STATUS
IONEST JOHN (Army)	Douglas, prime; Hercules, propulsion	Surface-to-surface; unguided; 16.5- mile range; nuclear	Operational; deployed in Europe
OUND DOG (Air Force)	North American, prime; Autonetics, guidance; Pratt and Whitney, pro- pulsion	Air-breathing air-to-surface; 500-mile range; Mach 1.7; turbojet; nuclear	Operational; to be launched from B-52G intercontinental bombers; stockpile expected to exceed 400; training fully underway
JPITER (Army)	Chrysler, prime; Ford Instrument, guidance; Rocketdyne, propulsion; Goodyear, re-entry vehicle	IRBM; liquid; nuclear	To be deployed with Italian troops in Italy and may be used as AICBM target drone; 29 military launchings: 22 successes; 5 partials; 2 failures. One 15-bird squadron to be de- ployed in Turkey. Last R&D test shot launched Feb. 4
LACROSSE (Army)	Martin, prime; Federal Telecom- munications Laboratories, guidance; Thiokol, propulsion	Surface-to-surface; highly mobile; 20- mile range; solid; nuclear	Operational; 4 units being trained; 3 more planned for 1960; being de- ployed in Europe and Far East; ad- vanced LACROSSE R&D program dropped at least temporarily
TTLE JOHN (Army)	Emerson Electric, prime; ABL, pro- pulsion	Surface-to-surface; unguided; 10- mile range; solid; nuclear	Operational this year; units training with it
DBBER (Army)	No contract announced	Surface-to-surface; cargo carrier; 10- 15 mile range; also can drop napalm; LOBBER with warhead called BAL- LISTA	Studies
LULU (Navy)	General Mills/Naval Ordnance Lab, prime	Small nuclear depth charge air- dropped or launched by ASROC	Operational
MACE (Air Force)	Martin, prime; AC Spark Plug, guid- ance; Allison, propulsion	Air-breathing surface-to-surface; more than 650-mile range; turbojet & solid; nuclear; B model has 1000-m. range	Being deployed with U.S. troops in West Germany; now all mobile but hard-base version in R&D first launched from prototype hard site in July
ATADOR (Air Force)	Martin, prime; Thiokol/Allison, pro- pulsion	Air-breathing surface-to-surface; 650- mile range	Being turned over to West Germans; also deployed in Far East
MAULER (Army)	Convair, prime	Surface-to-air; IR guidance; highly mobile antiaircraft and antimissile missile for field use; to be on tracked vehicle; 12 missiles in each launcher	R&D NATO may buy
MINUTEMAN (Air Force)	Boeing, major contractor; Autonetics, guidance; Thiokol, propulsion first stage; Aerojet, propulsion second stage; Hercules, third stage; Avco, re-entry vehicle; AMF-ACF rail launcher	2nd generation ICBM; solid; fixed or mobile aboard railroad trains; nu- clear; 3 stages	R&D scheduled to be operational mid-1962 at Malmstrom AFB; launch- ing of eight tethered birds from silos successfully completed in May; first full R&D launching from Cape in Dec.; tactical rail system tests com- pleted
-55 (Army)	Norris Thermodor, prime	Four-inch diameter, small, short- range poison gas rocket; to be fired from 45-tube launchers	Operational
ISSILE A (Army)	ARGMA to act as prime; six R&D contracts for components scheduled to be let soon	Surface-to-surface; 65-70 mile range; solid	Design studies
IKE-AJAX (Army)	Western Electric, prime; Western Electric, guidance; Hercules Powder, propulsion	Surface-to-air; 25-mile range; Mach 2.5; solid & liquid; conventional	Deployed in U.S., Europe & Far East; about 170 batteries in U.S.
NIKE-HERCULES (Army)	Western Electric, prime; Western Electric, guidance; Hercules & Thiokol, propulsion	Surface-to-air; B0-mile range; Mach 3+; nuclear; effective against tac- tical missiles as well as aircraft; mo- bile or fixed installation	Rapidly replacing NIKE-AJAX; more than B0 batteries deployed in U.S.
NIKE-ZEUS (Army)	Western Electric, prime; Bell Tele- phone, guidance; Thiokol and Grand Central, propulsion	Anti-missile; 3-stage; 200-mile range; solid; nuclear	R&D test launchings at White Sands. 9 R&D launchings: 6 successful, 2 partial, I failure. Test shots in the Pacific planned in mid-1961. Earlier shots from Pt. Mugu, Calif., into PMR. Administration has refused to okay Army recommendation to begin major production
PERSHING (Army)	Martin, prime; Bendix, guidance; Thiokol, propulsion	Surface-to-surface; two-stage solid; approx. 500-mile range; nuclear; transported on tracked FMC XM474 tracked vehicle	R&D to replace REDSTONE; 6 R&D launchings (live first stage; dummy second): 6 successes. Expected op- erational late 1962
<sup>3</sup> OLARIS (Navy)	Lockheed, prime; GE, guidance and fire control; Aerojet-General, propul- sion; Lockheed, re-entry vehicle	Underwater and surface-to-surface; solid; 1200-mile range can hit more than 90% all targets in Russia; nu- clear	67 launchings of test vehicles: 46 suc- cesses; IB partial; 3 failures; launched from surface ship Aug. 27, 1959; expected on station late in 1960; 1100-mile plus range vehicles under test at Cape Canaveral; first sub launchings this summer; 14 subs built, building or authorized; 5 long-lead items authorized by DOD, 2 more by Congress

PROJECT	CONTRACTORS	DESCRIPTION	STATUS
RAVEN (Navy)	No contract announced	Air-to-surface; about 500-mile range	Study
REDEYE (Army)	Convair, prime; Atlantic Research,	Surface-to-air; 4-foot, 20-lb. bazooka-	R&D Marines also will use; NAT
	propulsion	type; IR guidance; solid; conven- tional; container-launcher disposable	may buy
REDSTONE (Army)	Chrysler, prime; Ford Instrument, guidance; Rocketdyne, propulsion	Surface-to-surface; liquid; 200-mile range; nuclear	Deployed with U.S. troops in Europe to be replaced by Pershing
REGULUS II (Navy)	Chance Vought, prime; Stavid, guid- ance; Aerojet-General, propulsion	Surface-to-surface; turbojet & solid; 500-mile range; nuclear	Deployed aboard U.S. submarine used as target drone
SERGEANT (Army)	JPL/Sperry, prime; Sperry, guidance; Thiokol, propulsion	Surface-to-surface; solid; more than 75-mile range; nuclear	Production. To replace CORPORA this year
SHILLELAGH (Army)	Aeronutronic, prime	Surface-to-surface; lightweight; can be vehicle-mounted	Early R&D
SIDEWINDER (Navy)	GE-Philco, prime; Avion, guidance; Naval Powder Plant, propulsion	Air-to-air; IR guidance; 6-7-mile range; conventional; new I-C models to have switchable IR and radar- guided warheads	Deployed with Navy and Air Force all-weather type under developmen
SKY BOLT (Air Force)	Douglas, prime; Nortronics, guid- ance; Aerojet, propulsion; GE, re- entry vehicle	Air-launched ballistic missile; more than 1000-mile range; solid; nuclear	R&D to be purchased by British; of erational 1964-65; both U.S. an British planes to test-launch fro Eglin AFB, Fla.
SLAM (Air Force)	No contract announced	Surface-to-surface; low-altitude; sup- ersonic; nuclear-powered ramjet; nu- clear	Study-R&D
SNARK (Air Force)	Norair, prime; Northrop, guidance; Aerojet-General, propulsion	Surface-to-surface; 5500-mile range; solid and turbojet; Mach .9; nuclear	Deployed at Presque Isle, Maine
SPARROW III (Navy)	Raytheon, prime; Raytheon, guid- ance; Aerojet-General, Thiokol, pro- pulsion	Air-to-air; 5-8 mile range; Mach 2.5-3; solid and pre-packaged liquid; conventional	Operational with carrier aircraf earlier SPARROW I obsolete; ne contract aimed at extending rang and altitude
SUBROC (Navy)	Goodyear, prime; Kearfott, guid- ance; Thiokol, propulsion	Underwater or surface-to-underwater; 25-30 mile range; solid; nuclear	Estimated operational date: 196 To be installed first on Thresh nuclear-powered attack submarine
SS-10 (Army)	Nord Aviation, prime	Surface-to-surface; primarily anti- tank; 1600-yards range; 33 lbs. solid; wire guided; conventional	Operational with U.S., French an other NATO and Western unit battle-tested in North Africa
SS-II (Army)	Nord Aviation, prime	Surface-to-surface; also helicopter- to-surface; 3800-yard range; 63 lbs.; wire guided; conventional	Operational. Under evaluation b Army
TALOS (Navy)	Bendix, prime; Farnsworth/Sperry, guidance; Bendix/McDonnell, propul- sion	Surface-to-surface; 65-mile range; solid & ramjet; Mach 2.5; nuclear	Operational aboard cruiser Galve ton
TARTAR (Navy)	Convair, prime; Raytheon, guidance; Aerojet-General, propulsion	Surface-to-air; 10-mile range; Mach 2; 15 feet long & I foot in diameter; solid dual-thrust motor; conventional	Many test firings in Pacific; e pected deployment 1960 as prima armament of guided missile d stroyers; production
★TERNE (Navy)	Kongsberg Vapenfabrikk, prime; Arma, systems integration	Surface-to-underwater ASW missile; 264 lbs.; 102 in. long; 105-lb. war- head	The Navy is buying the Norwegin missiles to equip two destroyer of corts
TERRIER (Navy)	Convair, prime; Reeves/FTL, Sperry, guidance; ABL, propulsion	Surface-to-air; 10-mile range; Mach 2.5; 27 feet long; solid; conventional	Operational with fleet
TERRIER-ADVANCED (Navy)	Convair, prime; Reeves/FTL, Sperry, guidance; ABL, propulsion	About 100% performance improve- ment over TERRIER	Operational Advanced TERRIERS be deployed about mid-1960
*THOR (Air Force)	Douglas, prime; AC Spark Plug, guidance; Rocketdyne, propulsion; GE, re-entry vehicle	Surface-to-surface IRBM; 1500-mile range; liquid; nuclear	Operational; 4 bases set up in En land, 63 military launchings: 42 st cesses; 11 partial; 10 failures; 35 s entific launchings: 29 successful, partial; 4 failures; R&D and "h rod" advanced tests complet Feb. 29
*TITAN (Air Force)	Martin, prime; Bell/Western Elec- tric, Remington Rand, TITAN I guidance; AC Spark Plug, TITAN II guidance; Aerojet-General, propul- sion; Avco, re-entry vehicle	range; liquid; 90 feet long; nuclear; TITAN I burns LOX-Kerosene; TITAN	cesses; 2 partial; 5 failures. 8 si for 12 squadrons named; 14 squ rons planned; TITAN 1 operatio
TYPHON (Navy)	Westinghouse, prime; Bendix propul- sion	Medium and long range seagoing anti-missile missiles; formerly called SUPER TARTAR and SUPER TALOS; solid booster and ramjet sustainer; conventional; supersonic	destroyers

PROJECT	CONTRACTORS		DESCRIPTION	STATUS	
VAGTAIL (Air Force)	Minneapolis-Honeywill, prime		Air-to-ground; low-level; solid; de- signed to climb over hills and trees	R&D	
VILLOW (Army)	Chrysler, prime		Highly-classified missile	R&D	
UNI (Navy)	Naval Ordnance Test Station, prime		Air-to-air, air-to-surface; solid; un- guided rocket; 5-mile range; con- ventional	Operational	
SATELLITES					
SATELLITE	COUNTRY		STATUS		
EXPLORER I (30.8 lbs.)	U.S.	Launched 1/31/58, est. life 3-5 years. Orbits earth, perigee: 213.9 m., apogee: 1192.9 m., period: 107.8 min. (Discovered Van Allen 8elt); not transmitting.			
VANGUARD   (3.25 lbs.)	U.S.	Launched 3/17/58, est, life 200-1000 years. Orbits earth, perigee: 406 m., apogee: 2450.7 mi.; period: 133.9; still transmitting.			
LUNIK I "MECHTA" (3245 lbs.)	RUSSIA	Launched 1/2/59. Believed to be in orbit around sun on 15 mo. cycle; not transmitting.			
VANGUARD II (20.7 lbs.)	U.S.	Launched 2/17/59, est. life 10 years +. Orbits earth but is "wobbling," perigee: 346.4 m., apogee: 2047.7, period: 125.4 min., inclination to equator: 32.88°; not transmitting.			
IONEER IV (13.40 Ibs.)	U.S.	Launched 3/3/59. Orbits sun, and achieved primary mission, an Earth-Moon trajectory; not transmitting.			
EXPLORER VI "PADDLE- WHEEL" (142 lbs.)	U.S.	Launched 8/7/59, est. life: to Aug. 1961. Orbits earth, former perigee: 156 m., former apogee: 26,357 m., former period: 12½ hours, present orbit unknown; speed: at perigee 23,031, at apogee 3126 mph., inclination to equator: 46.9°; not transmitting.			
VANGUARD III (about 100 lbs.)	U.S.	Launched 9/18/59, est. life 30-40 years. Orbits earth, perigee: 322.6 m., apogee: 2320 m.; period: 129.9; not transmitting.			
UNIK III (about 614 lbs.)	RUSSIA	Launched 10/4/59, est. long life, orbits earth-moon; took first picture far side of moon; est. perigee: 30,000 m., apogee: 291,000 m.			
rEXPLORER VII (91.5 lbs.)	U.S.	Launched $10/13/59$ , est. life 20 years, orbits earth, perigee: 343.7, apogee: 673; period: 101.2; transmitter to cut off in October.			
DISCOVERER V CAPSULE (less than 300 lbs.)	U.S.	Launched 8/13/59. Satellite burned up in atmosphere Sept. 28. Capsule also thought to have been destroyed, but it was later rediscovered and first thought to be an unidentified Soviet satellite. Est. life several months; period: 98.9; perigee: 119.6, apogee: 756.4.			
PIONEER V (94.8 lbs.)	U.S.	Launched 3/11/60, est. life: forever; orbits sun, interplanetary radio communication satellite, passed 20 million miles June 20; not transmitting.			
TIROS I (270 lbs.)	U.S.	Launched 4/1/60, Picture-taking weath	est. useful life: 3 mos., perigee: 42 er satellite; still transmitting.	8.9 m.; apogee: 468.1; period: 99.2.	
TRANSIT IB (265 Ibs.)	U.S.		est. life: 16 mos. minimum; perigee: 2 ellite. Not transmitting.	37.7; apogee: 442.9; period: 95.6. First	
₹SPUTNIK IV (10,008 Ibs.)	RUSSIA	191/429 on May 19	est. life: relatively brief; original pe 9. Last reported—Period: 94; perigee: manned space flight; attempt to retu ocket.	174.7; apogee: 406.2. Test of support	
MIDAS II (5000 Ibs.)	U.S.		est. life: 40 months; perigee: 300.1; a ed two days after launch; still transmit		
TRANSIT II-A (223 Ibs.)	U.S.	Launched 6/22/60; mitting.	est. life: 50 years; period: 101.7; per	igee: 389.2; apogee: 650.5; still trans	
*NRLI "GREB" (40 Ibs.)	U.S.		with TRANSIT 11-A; period: 101.7; satellite; still transmitting.	perigee: 657.8; apogee: 657.8. Solar	
DISCOVERER XIII (1700 Ibs.)	U.S.		period: 94; perigee: 156.6; apogee: 42 vered from Pacific 8/11—the first satel		
*ECHO I (132 lbs.)	U.S.	Launched 8/12/60; cessful orbiting of	est. life: one year; period: 118.2; pe a passive communications satellite.	erigee: 957; apogee: 1038.4; first suc	
DISCOVERER XIV (1700 Ibs.)	U.S.		period: 94.5; perigee: 116; apogee: 5 the first time in the air by a C-119 air		
*SPUTNIK V (10,120 lbs.)	RUSSIA	tion and weight ca	period: 90.72; perigee: 190; apogee: arrying two dogs and other living or neadow—the first successful return of	ganisms successfully ejected from orbit	
	· · · · · · · · · · · · · · · · · · ·		· · · · · · · · · · · · · · · · · · ·		

#### **Reprints Available**

Since MISSILES AND ROCKETS MACAZINE first started giving a bimonthly report on the status of space vehicles and missiles and rockets, numerous readers have asked about the availability of reprints. The following charges are established:

1 to 100 copies—20¢ each; 100 to 500 copies—15¢ each; 500 or more copies—10¢ each. Requests for reprints should be addressed to:

Promotion Department, Missiles and Rockets Magazine, 1001 Vermont Avenue., N.W., Washington 5, D.C. All orders must be accompanied by payment.

The M/R Astrolog is a copyright feature of American Aviation Publications, Inc.

### ground support equipment

## Army Gets Liquid Test Facilities in Navy Turnover

THE ARMY has expanded its liquid-propellant test facilities through the turnover to Picatinny Arsenal, the Army Ordnance ammunition development center, of the adjacent Naval Air Rocket Test Station at Lake Denmark, N.J.

The Ordnance Corps thus acquired 760 acres of land and 215 buildings, including 68 permanent warehouses, valued at approximately \$12 million.

Picatinny Arsenal is located near Dover, N.J., about 30 miles northwest of New York City.

A new Liquid Rocket Propellants Laboratory has been activated in the Arsenal's Ammunition Group; it absorbed 81 civilians formerly employed by the Navy. Irving Forsten, former technical director of the NARTS Rocket Propulsion Laboratory, has been named Chief, LRPL, by Picatinny.

Dr. John D. Clark, chief chemist at NARTS since 1949, will be Chief, Propellant Section, while John J. Caravan, who had been at NARTS since 1952, becomes Chief, Rocket Engine Section.

• Variety of test stands—Among the testing facilities which now will be utilized in the Army's research and development program are:

-A liquid-propellant rocket engine test stand—capacity to 350,000 lbs. thrust. Instrumentation can measure 96 channels.

-A test stand equipped to test liquid-propellant rockets having their own tankage or high-thrust solid-propellant rockets—capacity 100,000 lbs. thrust. Equipped with remote control, closed-circuit TV.

-Two dual-mount test bays capable of testing liquid-propellant rocket engines up to 10,000 lbs. thrust, also equipped with closed-circuit TV.

-A test stand testing solid-propellant motors and JATO's up to 40,000 lbs. thrust, equipped with closed-circuit TV.

-A test stand capable of testing liquid- and solid-propellant engines up to 30,000 lbs. thrust.

-Eight stands accommodating liquidpropellant rocket engines up to 10,000 lbs. thrust.

-Two stands, one a double-bay stand and the other a variable attitude stand, for liquid-propellant rocket engine testing. The former can withstand 15,000 lbs. thrust, while the variable attitude stand is rated to 20,000 lb thrust.

-Three double-bay test stands whic can test liquid-propellant rocket en gines up to 15,000 lbs. thrust.

Among the other facilities the Arsenal acquired in the turnover a a components workshop for cold teing and flow testing of components, a instrumentation workshop, a temper ture conditioning pad, a JATO exhautemperature and blast pressure facility a hazardous propellant-handling builing, a centrifuge, a shock tester, a dritest facility, an environmental tebuilding, a physical chemistry laborato and a shops branch.

The Reaction Motors Divisic Thiokol Chemical Corporation, lead 10 test stands and four double-b stands in three areas. Storage facilit capable of accommodating 13,000 g lons of ammonia and nitrogen gasific tion equipment are included.

Other staff members for the n Liquid Rocket Propellants Laborate include William F. Lehman, specia in qualification test and evaluation p grams; Frederick R. Hickerson, auth ity on advanced liquid rocket eng concepts and Edward A. Jenkins, el tronics expert and technical consulta

#### Sperry Rand Enters Range Instrumentation Field

Eyeing what it foresees as a billi dollar market, Sperry Rand has inc porated a Missile Range Instrumer tion group to "design, develop, a produce compatible missile range tems." Divisions participating direc in the effort include Ford Instrume Remington Rand Univac, Sperry Gy scope, and Vickers, Inc.

The decision to enter this fit according to a company spokesm was based on a lengthy study wh revealed a need—and a market pol tial—for complete, integrated range strumentation. They concluded t range instrumentation has not k pace with missile development and t an urgent need exists for compat and integrated systems.

The announcement said that Spe Rand is perhaps the only corporat having the built-in resources to 1 vide such extensive coordinated ins mentation.

.

sphere

E kei custom engineered valves for attitude ontrol. When more than noney i at stake, brin i it to Eck mileaders in small valle design



E LVE CO 1425 FIRST ST SAN FERNANDO, CALIF PRE TA VES THROUG IO T U.S. AND CANADA for the use of new subscribers only. If you olready subscribe, please poss this information an to on associate in the industry.



SCRIPTIONS THESE ISSUES:

lectronics

ing Progress

Space edia r Support nt

.

d Moterials

# Receive your personal copy of missiles and rockets every week

Examine this copy of **Missiles and Rockets**, The Missile/Spoce Weekly. You will quickly see why M/R is relied upon by subscribers for fast-breaking news stories and complete technicol-editoriol coveroge of missile electronics, propulsion, advanced moteriols, ASW ond ground support equipment. If you ore not now o regulor subscriber, it will pay you to have your persanal copies of M/R delivered regularly to your home, affice, ar laboratory an a weekly subscription bosis.

FILL OUT AND DETACH CARD BELOW

	EW       SUBSCRIPTION TO       3 YEARS \$10         and       TOCKETS       1 WO YEARS \$8.00         ONE       YEARS \$5.00
Please indicate your principal field of work :	Rotes shawn abave are for U.S., Possessions, Conada and Pastal Union Nations Other countries: Three years \$26 Twa years \$18 One year \$10 Send bill later Check enclosed Purchose order ottoched
Missile frames Pawer plants	NAME
Support systems	STREET ADDRESS
Cansultants, R&D	CITYZONESTATE
Missile base/range aperations	COMPANY NAME
Propellants	DIVISION
🗖 Metals, Materials	Subscriptions are limited to those in the missile/space indus- tries or in related areas. Please fill out this card completely. Additional postage is required if molied outside the U. S. A.

### These missile engineers already know the value of missiles and rockets ...

"It keeps me up to dote on new developments. All the information is condensed and yau da not have to wade through a thousond poges to get o nickel's worth of infarmation."

-Project Manager, Consulting Engineers

"I like the magozine. It is different; it covers everything in as few words as possible." —Engineer, R & D, Missiles, Radar Communications

"I wont to keep up with the industry in which I om engoged. This publication contoins information that I do not get elsewhere."

-Analytical Engineer, Rocket Equipment



### space medicine

## Monkey Will 'Study' Weightlessness

Discoverer series' first orbit of primate—due next month will carry elaborate instrumentation and highly trained animal

#### by Heather David

Much long awaited physiological data required for America's manned spaceflight program may be obtained by the Air Force next month when an attempt probably will be made to orbit a primate in a *Discoverer* capsule.

Now tentatively ticketed for *Discoverer XVI*, the first animal to be launched by the U.S. in an earth orbit will be a tiny 5-8-lb. American rhesus monkey—an animal which closely resembles man in physical arrangement and development of certain parts of his brain. The monkey previously had been expected to go aboard *Discoverer XV*.

Major goal in the test, said Brig. Gen. Don D. Flickinger, Assistant for Bioastronautics, is to determine the ability of higher mammals to function during extended periods of weightlessness. Humans have experienced weightlessness as long as 90 seconds; the *Discov*erer trip will extend this knowledge to 17 or 18 hours.

More intelligent than dogs, the monkey can perform certain decisionmaking or reasoning tasks. This fact may forecast some of the effects of space travel on man's mental capabilities.

At various phases of the trip, psychomotor tests of the see-light, pulllever variety will be given to the tiny subject. More complex tests and more detailed monitoring of brain activity will be programed for subsequent flights.

The Discoverer capsule will carry a lighter load of telemetry instrumentation than did the recent Russian flying menagerie, mostly because of sheer weight and power limitations. However, Air Force medical experts say that not all the Soviet devices were necessary to get an adequate description of the effects of the flight on the animals.

General Electric's Missile and Space Vehicle Department designed and manufactured the *Discoverer* capsule under a Ballistics Missiles Division contract. It will include sensors to measure respiration, pulse, blood pressure, EKG (electrocardiogram) and body temperature. Probable additional monitors w o u l d include a phonocardiogram (heart sounds) and an eye motion de-



A 'TEEN-AGE' (16-18 months) rhesus much like this one is now getting flight instructions for Discoverer trip.

tector (to indicate motion sickness and other disturbances of equilibrium).

• Banana pie in the sky—Food will be administered to the astrosimian in the form of small dehydrated pellets. Not at all as unappetizing as they may sound, these are the same pellets used during training to reward him for completing psychomotor tasks.

Enough food, water and oxygen will be provided to sustain a two-hour countdown, approximately 27-hours mission time and several hours safety period.

Capsule environment will be maintained at a slightly rarified atmosphere of 8-10,000 ft., according to the Air Force. Temperature, under a monkeycomfort-index, will be kept at about 80°F, with humidity at less than 50%. Temperature variant is less than  $\pm 5^{\circ}$ , pressure less than 1 lb. psi.

Although radiation-measuring devices will be carried aboard, no serious hazard is anticipated from radiation. The Air Force will aim for a near-circular orbit at about 160 m., well below the 600-mile limit medical experts set for dangerous radiation. Greatest apogee for a recent *Discoverer* orbit has been 502 miles, set by *XIV*.

Normal launch, acceleration and reentry should present no problems in the way of g forces, which will be slightly less than with *Atlas* vehicles. The animal will encounter forces of 7 g's during acceleration and a short duration of 12-15 g's during re-entry. Rate of descent before impact will be about 20-25 ft. per second—less than 1 g.

Throughout the trip the monkey will be esconced on a contour-fitting couch, much like those used in previous short flights. A lightweight nylon harness will permit him limited movement.

• It's all in the mind—Preconditioning plays an all-important part in the scientific validity of these tests. An animal's physiological reactions will depend to a great extent on its "nervous system." For instance, sheer fright during weightlessness would produce an abnormal electrocardiogram, but the weightless condition itself would not be responsible for unusual heart activity.

The five potential *Discoverer* passengers have undergone extensive training at the Balconnes Laboratory of the University of Texas, Austin, under a School of Aviation Medicine contract. Isolation, g-forces, high temperatures are all part of the course.

The monkey provides an excellent experiment subject not only because of his manlike qualities, but because longterm effects will appear five times as fast because of the shorter life span.

If unexpected radiation exposures should occur, high dosages would of course be immediately obvious. Breakdown of white blood cell mechanism would occur in a day or so; cancers, leukemia, etc., resulting from lower dosages would appear within months.

• Tight scheduling—Although it is very probable that the monkey shot will come in *Discoverer XVI*, the wedding of the biomedical package to the launch vehicle might cause a hitch, a high Air Force official told M/R. If some difficulty occurs in the lengthy process, a non-live shot might be substituted to keep on schedule.

The regular Air Force schedule (excluding the monkey shot moved up from next year) calls for the first *Thor-Agena B* on *Discoverer XVI*. The greater capability of the *B* vehicle over the *Thor-Agena A* will make it very possible that if all goes well with the monkey, a 30- or 40-lb. chimp might not be far back in line.

### space medicine

## All-attitude Liquid Gage Developed

### System made by Liquidometer Corp. can measure oxygen supply of astronaut or liquefied metals in propulsion

Los ANGELES—Space flight presents unusual problems in accurate gaging of liquids, which might be forced to any part of a tank by varying g-forces or which might float in a tank in globules under zero-gravity conditions. An all-attitude liquid-quantity gage

to meet these problems has been de-

veloped by the Liquidometer Corp. The company says it is both simple and extremely accurate.

A typical application of the gage is in the measurement of an astronaut's breathing oxygen. Another application is the gaging of liquefied metals in advanced propulsion systems.



#### **Space Simulation**

STRESSES WHICH DYNA-SOAR flight will impose are being calculated by the Space Medicine section at Boeing Airplane Co. Depressurization, extreme heat and high level noise are simulated simultaneously in this sealed chamber. The heart of the system is a capacitance liquid-measuring probe. This consists of a matrix structure of wires or tubes in cubical form, with a second, independent, structure enclosed by the first. The two electrically independent circuits form the two active terminals of a three-terminal capacitor. The vehicle shell forms the third terminal.

The structure is built to fill the entire volume of a tank and measures the liquid on a digital basis. Whenever one of the capacitor cubes is filled with liquid, a change in capacitance occurs. This is measured in a bridge circuit by an instrument-type servo system.

• No up, no down—The design has no top or bottom reference. It can sense liquid quantity within the tank in any attitude or while undergoing violent agitation.

Regardless of the shape or location of the liquid and foam throughout the tank, the capacitance added by the liquid will be essentially the same and thereby produce essentially the same indicator reading.

In addition to operating an indicator gage, the output of the system can be telemetered, used for control purposes or fed into a computer for overall performance information.

Due to the large gaps between wires, the tank unit elements present little interference with liquid flow and drainage. Liquidometer says even very viscous fluids can be gaged without introducing drainage problems in the tank.

The unit is insulated from the tank walls by Teflon spacers. These are sufficiently long to provide adequate leakage paths between active terminals and ground. These same basic insulators are used to separate and support the high- and low-impedance frameworks.

If the system is required to operate in a radioactive environment or at very high temperatures, the insulator material can be changed to ceramic, the company says.

The matrix-type all-attitude liquidquantity gage is an outgrowth of a research program in capacitance-method fuel-quantity measurement which Liquidometer began at its home plant in Long Island City, N.Y., in 1940.

### Space 'Corset' Garment Designed to Prevent Pilot Injury

Pilots of orbital and re-entry craft who push the panic button in flight may find themselves suddenly grasped in a tight-fitting corset.

Comprising a restraining system of inflatable bladders, netting and straps, the garment is designed to draw a pilot up tight in his capsule to prevent his being injured. He will not be able to move a muscle within seconds after hitting the emergency escape button.

The new gear can be adapted to any of several advanced flight vehicles, such as the *Dyna-Soar*, the B-70 or craft coming in from above the atmosphere. The corset was developed by Goodyear Aircraft Corporation for Wright Air Development Division of USAF's Air Research and Development Command.

The moment the pilot activates the system, straps on his shoes draw his feet inside the escape capsule, bladders around his legs, arms, body and head inflate, and the netting encasing the pilot becomes taut. The capsule doors close, the capsule is pressurized, airconditioned and ejected. As the unit descends, parachutes open.

The entire operation from button pushing to main chute billow takes only 10 seconds, according to the manufacturer.

#### Life Sciences Division Set Up at Little, Inc.

Human factors problems connected with man's survival in the Space Age will be investigated in a newly established Life Sciences division of Arthur D. Little, Inc.

The purpose of the effort is "to study intensively the physiological aspects of living in synthetic climates, wearing clothes of synthetic fibers, and eating chemically created foods," according to company president James M. Gavin.

He pointed out that it is also important that the company study the sociopsychological impact of these innovations.

Heading the Life Sciences division and now an ADL vice president is Dr. Charles J. Kensler, formerly chairman of the Department of Pharmacology and Experimental Therapeutics in Boston University's School of Medicine.

He sees his division's work extending from investigations of the direct use of micro-organisms in fermentation processes to the evaluation of exposure risks encountered in space travel.

nissiles and rockets, September 12, 1960



# CLEAN AS A DIFFERENTIAL!

Phoebe Snow (of Buffalo) was the spotless-white symbol of cleanliness in the 90's, when the Lackawanna Railroad was selling train travel. Today, she wouldn't quite fill the bill; this ultrasonically cleaned high-precision differential comes closer to space-age standards.

In just 15 to 30 seconds, with the unit completely assembled, an Acoustica Ultrasonic Cleaner -50-watt pulsing generator, ultrasonic transducer,  $1\frac{1}{2}$ -gallon tank - literally but safely blasts away every trace of dirt, from even the most minute cracks, hidden surfaces and blind holes. Oil, dust, metal chips, lapping compound, even soils invisible to the eye are removed from gears, shafts and bearings. Acoustica equipment has not only drastically cut cleaning time but has substantially improved reliability in the bargain.




Acoustica Model DR250: 500 watt generator, 5 gallon tank. Throughout the precision metal-working industries, such ultrasonic cleanerswith capacities up to 75 gallons available – are sending costs sharply down, quality sharply up.

FOR COMPLETE EQUIPMENT DESCRIPTIONS AND AN ANALYSIS OF YOUR CLEANING PROB-LEMS, WRITE TO ACOUSTICA OR CONTACT YOUR NEAREST ACOUSTICA REPRESENTATIVE.



10400 Aviation Blvd., Los Angeles 45, Calif. • 600 Old Country Road, Garden City, N.Y.



DRAWING illustrates why submarine attitude stabilization is needed during missile launch.

# ASW engineering

# **SAAVS Stabilizes Polaris Subs**

Some newly released details of the Kearfott system which controls motion even during launching by salvos

#### by Donald E. Perry

THE NAVY HAS lifted somewhat the veil of secrecy surrounding the technology of controlling motion during missile firings of the *Polaris* fleet ballistic missile submarine.

The development, by Kearfott Division of General Precision, Inc., is called SAAVS—for Submarine Acceleration and Velocity (measuring) System. This control system can sense and supply corrective signals for misalignments from any source ranging from small deviations caused by slight changes in current to the severe misaligning force created by a missile launching.

• Background—The *Polaris* program has presented submarine control designers with unprecedented demands for accuracy and sensitivity. If a sub is to serve as a missile-launching platform, its motion at any time must be known precisely.

At land launching bases, stability is achieved quite simply, by sinking tons of steel and concrete into the earth, But the sea offers no such foundation for a submerged vessel, since constant changes in water currents and temperature, and activities within the submarine itself all interact continuously to change the ship's attitude. Hence the FBM boat requirement that these forces be countered by controls capable of special precision and rapid response.

For, in the moments during and immediately following a fleet ballistic missile launching, the problem of controlling the submarine motion is increased a thousandfold. Tons of matter are being ejected and term compensation affected—all in a few seconds.

The violent forces caused by the


firing set up tremendous disturbances that last for hours. Regular stabilizing controls prevent the vessel from lurching severely.

But the submarine must maintain a controllable attitude, even while launching missiles in salvos, in spite of the repeated concussive forces. Hence it is imperative to stabilize the ship with quick precision during each subsequent firing.

• Stability with accuracy—This is where SAAVS—already installed on the USS George Washington—comes in. It detects rate-of-attitude changes by comparing pressure-derived velocity in formation with inertially-derived velocity. The error signal thus generated is used to provide a long-term correctior to the inertial information.

The system outputs are velocity and acceleration. It features the high resolution, response, and short-term accu racy of inertial systems. In addition according to Kearfott, it has long-term stability and accuracy not ordinarily associated with a pure inertial system Engineering details, however, are stil classified.

The output of the SAAVS' differential pressure gage is differentiated with respect to time by means of an electro mechanical gating circuit. The output of the gating circuit is applied to a



KEARFOTT'S Submarine Acceleration and Velocity Detector System (SAAVS). Not that classified information in some instrumentation has been blacked out for securit reasons.

wo-channel division servo which combares the two differential pressure readngs taken at a discrete time increment. Dutput of the pressure channel is, after roper scale factoring, a shaft position nalog of velocity.

Acceleration information is obtained rom a pitch-and-roll-stabilized accelermeter. The output of the acceleromeer is fed into a scaling amplifier which rovides a direct acceleration read-out. t is also fed into an electromechanical ntegrator whose output is a shaft posiion analog of inertial velocity.

The shaft position representing presure-derived velocity and the shaft poition representing inertially derived elocity are then fed into a mechanical lifferential. The output of the differenial is fed back into the electronic inegrator to accomplish the long-term orrection. In addition, the output of he differential is fed into a mechanical ntegrator.

This integrated output is also fed ack to the electronic integrator to ompensate for bias shifts and drift.

#### Navy Streamlines Its Components Monitoring

The number of weapons systems nder development by the Navy will rop from 94 to 30 in Fiscal Year 962 budget with Navy laboratories etting an even stronger role in their echnical direction.

Actually the big drop doesn't eccessarily mean the Navy is cancelng more systems development. It's n action by Vice Admiral J. T. Iayward, Deputy Chief of Naval Oprations (Development) to strengthen is shop by eliminating monitoring of ardware previously classified as sysems which in reality was only comonents development.

The reason is a redefinition of ystems development by the Navy which says simply a system requires wo or more major components which re committed to become fleet issue ardware. Previously such items as adar, sonobuoys and sonar were classied as systems when actually they fell nto a major components category. uch components development in the strictly monitored by he bureaus with Hayward's shop steping in only in exceptional situations.

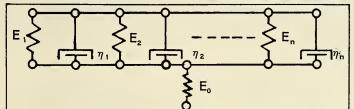
Rear Adm. Leonidas D. Coates, layward's director of development lanning, explains that in the past no ne had a good definition for a system vhich in turn resulted in such a large umber. As part of the clean-up, Hayvard's office now has a three part proram: Part 1 deals with Weapons Sysems, Part 2A is Exploratory Developnent (actually miscellaneous is a better vord) and Part 2B is Research.

# Grand Central Rocket **REPORT**

# STRUCTURAL INTEGRITY OF SOLID PROPELLANT GRAINS

The demand for ever larger rocket motors, coupled with the importance of mobility, fast countdown and low cost, steadily increases the importance of solid propellant rockets. To extend the state-of-the-art, Grand Central Rocket Co. has accelerated an important research project on the amount and materials under various combinations of time and force, such as during ignition (short time, large force); in flight (less force, longer time); or during storage (thermal cycling and gravity forces, for a long time).

From the research being conducted, engineers will be able to design large



The physical properties of a generalized linear solid such as the solid propellants under test in the GCR Research Project may be expressed as a mechanical analogue to a first order approximation. A more generalized description may be obtained by using a mathematical analogue.

$$\left[ a_n - \frac{\partial^n}{\partial t^n} + \cdots - a_n \frac{\partial^n}{\partial t^n} + a_n \frac{\partial}{\partial t} + a_n \right] \sigma(t) = \left[ b_m - \frac{\partial^m}{\partial t^m} - + \cdots - b_n \frac{\partial^n}{\partial t^n} + b_n \frac{\partial}{\partial t} + b_n \right] \epsilon(t)$$

Transform techniques are often used to obtain solutions to this mathematical analogue.

Real propellants require non-linear techniques for complete definition. This is being done at GCR by the combined use of a mathematical analogue and experimental methods.

cause of physical deformation or propellant "slump" in very large solid propellant motors.

Because the solid propellant is essentially a rubbery, visco-elastic material, it may be deformed—similar to rubber —by time dependent forces. However, its behavior is strongly influenced by conditions of loading and is particularly "rate" sensitive. Under extreme conditions this deformation can cause failures.

The studies by Grand Central Rocket's research team will attempt to establish criteria for the amount of deformation of various solid propellant motors which have known values of structural integrity – and resultant operational reliability.

Grand Central Rocket scientists and engineers are developing design criteria based on visco-elastic theory – a basic step necessary before very large missile motors may be designed with high reliability.

The project is another demonstration of Grand Central Rocket's unique capability to handle difficult assignments in the field of rocket motor and propellant research -a capability assured by one of the nation's finest rocket research and design teams.




nissiles and rockets, September 12, 1960

Circle No. 4 on Subscriber Service Card.

## electronics

# Phasolver Promises Accuracy Plus Low Cost

Analog measuring device by Telecomputing Corp. will be used with big Army radio-telescope Antenna



DIGITIZED AZIMUTH CIRCLES have been developed by Askania-Werke for use with Telecomputing Corp.'s Phasolver. The system will be used with Askania cinetheodolite for instantaneous readout of angular values in azimuth as well as in elevation.

AN EXTREMELY ACCURATE analog measuring device for both linear and rotary application is nearing final development by Telecomputing Corporation, Los Angeles.

Called Phasolver, the unit converts very small mechanical motion to practical electrical phase shifts. For readout, these can be digitized for high accuracy and resolution.

For example, TC says the device is now capable of rotary measurements to within 3 seconds of arc (or 1/432,-000 revolution), and with further development it is expected to achieve an accuracy of 1 sec. of arc.

• First use with antenna—Phasolver is being developed for use with the Army's 84-ft. radio-telescope antenna at Madkin Mt., Ala. Under a contract awarded by Redstone Arsenal, delivery of the system is scheduled for early 1961.

The TC device will be a principal unit of the digital control and data handling system of the large antenna.

The system was originally developed by TC, but the company says it is being refined through its application to the Redstone dish. It also has been married to an Askania-Werke Kth 58E automatic tracking cinetheodolite at Edwards AFB.

Under a subcontract to TC, Askania developed the digitized azimuth circles for use with Phasolver to provide real time readout of angular values in azimuth, as well as elevation. First prototype has been delivered and is now undergoing test and evaluation by the Air Force.

• Single-axis rotary measurement— Two main elements comprise the Phasolver system: a highly accurate electrostatic shifter (or transducer) and the associated electronics and digitizing equipment.

The transducer is attached to the rotating element to be measured. The sensing device is made up of two dimensionally stable non-conducting discs. One of these discs rotates with respect to the other.

Each carries a pattern of conducting metal film on the facing surface. The closely spaced patterns are called the driver and coupler.

There are no physical connections to the coupler disc, which is fixed to the rotating element to be measured. The driver disc is fixed to the supporting frame.

Input and output connections are made to the driver. Energy is coupled electrostatically from the driver to the other second patter producing an output signal. This in turn is directed to the load by output coupling rings in the driver pattern.

The output signal has a constant amplitude and a phase angle, referred to the input signal, that is proportional to the rotary position of the coupler disc. This is accomplished by the intricate configuration of the two disc patterns.

Operation of linear Phasolvers is the same as for rotary measurement principal difference is in pattern configurations.

• Many advantages offered—Its developers say that results of tests so far indicate that the new system is superior to any comparable system existing today.

The company feels the system offers many significant advantages over other measurement methods for reading out mechanical motion:

-No gears are employed.

-Output is uniquely established; accumulators are not required.

-No rubbing parts eliminates wear and increases reliability.

-High speed doesn't hurt discs or readout accuracy.

-No degradation is caused by ferrous metal or stray magnetic fields.

-Concentricity of centers of measured rotary element and Phasolver is not critical.

Currently undergoing further simplification of its associated electronic equipment, the system shows promise of providing a practical, low-cost measuring device which will have no equal in the field, according to TC President W. R. Whittaker.

Using simplified electronics and 4.5-in-diameter discs, TC engineers recently have performed repeatable lab tests with the system showing a resolution of 0.32 second of arc.

#### RCA Thermionic Tube Works at Low Temperature

A new thermionic tube developed by RCA is said to be the first to operate efficiently from low-temperature sources. Previous types of such heat-to-electricity converters required temperatures in the range of 2000°C The device operates from source temperatures of 1100°C—equivalent to burning common fuels such as gasolint and natural gas.

Laboratory results are reported to indicate an efficiency of 14% in converting heat energy directly to elec tricity.

missiles and rockets, September 12, 1960



"Why do we like Missiles and Rockets magazine? The answer is simple. Missiles and Rockets deals exclusively with astronautics. Missilery and outer space exploration today is an industry by itself, long divorced from aviation," R. R. Drummond, (left), Chief, Structures Research. He is shown here with Managing Editor Howard and E. L. Strauss, Supervisor of Non-Metals Research, examining extreme high temperature test examples of ceramics and plastics being developed for re-entry vehicles.

# WHY DO SO MANY KEY PEOPLE AT THE MARTIN COMPANY READ MISSILES AND ROCKETS



1,087 Paid Subscriptions! In 1959, Martin ranked sixth among all military prime contractors. Its missile/space projects included Titan, Dyna-Soar, and Bullpup, among others. Therefore, it is not surprising to find 1,087 paid subscribers to M/R concentrated at Martin. And since many M/R subscriptions have high pass-along readership, M/R penetration involves many times that number of readers.

Some of the many reasons why M/R commands intense

"News to the missile engineer must be news and must be technical ... on a frequent basis—not a month old. From concept proven flight—it takes thousands of parts from hundreds of companies to put a bird in the air." J. Lennard, Scientist, Research and Development. readership at Martin are given in the picture story. They were obtained as a result of a recent visit to the company by M/R Managing Editor, William Howard (insert).

These comments and those of other key readers in missile/ space companies show again what M/R has known all along ... that the missile/space industry is an industry by itself, complete and distinct from aviation ... with rapidly changing requirements that demand undiluted, weekly technical/ news reporting. Missiles and Rockets deals exclusively with this market—and the deep, penetrating readership and acceptance it has earned document its leadership in the missile/ space field.



"Today's missile and astronautics engineer must know the products and capabilities of the other companies throughout the industry. Here's where Missiles and Rockets magazine fills the bill."—R. Allen, Scientist, Cryogenics, Research and Development.



## international

# **British Show New Tactical Missiles**

Over 20 guided weapons and drones viewed at Farnborough; Vickers displays Vigilant, new antitank weapon being offered to U.S.

FARNBOROUGH, ENGLAND — Latest entry in the international antitank missile sweepstakes is the Vickers-Armstrong *Vigilant*—a "lowest cost per kill" weapon.

The British War Office is ordering evaluation tests, probably to be held next spring, and the missile also is being offered to the United States. The U.S. Army is debating whether to buy the SS-10, SS-11, or the Cobra antitank weapon.

Shown off at the 1960 Society of British Aircraft Constructors Display and Exhibition, the *Vigilant* is wireguided. Overall weight of the oneman-operated system, including launcher box and controller, is 45 lbs. The missile itself weighs 26 lbs. Range is about one mile.

Vigilant is somewhat comparable to Nord Aviation's SS-10, which has a launch weight of 33 lbs. and an effective range of 5250 ft.

Other entries in the antitank weapon market are the French *Entac*, Australian *Malkara*, Swedish *Bantam* and the Swiss *Mosquito*.

Missiles generally were more strongly represented at this year's Society of British Aircraft Constructor's at Farnborough Show, than at any previous SBAC Display. There were over 20 guided weapons and pilotless target aircraft of 12 types in the "Missile Park" (20% larger in area than in 1959), the Static Aircraft Park and Exhibition building.

An Avro Blue Steel stand-off, powered bomb (or air-to-ground missile) was shown for the first time. Two years ago, an early version of this weapon was flown over Farnborough fitted to a Vulcan, but this is the first time one has been seen on the ground. Blue Steel will equip the Royal Air Force's V-bombers and enable them to launch an attack on an enemy target without approaching too closely.

An unusual exhibit was a 60-ft. model of the stern of one of Britain's new County Class missile-carrying warships. On the deck is a complete twinbarrelled launcher containing a boosted *Seaslug*, a display of guidance equipment, a pictorial display of *Seaslug* in action and a sectioned missile. Visitors could operate *Seaslug's* fins by pressing a button. This ship model, built by the three principal *Seaslug* contractors— Armstrong Whitworth, Sperry and the General Electric Company—is the



VICKERS VIGILANT has been ordered for trials by the British Army. The wire guided antitank missile is controlled by hand-held sight-controller,

largest ever seen at Farnborough. The Bristol/Ferranti *Bloodhound*, now in service with the Royal Air Force and ordered by Australia and Sweden, is claimed to have the longest range of any semiactive homing missile in the world. Displayed with *Bloodhound* this year was its launcher, part of a launch control post and the target-illuminating radar, elements shown operating in a simulated engagement.

The British Army's 36th A.A. (G.W.) Regiment, Royal Artillery, which is equipped with English Electric *Thunderbirds*, was displayed in the Missile Park. The Regiment also showed a *Thunderbird* battery of four launchers and missiles in the Static Aircraft Park with two launcher control posts, battery command post and tactical control and target illuminating radars.

The Short Seacat naval antiaircraft missile has been ordered by the Royal Navy and Sweden and will be adopted by Australia and New Zealand. It is to be evaluated by West Germany, and other Commonwealth and NATO countries are showing considerable interest in this weapon.

De Havilland Firestreak air-to-air missiles were on view fitted to a Javelin Lightning and Sea Vixen—for which aircraft it is standard operational equipment—in the Flying Display, on the Hawker Siddeley stand in the Exhibition building and in the Missile Park Firestreak can be fired at subsonic of supersonic speeds and uses infrared detection to guide it onto its target.

Two pilotless, radio-controlled tar get drones were shown-the Jindivik 2E and C.T.41. Fairey Engineering is the European agent for the Australian designed and built Jindivik, which has been ordered by the British and Swe dish Governments. This target aircraft is powered by a Bristol Siddeley Vipe which gives it a speed of some 600 mph, an operational ceiling of monthan 50,000 ft. and a radius of action of 100 miles. A Mk 3 Jindivik unde development will have a more powerfu Viper. The C.T. 41 supersonic targe drone is a Nord Aviation developmen for which Armstrong Whitworth ha obtained a servicing and maintenanc license from the French company.

Malkara, the Australian-designed intitank weapon of which there are ome 400 on order for the British Army, was exhibited by Fairey Enineering, the company responsible for he weapon in the United Kingdom.

Space research was represented on he Ministry of Aviation stand by the econd stage of a two-stage Black Knight uilt to investigate re-entry problems. wo-stage Black Knights have reached height of more than 300 miles and he second stage on view has made a uccessful re-entry into the earth's tmosphere.

A modification of the Hercules owder Co. Altair 248 solid rocket will rovide the retropropulsion for the Ranger rough-landing moon capsule inder development by Aeronutronic Division of Ford Motor Co.

Under a subcontract awarded reently, Hercules will engineer, develop nd produce the retro rocket at its acchus, Utah, plant. The rocket will ave a double-base grain in a plasticber glass case.

Ryan Electronics, a division of yan Aeronautical Co., will provide the ltimeter that will give the 300-lb. unar capsule the signal to separate rom the Ranger spacecraft, a larger tructure. The altimeter, its antenna nd its support structure, will be nounted on the Ranger and remain vith it.

For Aeronutronic is building the inar capsule under contract to the Jet ropulsion Laboratory of the National eronautics and Space Administration, hich is building the Ranger.

#### **NATO**, Italian Academy **Iold Propulsion Seminar**

A Seminar on Astronautical Proulsion was held this week in Milan nd Varenna, Italy. The Seminar was ponsored by the Department of Naaral and Physico-Mathematical Scinces of the Instituto Lombardo, Academia di Scienze e Lettere, Politecico di Milano, in collaboration with he NATO Advisory Group for Aeroautical Research and Development.

The following problems were disussed during the Seminar: Problems elating to space mission; physiconemical problems related to solid and quid propellant propulsion; design, evelopment and operation of solid and quid propellant missiles; problems reted to nuclear propulsion obtained by ssion; solar propulsion problems; nic and photonic propulsion probms; problems connected with the tilization of plantary atmospheres for te first stage of space missions; magstodynamic and hyperaerodynamic roblems related to space propulsion; being prepared for firing at Akita Rocket Range. Vehicle has a launch weight of 11/2 tons, top velocity of 4918 mph. In launching last March, Kappa 8 carried 55lb. payload to alti-tude of 124.2 miles.



future problems in the field of space propulsion.

Among the scientists delivering papers at the Seminar were: Prof. Theodore von Karman, Prof. Luigi Crocco, Dr. Hugh L. Dryden, Dr. Robert W. Bussard, Prof. S. S. Penner, Prof. Martin Summerfield, Prof. Antonio Ferri, Dr. Paul A. Libby, Dr. Adalbert O. Tischler, Jack Buchanan, Prof. E. Saenger, Alfred E. Kunen, Dr. A. E. Von Doenhoff, Prof. Manlio Abele, Prof. Luigi Broglio.

#### **New DEW Line Station** To Use Danish Personnel

Operational and maintenance personnel of a U.S. defense communications terminal at Thule AFB, Greenland, will be virtually all-Danish, according to Federal Electric Corp., service organization of International Telephone and Telegraph.

The new terminal at Thule AFB has been designated Project "Dew Drop." It will provide a new communications link between Thule and the Distant Early Warning (DEW) line rearward communications station at Cape Dyer on Baffin Island. Information from Thule will tie in at Cape Dyer with existing direct communications to North American Air Defense

Command headquarters in Colorado Springs, Colo.

Federal Electric will operate the Thule end of the link under terms of a \$196,490 Air Force contract.

#### **Russia Reportedly Testing** ASW Device in Barents Sea

Russia may be testing in the Barents Sea a new device linked to anti-submarine and underwater missile experiments.

Described in a recent Tass report as a steel, pear-shaped apparatus more than 10 feet high and weighing 5192 lbs., the vessel is supposed to have a submersion depth of nearly 2000 feet and sufficient room for one observer and scientific apparatus.

No explanation of the device's function was given, but the Soviet news agency referred to its ability to measure light at great depth and to remain submerged for six-hour stretches. It was described as having five portholes, a searchlight and photometers designed to measure the intensity of light.

First indications that a device of this type was being tested came earlier this year. But little significance was attached to Tass reports at the time which simply referred to "successful tests in Baltic shipyards."

issiles and rockets, September 12, 1960

Creative Engineers for unusual assignments in AEROJET-GENERAL'S Advanced Development Division

Analysis and Evaluation Manager Operations Analyst Vehicle Performance Analyst Propulsion Systems Analyst Thermodynamics and Fluid Dynamics Analyst Structural Analyst Chemist

Aerojet-General's operations near Sacramento, California, are expanding in new fields of rocketry and propulsion, leading toward man's most advanced assault on the frontier of space.

We're looking for mature, experienced and universally capable individuals, preferably over 35 years of age. These men must be trained in engineering or be engineering-minded physicists or chemists. Either the Master's or Ph.D. degree is preferred, although a strong B.S. is acceptable. The men we need must possess imaginative and creative insight in the advanced development of liquid rocket propulsion systems.

These top engineers will be given the responsibility and freedom to work on a broad spectrum of problems. Excellent salaries are offered, commensurate with proven ability and experience. Our location near Sacramento, between Lake Tahoe and San Francisco, offers the finest living conditions.

We invite you to send your resume and any detailed questions to

MR. E. P. JAMES SUPERVISOR, TECHNICAL AND SCIENTIFIC PERSONNEL BOX 1947J

AEROJET-GENERAL CORPORATION SACRAMENTO, CALIFORNIA

## soviet affairs

#### By DR. ALBERT PARRY

#### A unique way of welding titanium

with the aid of a smelting electrode is claimed by the Soviets. At the special Exhibition of Modern Welding Technology held recently in Moscow, a welding torch resembling a pistol and weighing only 900 grams was shown. It contained an electric motor and a mechanism to handle thin titanium or aluminum wire. Staff members of the All-Union Scientific-Research Institute of Electro-Welding Equipment, where the novel tool was designed, announced that it can be used to weld titanium, aluminum and their alloys anywhere at all—"even at places to which access is difficult." The instrument is described as semi-automatic. The first quantity of these torches was produced by the Leningrad plant "Electric."

#### Another praiseworthy machine

among the 1000 entries at the Exhibition was, according to the Soviets, the A-372 model for electro-slag welding of thick metal, together with its latest improvement, called A-535. This machine is not really new; its A-372 version has already been shown at the Soviet exhibitions in New York, Brussels, and Marseilles. The scientists and engineers of the Paton Electro-Welding Institute in the Ukraine, where the machine was designed, say that there is no such wonderful instrument anywhere else in the world; that it has been greatly admired by Western experts who allegedly marvel at its ability to weld metals from 15 millimeters to more than two meters thick.

D. A. Dudko, who represented the Ukrainian laboratory at the Moscow exhibition, declared that the A-372 or the A-535 "can weld even thicker constructions, but so far there is no need for this." The speed of welding, no matter how thick the metal, reaches three meters per hour. "Do you realize," Comrade Dudko asks, "what tremendous possibilities are promised by this method of welding?"

#### Welding by electronic rays in a vacuum

was also represented at the Moscow exhibition. So were cold welding, welding by friction, and other methods, including one piece of equipment capable of producing a new highly intensive source of heat—a stream of flame with temperatures of 15,000° and more. The Soviet directors of the exhibition were particularly proud of the fact that not a single one of the of the 1000 entries had come from outside Russia.


#### A 'birch-stick' method of steel-drilling

was recently demonstrated at a Soviet exhibition in Prague. This consists of using an ordinary birchwood stick in conjunction with an electric charge. A portion of the wooden stick is covered with a layer of material serving as a conductor of electricity. To the stickholding instrument a barely visible wire brings an electric current of ordinary tension. A special apparatus makes it possible to concentrate this energy, then—at a necessary moment—to apply it with great force to the process of steel-drilling.

#### Lightning-like electric blows

punch out the needed holes in the metal with complete ease. Even super-strong slabs of steel cannot resist these blows, the Russians say. They point out that the new method proves one thing above all others: a drilling instrument does not have to be harder than the metal drilled. Boris and Natelia Lazarenko, (apparently a husbandand-wife team) were officially described as the instrument's inventors. They are on the staff of the Central Scientific-Research Laboratory of Electric Treatment of Materials, part of the network of the Soviet Academy of Sciences. Serial production of the new instrument has been entrusted to the Kuibyshev Carburetor Plant in Leningrad. The "birch-stick" method is declared to be especially useful when particularly tiny holes have to be drilled in metals.

### products and processes-



### **High-Powered Tiny Transmitter**

A small high-power transmitter, available from Telechrome Manufacuring Corp., produces 4 watts over the 215-260 mc telemetry band. Designed o withstand severe missile environnent, the rugged unit is constructed of eplaceable circuit modules for easy ervicing and maintenance. The Model 1483 FM/FM Transmitter is 1-21/32 x 2-7/8 x 4-1/8 in. in size.

The unit meets applicable portions of Mil-E-5272C and has a frequency stability  $\pm 0.005\%$  after normal warmup.

dules for easy Spurious radiation is 60 db below nce. The Model fundamental and its total weight is 1 lb. Circle No. 225 on Subscriber Service Card.

#### Perceptive Polyolefins

The MIMX Corp. has developed a amily of composite polyolefin plastic compounds bombarded with Gamma adiation which are demonstrating unusual physical properties far superior o similar compounds.

Called "MIMX 600," the new comounds possess outstanding resistance o high temperature, acids, solvents, ind alkalies.

The main feature of the MIMX 600 ompounds is a unique "memory" abilty which allows them to resume origial configurations even after they have seen locked into other shapes temporarily.

Circle No. 226 on Subscriber Service Card.


#### onization Gauge Control

A Vacuum Products Ionization Gauge Control IGC-58 designed to neet the most rigid industrial requirenents, yet represents the latest develpments in the field is being marketed by F. J. Cook Inc. With the IGC-58

nissiles and rockets, September 12, 1960

it is possible to measure pressures in the high vacuum region of 1 micron to  $10^{-9}$  mm Hg. with automatic switching through five full-scale steps within the range.

The addition of a strip chart recorder coupled to the output of the



IGC-58 provides for permanent, accurate and continuous records of vacuum pressures for immediate use or future reference. A design or the IGC-58 provides reference voltages to position the recorder pen, synchronized with the range switch and arranged to automatically subdivide the recorder chart into clearly identified pressure calibrated "bands".

Circle No. 227 on Subscriber Service Card.

#### **Rechargeable Battery Cell**

A silver-zinc secondary (rechargeable) battery cell, with high energy-toweight ratio is being marketed by Cook Batteries.

The storage cell, SC-04, weighs only 0.5 lbs. and takes up less than one cubic inch, including terminals and vent plug. The cells may be interconnected to provide greater capacity.

The SC-04 features far higher energy-to-weight ratio than nickel-cadmium or lead-acid batteries. It has highly uniform performance with low heating and gassing, particularly at large current outputs. Each cell is designed for high shock and vibration resistance.

Circle No. 228 on Subscriber Service Card.

#### Flow Control Components

Orifices and porous metal restrictors are produced in external configurations conforming to the AN standards or engineered to special requirements by J. V. Houska & Assoc. Applications include accurate flow control at given pressures, damping elements used in control systems and instruments, filters for corrosive media and cryogenics, and ionization fuel cells operating at 1500°F.

These devices, made of metals throughout with the absence of moving parts, exhibit excellent stability and repeatability even under severe environmental conditions.

Circle No. 229 on Subscriber Service Card.

#### Tantalum Capacitors

Wet-anode tantalum capacitors (Mtype), designed to serve in working temperatures up to  $85^{\circ}$ C, are available in three case sizes from ITT Components Division. The units provide capacitance range from 1.75 to 330 uf over a working-voltage range up to 125 v d-c and maximum surge voltages to 140 v d-c.

Meeting MIL specifications, these units are guaranteed to 80,000 ft. and accelerations of 20 g if limited to 0.1 in. in the range 50 to 2000 cps.

Circle No. 230 on Subscriber Service Card.

#### Solid-State Servo Drive


A solid-state, subminiature, servo drive system is available from Solidtronics Div., Electrosolids Corp.

The fast acting, accurate, compact and lightweight unit, consists of a solidstate servo amplifier, a precision gear train and a high-torque servo drive motor. The overall cubic volume of the entire system is but 1.75 in., and it delivers a torque of two (2) inchpounds at the servo actuating arm from a voltage change of but 0.001 volt. The system's reaction time provides a servo actuator arm speed of 270° of rotation per second.

Circle No. 231 on Subscriber Service Card.

#### **Oil Diffusion Pump**

A 6-in. fractionating oil diffusion pump, which provides 70% more speed, 275% higher fore-pressure tolerance,



40% less backstreaming and lower ultimate pressures, is available from NRC Equipment Corp.

The H6-1500 incorporates an improved boiler and a simplified fractionating jet assembly which has three diffusion and one ejector stage. The speed peaks at 1500 liters per second between 6 x  $10^{-5}$  and 5 x  $10^{-4}$  mm Hg, and is more than 1400 liters per second from 1 x  $10^{-5}$  to 1 x  $10^{-8}$  mm Hg. Fore-pressure tolerance is 700 microns at blank-off and 600 microns at full load.

Circle No. 232 on Subscriber Service Card.

#### Million-Lb. Liquid Spring

A 1,000,000-Pound Liquid Spring using liquid compressibility is available from Taylor Devices, Inc.

This Liquid Spring is the highest force spring ever produced as a single, self-contained unit. An example of the capacity of this 1-ft.-diameter by 2-ft.- high spring is its capability of supporting three of the largest locomotives if a way could be found to stand and balance them end to end on this Taylor Liquid Spring.

Circle No. 233 on Subscriber Service Card.

#### Transistor Commutator

Vector Manufacturing Co., Inc., has designed a Transistorized Commutator for simultaneous sampling of millivolt and volt signals and embodying a modular concept. This Commutator is available for sampling high-level or low-level inputs and is designed for synchronized and simultaneous sampling of intermixed high- and low-level inputs. A wide range of sampling speeds in excess of 25,000 pps, are available for PCM, PDM, and PAM commutation systems. Due to the absence of back current, no specialization of transducer loading effects is necessary.

Circle No. 234 on Subscriber Service Card.

### new literature

SHRINK-FIT TUBES—Two brochures available from Raychem Corp. cover the properties and applications of Thermofit. Thermofit is an irradiated, modified polyolefin insulation sleeving which shrinks to a preselected diameter when exposed to heat. One brochure, Thermofit RNF (#203-4), lists all properties, test data, weights and sizes and various applications. The other brochure, Thermofit (RT-2000), describes the use of Thermofit in harnessing and gives some valuable information on harnessing techniques.

Circle No. 200 on Subscriber Service Card.

RECEIVING TUBES—An enlarged edition of the RCA Receiving Tube Manual is now available from the corporation's Electron Tube Division. The Manual has been updated, revised, and augmented. This edition contains technical data for more than 760 receiving tubes, including types for blackand-white and color television, seriesstring applications, ac/dc equipment, 12-volt car radio receivers, and highfidelity audio applications (both monophonic and stereophonic). Data are also provided for more than 173 picture tubes, including color types.

Circle No. 201 on Subscriber Service Card.

CERAMIC PROPERTIES—A fourpage brochure on precision technical ceramic products for the research frontier industries has been published by the Technical Ceramic Division, Gladding, McBean & Co. The twocolor brochure contains suggestions to designers of ceramic products, and pictures and describes techniques of ceramic fabrication. It also features a properties chart and discusses general characteristics of ceramic materials which make them desirable for application to meeting industrial requirements.

Circle No. 202 on Subscriber Service Card.

ENVIRONMENTAL BROCHURE— The latest data on environmental testing and other applications for controlled atmospheric conditions is the subject of 32-page Brochure #600 offered by Webber Manufacturing Co., Inc. One feature is a pictorial color chart summarizing latest known data at altitudes from sea level up to two million feet. It shows specific weight pressure, acceleration of gravity, and molecular weight at various altitudes Other charts give technical informatior on atmosphere, temperature and humidity.

Circle No. 203 on Subscriber Service Card.

ALLOY DATA-A 44-page publica tion, Price and Technical Data Schedule No. 14, has just been released by Techalloy Co., Inc. The booklet offer: complete data on chemical, physical and mechanical properties of all Tech alloy alloys: Monel, Nickel, Nickel Clad Copper, Inconel, Inconel "X" Incoloy, Nionel, Ni Span C, Stainles and Heat-Resisting Steels, Electrica Resistance Alloys, Glass Sealing Alloy: and Iso-Elastic. Also included are the Federal, Military, ASME and ASTM specifications for these metals. For completeness, Price Schedule No. 14 lists the recently released ASM specon Monel, Nickel, Inconel and Incone "X" and ASM specification numbers.

Circle No. 204 on Subscriber Service Card.

PYROMETERS-A 6-page data shee describing Leeds & Northrup Com pany's line of Pyrometers for tempera ture measurements up to 7600°F o 4200°C in plant or laboratory is avail able. The sheet describes and illustrate, the construction and operation of th potentiometer-type L&N Optical Py rometer, graphically showing the appli cation of the "disappearing-filament method of temperature measurement It lists the standard Pyrometers and their ranges, together with accessor equipment for adapting a Pyrometer to a variety of specific measurements. Circle No. 205 on Subscriber Service Card.

INSULATING MATERIALS TESI ING—A manual on methods an equipment for testing insulating me terials has been compiled by Associate Research, Inc. Sample subjects include determining resistance to arcing of ir sulating materials, testing insulatin oils for high-voltage breakdown an detection of corona leakage in high voltage equipment.

Circle No. 206 on Subscriber Service Card.

missiles and rockets, September 12, 196

### names in the news-



RAUSCHENBACH



DUMAS





BARRY

KECK

G. J. Rauschenbach: Joins the Ford lotor Co.'s Defense Products Group as anager of the Huntsville, Ala., office, placing Leland C. Pleger, now manager marketing and planning for Tactical /eapon Systems Operations at Ford's eronutronic Division. Rauschenbach was prmerly manager of The Martin Co.'s orporate office in Huntsville.

Roger E. Dumas: Named director of esearch and Development for the Inducve Products Division of Statham Instruents, Inc. He has been with the company nce 1957, most recently as a project enneer responsible for development of gh-accuracy inductive-type linear aclerometers.

Allen J. Lovenstein: Former project ngineer for the Crosley Division of Avco orp., appointed manager of market planing and analysis for the Waltham Labratories of Sylvania Electronic Systems.

**Robert I. Barry, Jr.:** Named assistant rector of construction and installation or Technical Documentation at Page ommunications Engineers, Inc.

Dr. James C. Keck: Elected a deputy rector of Avco-Everett Research Laborary, responsible for directing research rograms in plasma propulsion, atomic hysics, electronics and optics. Dr. Keck as been a senior staff member since 1955.

Milton F. Pravda: Joins The Martin o.'s Nuclear Division as chief of system ssign. Was formerly with the Knolls tomic Power Laboratories, where he was anager of reactor design for the Atomic nergy Commission's natural circulation actor project.

**Robert J. McCardle:** Appointed field anager of the *Titan* launching system inallation of American Machine & Founry Co.'s *Titan* Installation and Activation ivision, Lowry AFB, Colo. Prior to vining the firm he was chief field engineer and mechanical superintendent for the alph M. Parsons Construction Co.

John V. Sigford: Elected director of finneapolis-Honeywell Regulator Co.'s filitary Products Group. David C. Gerrish succeeds Sigford as manager of the firm's Aeronautical Division.

LOVENSTEIN

John R. Bodker: Named chief engineer for Avtron Manufacturing, Inc. Prior to joining the firm as a project manager three years ago, he was manager of the control section in Jack & Heintz engineering department.

Robert Pizzutiello: Promoted to the new post of head of sales for custom microwave components and systems at FXR, Inc.

Roland Louis Guerin, Jr.: Former sales manager for the Clearing and Western Design Divisions of U.S. Industries, appointed sales manager for BMW Manufacturing Co., Inc., responsible for marketing and sales.

Lewis G. Rogers: Named to the newly created position of sales manager for the Industrial & Military Products Division of Bulova Watch Co., Inc.

Dause L. Bibby: Vice president named president of the Remington Rand Division of Sperry Rand Corp., succeeding Kenneth R. Herman, who will devote his full time to the position of executive vice president in the Sperry Rand central office.

A. H. Sonnenschein: Appointed assistant to the president of Polarad Electronics Corp. He will also retain his former position as corporate director of planning.

William G. Carlson: Promoted to director of defense and aeronautical projects at Burns and Roe, Inc. He joined the firm in 1943 and was named assistant director of the division in 1956.

Edwin P. Berlin: Former advertising manager of the General Transistor Co., joins Sperry Semiconductor Division of Sperry Rand Corp., as marketing manager.

Howard A. Baxter: Joins Norma-Hoffmann Bearings Corp. as vice president in charge of engineering. He succeeds Warren D. Anderson, who will continue as engineering consultant to the president. Baxter was formerly director of technical services with American Machine & Foundry Co.'s Greenwich Engineering Division.

**Dr. Kurt Berman:** Manager of liquidpropellant rocket engines for General Electric's Rocket Engine Section, appointed to the Research Advisory Committee on Chemical Energy Systems of the National Aeronautics and Space Administration.

**Duane C. Manning:** Named marketing manager for the Electronics Division of the Elgin National Watch Co.

George P. Sutton: Returns to Rocketdyne as manager of the newly-created development planning organization of the research and engineering department. He left the firm in 1958 to serve for one year as the Hunsaker visiting professor of aeronautical engineering at the Massachusetts Institute of Technology, then as chief scientist for ARPA and division director of the Institute of Defense Analysis in the Department of Defense.

**Dr. David S. Potter:** Former assistant technical director of the University of Washington's Applied Physics Laboratory, joins General Motors Defense Systems Division as head of the sea operations department.

T. Singelis: Former vice president of advertising, named vice president of marketing services of the Clearing Division of U.S. Industries, Inc. He will be responsible for market research, sales analysis, order and customer service and advertising and sales promotion.

A. E. Schwerin: Named head of the newly organized *Skybolt* re-entry vehicle program office by General Electric's Missile and Space Vehicle Dept. Was formerly manager of the department's Flight Test Engineering operations at Cape Canaveral.

James R. Rowe: Appointed Washington engineering representative for Aerojet-General's Spacecraft Division. Was formerly head of the Advanced Systems department.

Jay B. Ford: Elected director of administration for United States Borax & Chemical Corp.

issiles and rockets, September 12, 1960

### ----reviews------

THE THEORY OF NEUTRAL AND IONIZED GASES, edited by C. De Witt and J. F. Detoeuf, John Wiley & Sons, New York, 469 pp., \$17.50.

Here is a scientific volume of lectures delivered by outstanding physical scientists at the University of Grenoble's 1959 Summer School on Physical Theory. This series of summer schools began in 1951 and after each session a collection of the works has been issued, the first one being on Quantum Mechanics.

The present volume comprises Statistical Mechanics of Interacting Particles by E. W. Montroll; Statistical Mechanics of Non-Equilibrium Phenomena, by L. Van Hove; Theorie Microscopique des Gas Ionises, by J.-L. Delcroix; Plasma in a Strong Magnetic Field, M. Kruskal; Plasma Transport Theory, A. Kaufman; Etudes des Ondes Electromagneticques dans les Plasmas a Partirde l'Equation de Boltzmann, J.-F. Denisse; and Les Plasmas en Astrophysique, E. Schatzman.

This book is not intended for amateurs.

STUDY OF ULTRAHIGH TEMPERATURES, A. V. Grosse and C. S. Stokes. Order PB 161460 from Office of Technical Services, U.S. Dept, of Commerce, Washington 25, D.C. 26 pp. \$1.

This is the final report covering a four year study of various chemical and physical phenomena at temperatures up to 5000°K. The present report summarizes work reported in previous technical notes.

DICTIONARY OF AUTOMATIC CONTROL, Robert U. Bibbero, Chief Engineer, Applied Science, Bulova Research and Development Laboratories, Inc. Reinhold Publishing Corp. New York, 280 pp., \$6.

The book covers control theory and basic concepts, computers and data processing, industrial machine and process control, aircraft and missile control and telemetering, and control components and design factors.

It also contains an index of major topics.

AN INVESTIGATION OF INTERMETALLIC COMPOUNDS FOR VERY HIGH TEMPERA-TURE APPLICATIONS, R. M. Paine and others. Order PB 161683 from Office of Technical Services, U.S. Dept. of Commerce, Washington 25, D.C. 247 pp., \$3.50.

#### CLASSIFIED



HI-FIDELITY components, tape recorders, and tapes at wholesale prices. Send for FREE catalogue. Carston 125-RM, East 88, N.Y.C. 28. Intermetallic compounds from 35 binary metallic systems were tested for oxidation resistance in dry air at 2300°F. Only high-melting (above 2550°F) compounds were evaluated.

Test samples included aluminides, beryllides, silicides, germanides, zirconides, and a number of miscellaneous compounds. Of the 35 compounds tested, 19 showed sufficient oxidation resistance to be potentially suitable for structural service in air temperature up to 2300°F. The report includes 31 tables and 603 references, plus discussions of the test samples and test results.

ORGANO-METALLIC AND ORGANO-MET-ALLOIDAL HIGH-TEMPERATURE LUBRI-CANTS AND RELATED MATERIALS—Part 4, H, Gilman and R. D. Gorsich. Order PB 131176 from Office of Technical Services, U.S. Dept, of Commerce, Washington 25, D.C. 63 pp., \$1.75.

The synthesis and preliminary thermal screening for 36 compounds is described. This experiment was conducted to explore the possible application of new organometallic and organo-metalloidal substances as potential high-temperature lubricants and hydraulic fluids.

A table outlining the preliminary screening of 36 compounds for thermal stability is included in the report.

HIGH-TEMPERATURE EVALUATION PRO-CEDURES FOR LUBRICANTS—PART 1: DE-SIGN DEVELOPMENT AND INSTRUMENTA-TION OF A 1000°F OXIDATION CORRO-SION BATH AND 400°F AND 700°F VIS-COSITY BATHS, V. A. Lauer and D. C. Trop. Order PB 161506 from Office of Technical Services, U.S. Dept. of Commerce, Washington 25, D.C. 23 pp., \$.75.

An aluminum block bath for use in oxidation corrosion tests at temperatures up to  $1000^{\circ}$ F is described.

The report also reviews two hightemperature viscosity baths capable of maintaining temperatures of  $400^{\circ}$  and  $700^{\circ}$ F respectively. All three baths are designed to develop lubricants and hydraulic fluids for high-temperature service.

STABILIZATION OF FREE RADICALS AT LOW TEMPERATURES—SUMMARY OF THE NBS PROGRAM, Edited by A. M. Bass and H. P. Broida. Order from Superintendent of Documents, U.S. Government Printing Office, Washington 25, D.C. 110 pp., \$1.50.

This monograph reviews the threeyear program in free radicals research, initiated at the Bureau in 1956 under DOD sponsorship and terminated Oct. 1, 1959. Purpose of the program was the accumulation of data on the properties of the elusive molecular fragments known as free radicals.

Papers include: Qualitative comments on the physical and chemical processes in trapped radical systems; Experimental aspects of the NBS Free Radicals Program; A survey of theoretical work on trapped radicals at NBS; Low-Temperature chemistry; Methods of production of trapped radicals and properties of radical-trapping solids; Identity and concentrations of trapped radicals; and interactions between trapped species and the matrix,

### ----contracts-

#### AIR FORCE

- \$30,500,000—System Development Corp., for continued development and implementation of training programs for the Air Defense Command manual and SAGE system training.
- \$6,000,000-Syivania Electric Products, Inc., Waltham, Mass., for intersite communications systems at two Atlas missile squadron bases; Francis E. Warren AFB and Schilling AFB.
- \$2,181,000—Sperry Gyroscope Co., Great Neck, N.Y., for development, fabrication and installation of the highly-classified AN/GSQ-44 system.
- \$1,200,000—Chance Vought Aircraft's Aeronautics Div., for production of 27 tail assemblies for the P2V-7 Neptune. Contract from Lockheed Aircraft Corp.
- \$800,000—Telecomputing Corp., Los Angeles, for airborne identification coding equipment.
- \$500.000—Aerojet-General Corp., Azusa, Calif.; Thiokol Chemical Corp.'s Nuclear Division, Denville, NJ.; General Motors Corp.'s Allison Division, Indianapolis, Ind., and Linde Co., for joint study work on a nuclear rocket propulsion system.
- \$41,657—Yale University, New Haven, Conn., for continuation of research and reports on radiobiological effects of simulated primary cosmic ray radiation.

#### MISCELLANEOUS

- \$1,900,000—American Electronics, Inc., for electro-mechanical components and subassemblies for missiles and a Radifio installation at a government testing facility.
- \$100,000—Astro-Science Corp., American Avionics, Inc., Div., for solid-state power supplies to be used in an airborne digital control system. (Contract from Temco Aircraft.)

#### ARMY

- \$3,000,000—Friden, Inc., San Leandro, Calif., for classified work.
- \$2,000,000—Bendix Corp., Baltimore, for classified work.
- \$1,800,000—Ryan Electronics Div, of Ryan Aeronautical Co., Los Angeles, for production of Doppler navigation systems.
- \$913,622—Martin K. Eby Construction Co., Inc., Wichita, for construction of missile assembly and technical buildings, Lincoln AFB.
- \$559,500—Western Electric Co., Inc., New York City, for *Nike Zeus* production equipment development program.
- \$349,483—Firestone Tire & Rubber Co., Los Angeles, for missile system field engineers.
- \$151,482—International Builders of Florida, Inc., Coral Gables, for construction of theodolite facilities, Cape Canaveral Missile Test Annex.
- \$54,782—Western Electric Co., Inc., New York City, for Nike replenishment spare parts. (Two contracts.)
- \$47,174—Sperry Utah Aircraft Co., Santa Monica, for missile system field engineering.
- \$23,250—H. S. Leigland and Sons, Seattle, for remodeling five buildings at Malmstrom AFB; for use as office to supervise construction of the *Minuteman* project.

#### **Advertisers' Index**

Advertisers' Index	
Acoustica Assoc., Inc. Agency—Martyn J. Hodes	37
Aerojet-General Corp., SubGeneral Tire & Rubber Co. Agency-D'Arcy Adv. Co.	44
Agency-Darcy Adv. Co. Avco Corp. Agency-Benton & Bowles, Inc.	51
Bell Aerosystems Co., A DivBell	
Aerospace Corp. Agency—The Rumrill Co., Inc.	22
Boeing Airplane Co Agency—Fletcher, Richards, Calkins & Holden, Inc.	3
Douglas Aircraft Co., Inc Agency—J. Walter Thompson Co.	8
Dumont Mfg. Corp., Sub- Dutron Corp.	7
Dutron Corp. Agency—L. C. Cole Co., Inc.	34
Eckel Valve Co Agency-Sudler Adv.	
Grand Central Rocket Co Agency—Jakobsen Adv. Agency, Inc.	39
B. H. Hadley, Inc., Div Central Hadley Corp Agency—Getz & Sandborg, Inc.	2
Lockheed Aircraft Corp., Missile & Space Div	27
Missile Div. of North American	
Aviation, Inc. Agency—Batten, Barton, Durstine & Osborn, Inc.	20
Servomechanisms, Inc Agency—Hixson & Jorgensen, Inc.	6
Varian Assoc., Radiation Div. Agency—Hoefer, Dieterich, & Brown, In	19 c.
Vitro Laboratories, Div Vitro Corp. of America Agency—Sam J. Gallay Adv.	4
Washington Technological Assoc Agency—Dawson, MacLeod & Stivers	52
EMPLOYMENT	
General Electric Co.,	

General Electric Co.,	
Ordnance Dept.	49
Ordnance Dept. Agency—Deutsch & Shea, Inc.	

#### **M/R BUSINESS OFFICES**

- Washington 5, D.C.—1001 Vermont Avenue, NW; STerling 3-5400 Walton E. Brown, Advertising Sales Manager New York 17, N.Y.-20 East 46 Street; YUkon 6-3900 Paul B. Kinney, Eastern Advertising Manager Paul N. Anderson Raymond G. Quirk Los Angeles, California—8929 Wilshire Blvd.; OLeander 5-9161 James W. Claar, Western Advertising Manager Charles R. Martz, Jr. Detroit 2, Michigan-412 Fisher Building; TRinity 5-2555 Kenneth J. Wells Chicage 2, Illinois—139 N. Clark St.; Central 6-5804 R. Lenn Franke Dallas 24, Texas—202 Wynnewood Professional Building John L. Hathaway Miami, Florida—208 Almeria Ave., **Coral Gables** Richard D. Hager London, W.I., England—28 Bruton Street; Grosvenor 8356 Norall and Hart Geneva, Switzerland—10 Rue Grenus; Geneva 321044
- Paris, France—11 Rue Condorcet; TRU 15-39

quality control engineers

# APPROACH TO Q.C.

... from conceptual realization of a product through obsolescence

ΗE

ГНА

It has long been the policy of General Electric's Ordnance Department to insure the operational capabilities of its products through a totally integrated quality control program.

Quality control starts at the proposal stage when a master Q.C. plan is formulated. As advanced design progresses, quality control engineers work closely with design groups in areas that will affect quality and production costs. Coincidentally incoming materials are subjected to rigid quality controls and continuing liaison is maintained with vendors to insure maintenance of specifications. As a product moves into the production phase continuous monitoring of manufacturing processes is performed, not only to certify previous reliabilities through institution of better production procedures. Cost-production evaluation is also carried out to prove feasibility of any given Q.C. plan on an individual product.

Immediate openings for experienced Q.C. Engineers on such programs as Torpedoes...Other Underwater Weapons...Fire Control Directors...Missile Launching and Handling Equipments...Inertial Guidance Equipments... Navigational Equipments...

If you possess a degree in engineering and from 3 to 12 years experience in quality control, we invite you to investigate these openings:

Q.C. ENGINEER – TEST PLANNING Q.C. ENGINEER – COMPONENTS Q.C. ENGINEER – SYSTEMS

Applicants for these positions should have a BSEE, BSME or BS in Physics with emphasis having been placed on electronics. Must be able to work well with other people and analytical ability to reach sound solutions to problems. It is desirable to have some Fire Control and/or Radar experience and also be familiar with digital techniques, printed boards and transistorized circuits.

Please forward your inquiries including salary requirements in complete confidence to;

Mr. R. G. O'Brien Div.. 73-WK ORDNANCE DEPARTMENT of the Defense Electronics Division



# The U.N. and Space Regulations

**T** HE UNITED NATIONS, now undergoing its greatest test in the Congo, will inevitably face another, even greater one in the visibly approaching future—the establishment of space law and the regulation of certain space activities.

And, if the U.N. appears to be gaining stature and confidence in its world policing work—the U.N. will need every bit of that stature and confidence, and more, to form and enforce space regulations.

At the recent congress of the International Astronautical Federation in Stockholm, one panel made an attempt to come to grips with the problem of space law. The Russians promptly boycotted the meeting. There was no real agreement among those who did attend—apart from a consensus that it was too soon and too difficult to find a solution.

It may be difficult just now to find the solution. But it isn't hard to see the problem.

That can very easily be with us the moment the Air Force puts a *Samos* in orbit and the reconnaissance satellite makes its first pass over the USSR.

As of now, in light of the U.S. way of conducting space operations, there can be no secrecy when *Samos* is launched. Presumably we will all know the time of launch, the dimensions of the orbit and the ingredients of the payload.

Will *Samos* have a camera? Will it relay back pictures? That's what it is designed to have and to do.

Will our government then release the pictures? Pictures of Russia? With keys, perhaps to airfields, missile sites and submarine pens?

Or will everything be classified under a security veil? It will be a delicate situation. The Russians will know *Samos* is overhead. They will know what it is for.

Since they will know this, which takes *Samos* out of the clandestine area, and since they obvi-

ously know the location of their own military installations—then to what purpose security?

There are absolutely no international laws at the moment governing the use of space. There isn't even a good definition of space. The Russians seem to operate on the principle that anything they can hit is in their territory. That's pretty much the way it worked with the U-2.

Will they then remain passive about the *Samos* until they achieve the ability to knock it down?

This is now just an interesting subject for speculation, but when it actually happens it is likely to create a hairline balance between peace and war.

**A** GAIN, IT SEEMS apparent that international space laws must be established and that they must include certain enforceable regulations.

For there must come a time when nations will not be permitted to toss into orbit anything and any number of things they may wish. Nations will probably have to list their intentions for a year ahead and to abide by a program laid down for the world. Certain projects, inimical to the wellbeing of the majority of the world, may be outlawed.

This development may not come until long after the time when a reconnaissance satellite has any great significance. But there will be other eventualities—hydrogen bombs in orbit, perhaps.

Logical step-by-step progression would mean the promulgation of space law and agreement on enforcement. It would also mean an absolute requirement for inspection—and certain members won't like that any better then than they do now.

Since this is a world problem, it seems obvious that it must be handled by the United Nations, and faced in that forum very soon.

**Clarke Newlon** 

# AVCO-EVERETT RESEARCH ABORATORY S EXPANDING

### b meet the needs of three major projects

- 1. MHD POWER GENERATOR—In cooperation with 10 leading utilities, AERL is working toward a prototype electrical power generating station using the revolutionary Magnetohydrodynamic technique.
- 2. RECOVERABLE SATELLITES—Under contract with the U.S. Air Force, AERL is developing and flight-testing recoverable satellites based on the unique Avco Drag Brake principle.
- 3. ICBM DEFENSE—AERL's superior background in laboratory and inflight studies of re-entry phenomena is being applied to the vital problem of the design of practical systems for defense against ICBM's, under several contracts with the Department of Defense.

CONTINUING RESEARCH PROGRAM—These epanding projects are results of AERL's basic research effort. To provide general support for eisting projects, and to supply new fundamental cowledge for our further growth, we are seeking mentists and research-oriented engineers. In particular, we are looking for: Aerodynamicists with some background in high-temperature gas phenomena, Physicists and Physical Chemists interested in plasma and associated high-temperature gas phenomena.

4760 EVERETT RESEARCH LABORATORY

### TO SPEED THESE PROJECTS, WE ARE SEEKING:

Aerodynamicists — Theoretical & Experimental Senior Rocket Combustion Engineers Mechanical Engineers Engineering Physicists Systems Engineers Flight Test Specialists Electronic & Electrical Engineers Communications & Telemetry Specialists Physicists—Theoretical & Experimental Aeronautical Engineers Missile and Satellite Designers Physical Chemists Flight Control Specialists

#### FOR FURTHER INFORMATION

write to: Mr. R. E. McDonald, Avco-Everett Research Laboratory, Everett, Massachusetts. that God's earth and man's genius shall surely part . .



Assembly test stand for transporting and restraining missiles during depot checkout procedure.

Simulating deck of rolling ship to test stability and brake system of missile transfer equipment.





Hydraulic Mating Unit, part of plete automatic strikedroin mating system for TAI 05.

Electronic trouble detection safety control unit designed manufactured by WTA.



# . look to specialists in ground support equipment

handling • containing • launching • training test and check-out • safety and automatic controls

One touch of engineering genius, with two feet firmly on the ground, can mean a great future for you at WTA!

Write for brochure

Portions of this wind tunnel installation were designed and fabricated by WTA.

### WASHINGTON TECHNOLOGICAL ASSOCIATES, INC.

979 Rollins Avenue HA 7-7550 Rockville, Maryland The "All America" City

Circle No. 8 on Subscriber Service Card.

research • development design • prototypes testing • production